




Centohm Coated Axial Terminal Wirewound



Ohmite's Axiohm resistors are Centohm coated for maximum reliability. These all-welded units are characterized by their low temperature coefficients and resistance to thermal shock, making them ideal for a wide range of electrical and electronic applications.

FEATURES

- Welded construction
- Inorganic and non-hygroscopic, Centohm coating seals and protects the resistance wire.
- Exceeds MIL-R-26 moisture requirements
- Centohm Resistors are designed to meet and exceed performance characteristics of vitreous enamel resistors.
- Centohm is more cost effective than vitreous enamel.
- ±5% resistance tolerance

OPTIONS

Noninductive: This specially designed version is wound using the Ayrton-Perry method.

Resistance Tolerances: Options include 5%, 1%, 0.5%, 0.25%, and 0.1% resistors.

Terminal Sizes: Alternate terminal diameters available.

Tape and Reel: Resistors taped for automatic insertion. Contact Ohmite for size, quantity and ordering information

SERIES SPECIFICATIONS

Watt Rating Form	Resistance Range (Ω) Min. Max.	Standard Resistance Tolerance	Dielectric Withstanding Voltage	Maximum Voltage Rating
1C	0.1 4K	±5%	500	100
2C	0.1 10K	±5%	500	300
3C	0.1 20K	±5%	500	450
4C	0.1 30K	±5%	500	600
5C	0.1 40K	±5%	500	800
7C	0.1 50K	±5%	500	875
10C	0.1 90K	±5%	500	1600

CHARACTERISTICS

Coating	Flameproof proprietary Centohm	
Core	Ceramic	
Element	Copper-nickel alloy or nickel-chrome alloy depending on resistance value	
End Cap	ap Stainless steel	
Terminals	Tinned Copper weld. RoHS solder composition is 96% Sn, 3.5% Ag, 0.5% Cu	
Derating	Linearly from 100% @ +25°C to 0% @ +350°C.	
Tolerance	±5% (Std) down to 0.1% available.	
Power rating	Based on 25°C free air rating (other wattages available).	
Overload	Under 5 watts: 5 times rated wattage for 5 seconds. 5 watts and over: 10 times rated wattage for 5 seconds.	
Temperature coefficient	± 30 ppm /°C above 10Ω ± 100 ppm/°C 1 to 10Ω ± 200 ppm/°C below 1Ω	

(continued)

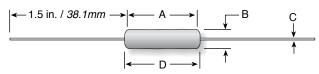




Centohm Coated Axial Terminal Wirewound

DIMENSIONS

(in./mm)



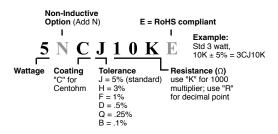
Watt Rating Form	A ±.063"/±1.60mm	B ±.031"/0.79mm	C Wire Gauge (dia.)	D max. clean term. to clean term. in./mm
1C	0.313±.031 / 7.95±.79	0.094 / 2.39	#24 (.020")	0.406 / 10.31
2C	0.375 / 9.53	0.219 / 5.56	#20 (.032")	0.469 / 11.91
3C	0.5 / 12.7	0.219 / 5.56	#20 (.032")	0.594 / 15.09
4C	0.688 / 17.48	0.219 / 5.56	#20 (.032")	0.813 / 20.65
5C	0.938 / 23.83	0.219 / 5.56	#20 (.032")	1.063 / 27.00
7C	1 / 25.4	0.313 / 7.95	#20 (.032")	1.125 / 28.58
10C	1.563 / 39.7	0.313 / 7.95	#20 (.032")	1.688 / 42.67

PERFORMANCE DATA

Test	Maximum
Temperature Coefficient	± 30 ppm/°C above 10Ω ± 100 ppm/°C 1 to 10Ω ± 200 ppm/°C below 1Ω
Thermal Shock	\pm (2% + .05 Ω) Δ R
Short Time Overload	\pm (2% + .05 Ω) Δ R
Dielectric	\pm (0.1% + .05 Ω) Δ R
Low Temperature Storage	\pm (2% + .05 Ω) Δ R
High Temperature Exposure	\pm (2% + .05 Ω) Δ R
Moisture Resistance	\pm (2% + .05 Ω) Δ R
Shock	\pm (2% + .05 Ω) Δ R
Vibration	\pm (2% + .05 Ω) Δ R
Load Life	$\pm (3\% + .05\Omega)\Delta R$
Terminal Strength	± (1% + .05Ω)ΔR

 ΔR values are maximums based on MIL-R-26 testing requirements at 350°C.

ORDERING INFORMATION



X-ON Electronics

Largest Supplier of Electrical and Electronic Components

Click to view similar products for Ohmite manufacturer:

Other Similar products are found below:

OG1825 5910E 6017E 608-8E 6112-EP-252E 62645-10/10/10 630HR025 CU1511 D1000K5R0 D100K600 D225K2K2E D25K300

D25K750 EVFL170EN4R7JE EVFT119EM47RJE EVFT170EN100JE F20J25KE F20J3K0E F30J50R F40J200 F55J100 F55J20K 76303

805F10K 805F250 805F2K5 805F75R 80FR499 810F20KE 83FR121 850F250 MOX-5-122002JE MOX-750232506FE MOX-H-021004J

MOX-H-042505JE MOX-J-045006F MOX-J-046004J PFE5K4R50 PFR5K25R0 90J10KE-B 90J12K 90J47K 90J56R 90J5R6E 91J2K2

91J91RE 92J1K0 93J33R 93J470 95J15K