D6F-A1

MEMS Flow Sensor

A Compact, High-accuracy Sensor That Measures Low Flow Rates.

- High accuracy of ±3% FS.
- Flow rates can be measured without being affected by temperature or pressure.





RoHS Compliant



Refer to the Common Precautions for the D6F Series on page 40.

Ordering Information

MEMS Flow Sensor

Applicable fluid	Flow rate range	Model
Air	0 to 1 L/min	D6F-01A1-110
All	0 to 2 L/min	D6F-02A1-110

Accessory (included)

Туре	Model
Cable	D6F-CABLE1

Connections

D6F-01A1-110 D6F-02A1-110

Pin No. 1: Vo

2: Vout

3: GND

Connector 53398-03** (Made by Molex Japan)

Use the following connectors for connections to the D6F: Housing 51021-0300 (Made by Molex Japan) Terminals 50079 (Made by Molex Japan)

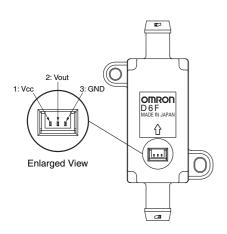
Wires AWG28 to AWG26

Tubes Install tubes made of materials such as rubber or urethane so

that they will not come out.

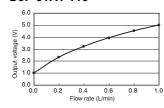
For urethane tubes, tubes with an outer diameter of 12 mm and

an inner diameter of 8 mm are recommended.

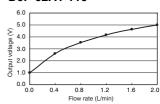


Output Voltage Characteristics

D6F-01A1-110



D6F-02A1-110



D6F-01A1-110

Flow rate L/min (normal)	0	0.2	0.4	0.6	0.8	1.0
Output voltage	1.00	2.31	3.21	3.93	4.51	5.00
V	±0.12	±0.12	±0.12	±0.12	±0.12	±0.12

D6F-02A1-110

Flow rate L/min (normal)	0	0.4	0.8	1.2	1.6	2.0
Output voltage	1.00	2.59	3.53	4.18	4.65	5.00
V	±0.12	±0.12	±0.12	±0.12	±0.12	±0.12

Measurement conditions: Power supply voltage of 12 \pm 0.1 VDC, ambient temperature of 25 \pm 5°C, and ambient humidity of 35% to 75%.

D6F-A1 MEMS Flow Sensor

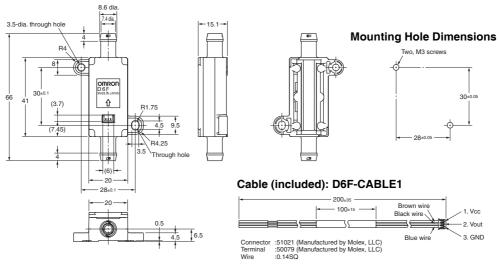
Characteristics/Performance

Model	D6F-01A1-110	D6F-02A1-110	
Flow Range (See note 1.)	0 to 1 L/min 0 to 2 L/min.		
Calibration Gas (See note 2.)	Air		
Flow Port Type	Bamboo joint Maximum outside diameter: 8.6 mm, Minimum outside diameter: 7.4 mm		
Electrical Connection	Three-pin connector		
Power Supply	10.8 to 26.4 VDC		
Current Consumption	15 mA max with no load, with a Vcc of 12 to 24 VDC, and at 25°C		
Output Voltage	1 to 5 VDC (non-linear output, load resistance of 10 kΩ)		
Accuracy	±3% FS (25°C characteristic)		
Repeatability (See note 3.)	±0.3% FS		
Output Voltage (Max.)	5.7 VDC (Load resistance: 10 kΩ)		
Output Voltage (Min.)	0 VDC (Load resistance: 10 kΩ)		
Rated Power Supply Voltage	26.4 VDC		
Rated Output Voltage	6 VDC		
Case	PPS		
Degree of Protection	IEC IP40 (Excluding tubing sections.)		
Withstand Pressure	200 kPa		
Pressure Drop (See note 3.)	0.42 kPa	1.06 kPa	
Operating Temperature (See note 4.)	-10 to 60°C		
Operating Humidity (See note 4.)	35% to 85%		
Storage Temperature (See note 4.)	-40 to 80°C		
Storage Humidity (See note 4.)	35% to 85%		
Temperature Characteristics	±3% FS for 25°C characteristic at an ambient temperature of –10 to 60°C		
Insulation Resistance	Between Sensor outer cover and lead terminals: 20 MΩ min. (at 500 VDC)		
Dielectric Strength	Between Sensor outer cover and lead terminals: 500 VAC, 50/60 Hz min. for 1 min (leakage current: 1 mA max.)		
Weight	12.8 g		

- Note: 1. Volumetric flow rate at 0°C, 101.3 kPa.
- Note: 2. Dry gas. (must not contain large particles, e.g., dust, oil, or mist.)
- Note: 3. Reference (typical)
- Note: 4. With no condensation or icing.

Dimensions (Unit: mm)

D6F-01A1-110 D6F-02A1-110



X-ON Electronics

Largest Supplier of Electrical and Electronic Components

Click to view similar products for Flow Sensors category:

Click to view products by Omron manufacturer:

Other Similar products are found below:

NEVO600 INPUT CABLE SET SINGLE OUTPUT CABLE SET FS1010 AWM43300VH AWM730P1 HAFBLF0400C5AX3 D6F-50A61000 FS1010-C01 HAFBLF0100C4AX5 HAFBLF0050C4AX3 D6F-05N7-000 SFM4100 Air 2066.3101 AWM5104VN-IT FPP800KIT1

ATS-FM-22 ATS-FM-34 ATS-FM-44 ATS-FM-M VSR-3 81501025 81525101 81529901 SSV66A141S1GP FSU12A FSU12LF FSU34A

FSU34LF FSU50A FSU50LF FSU75A FSU75LF AWM1200V AWM2100V AWM2100VH AWM2150V AWM2200V AWM2300V

AWM3100V AWM3150V AWM3200V AWM3300V AWM3303V AWM42150VH AWM42300V AWM43300V AWM5101VA

AWM5101VN AWM5102VN AWM5103VN