# Solid-state Timer

#### Economical, Compact, Plug-in Timer

- Time limit, ON-delay, operation with automatic resetting.
- DIN size (36 x 36 mm), fits standard 8-pin sockets.
- Wide choice of supply voltages: 24, 100 to 120, 200 to 240 VAC, 12, 24 VDC.
- Dual LED indication for power and output status.
- Large transparent setting knob.
- Setting error rating almost matches that of a 48 x 48 timer.
- Conforms to UL and CSA, and meets CE marking requirements.



**FN ()** ((

# **Ordering Information**

Stock Note: Shaded models are normally stocked.

| Operation/resetting<br>system           | Time-limit contact | Mounting method                  | Rated time   | Model   |
|---|--------------------|----------------------------------|--|---------|
| Time-limit operation/<br>self-resetting | SPDT               | mounting, and DIN track mounting | 1 s, 3 s, 5 s, 10 s, 30 s, 60 s,<br>3 min, 5 min, 10 min, 30<br>min, 60 min, 3 hrs | H3JA-8A |
|   | DPDT               |                                  | 1 s, 3 s, 5 s, 10 s, 30 s, 60 s,<br>3 min, 5 min, 10 min, 30<br>min, 60 min, 3 hrs | H3JA-8C |

Note: Specify the model number, supply voltage, and rated time when ordering.

Ex. H3JA-8A 100 to 120 VAC 1 s Rated time Supply voltage

# ■ Accessories (Order Separately)

Stock Note: Shaded models are normally stocked.

| Name/specifications Flush mounting adapter |                         | Model<br>Y92F-31                  |  |
|--|-------------------------|-----------------------------------|--|
|  |                         |                                   |  |
|  | 1 m (ℓ) x 7.3 mm (t)    | PFP-100N                          |  |
|  | 1 m (ℓ) x 16 mm (t)     | PFP-100N2                         |  |
| End plate                                  |                         | PFP-M                             |  |
| Spacer                                     |                         | PFP-S                             |  |
| Track mounting/<br>Front connecting socket | 8-pin                   | PF085A                            |  |
| Back connecting socket                     | 8-pin                   | P3G-08                            |  |
|  | 8-pin, finger safe type | P3G-08 with Y92A-48G (see note 1) |  |
| Hold-down clip (see note 2)                | For PF085A Socket       | Y92H-6                            |  |

Note: 1. Y92A-48G is a finger safe terminal cover which is attached to the P3G-08 Socket.

2. Hold-down Clips are sold in sets of two.

# **Specifications**

# ■ Time Ranges

| Rated time | Time range | Rated time | Time range   |
|------------|------------|------------|--------------|
| 1 s        | 0.1 to 1 s | 3 min      | 0.3 to 3 min |
| 3 s        | 0.3 to 3 s | 5 min      | 0.5 to 5 min |
| 5 s        | 0.5 to 5 s | 10 min     | 1 to 10 min  |
| 10 s       | 1 to 10 s  | 30 min     | 3 to 30 min  |
| 30 s       | 3 to 30 s  | 60 min     | 6 to 60 min  |
| 60 s       | 6 to 60 s  | 3 hrs      | 0.3 to 3 hrs |

# ■ Ratings

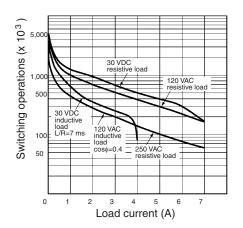
| Rated supply voltage    | 24, 100 to 120 or 200 to 240 VAC (50/60 Hz);<br>24 VDC; 12 VDC (only available on H3JA-8A model)   |  |
|-------------------------|--|--|
| Operating voltage range | 85% to 110% of rated supply voltage  |  |
| Power consumption       | H3JA-8A         100 to 120 VAC: Approx. 3 VA (1.3 W) at 120 VAC         200 to 240 VAC: Approx. 5 VA (1.5 W) at 240 VAC         24 VAC: Approx. 1.2 VA (0.9 W) at 24 VAC         24 VDC: Approx. 0.8 W at 24 VDC         H3JA-8C         100 to 120 VAC: Approx. 3 VA (1.1 W) at 120 VAC         200 to 240 VAC: Approx. 3 VA (1.1 W) at 120 VAC         200 to 240 VAC: Approx. 5 VA (1.3 W) at 240 VAC         24 VAC: Approx. 1.3 VA (1 W) at 24 VAC         24 VAC: Approx. 1.3 VA (1 W) at 24 VAC         24 VAC: Approx. 0.9 W at 24 VDC |  |
| Control outputs         | H3JA-8A: 7 A at 250 VAC, resistive load<br>H3JA-8C: 5 A at 250 VAC, resistive load   |  |

# ■ Characteristics

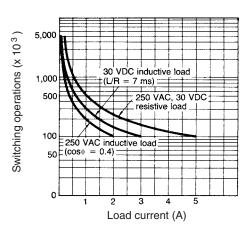
| Accuracy of operating time | ±2% max.   |  |
|----------------------------|--|--|
| Setting error              | ±7% max.   |  |
| Influence of voltage       | ±2% max.   |  |
| Influence of temperature   | ±5% max.   |  |
| Insulation resistance      | 100 MΩ min. (at 500 VDC)   |  |
| Dielectric strength        | 2,000 VAC, 50/60 Hz for 1 min (between current-carrying and non-current-carrying parts, and between contact-carrying and control circuit, and between contacts of different poles) 1,000 VAC, 50/60 Hz for 1 min (between non-continuous contacts)   |  |
| Impulse withstand voltage  | 3 kV (between power terminals)<br>4.5 kV (between current-carrying terminal and exposed non-current-carrying metal parts)  |  |
| Noise immunity             | $\pm$ 1.5 kV (between power terminals) and $\pm$ 1.5 kV (between output terminals), square-wave noise by noise simulator (pulse width: 100 ns/1 $\mu$ s, 1-ns rise)  |  |
| Static immunity            | Destruction: 8 kV<br>Malfunction: 6 kV   |  |
| Vibration resistance       | Destruction: 10 to 55 Hz with 0.75-mm double amplitude in 3 directions for 1 hour each.<br>Malfunction: 10 to 55 Hz with 0.5-mm double amplitude in 3 directions for 10 minutes each.  |  |
| Shock resistance           | Destruction: 1,000 m/s <sup>2</sup><br>Malfunction: 100 m/s <sup>2</sup>   |  |
| Ambient temperature        | Operating: -10°C to 55°C<br>Storage: -25°C to 65°C   |  |
| Ambient humidity           | Operating: 35% to 85%  |  |
| Life expectancy            | H3JA-8A<br>Mechanical: 10,000,000 operations min.<br>Electrical: 60,000 operations min. (7 A resistive load at 250 VAC, 360 operations/h)<br>H3JA-8C<br>Mechanical: 10,000,000 operations min.<br>Electrical: 100,000 operations min. (5 A resistive load at 250 VAC, 360 operations/h)  |  |
| EMC                        | (EMI)<br>Emission Enclosure: EN55011 Group 1 class A<br>Emission AC Mains: EN55011 Group 1 class A<br>(EMS)<br>Immunity ESD: EN61000-4-2: 6 kV contact discharge (level 3)<br>8 kV air discharge (level 3)<br>Immunity RF-interference from AM Radio Waves:<br>EN61000-4-3: 10 V/m (80 MHz to 1 GHz) (level 3)<br>Immunity Burst: EN61000-4-4: 2 kV power port and output port (level 3)<br>1 kV control port with capacitive clamp (level 3)<br>Immunity Surge: EN61000-4-5: 2 kV common mode (level 3)<br>1 kV differential mode (level 3) |  |
| Approved standard          | UL508, CSA C22.2 No. 14, conforms to EN61812-1   |  |
| Case color                 | Light gray (Munsell 5Y7/1)   |  |
| Degree of protection       | IP40 (panel surface)   |  |
| Weight                     | H3JA-8A: Approx. 50 g<br>H3JA-8C: Approx. 60 g   |  |

# **Engineering Data**

### H3JA-8A



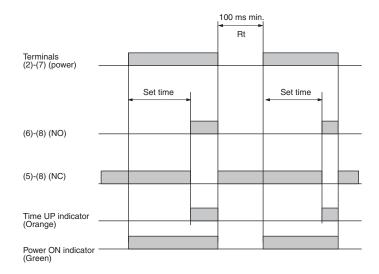
■ H3JA-8C



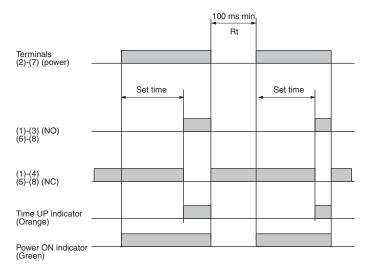
# Operation

# ■ Timing Chart

#### <u>H3JA-8A</u>

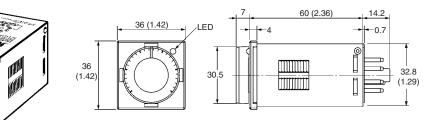


#### H3JA-8C



# Dimensions

Unit: mm (inch)



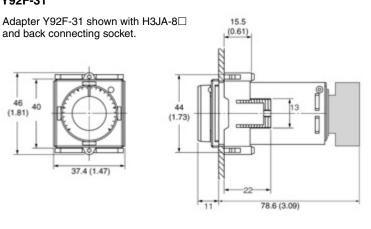
# ■ Accessories (Order Separately

### Flush Mounting Adapter

#### Y92F-31

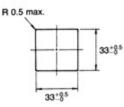
46 40

(1.81)



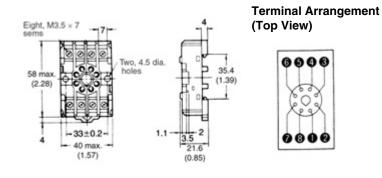
Panel Cutout

Recommended panel thickness: 1 to 5 mm



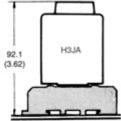
### Track Mounting/Front Connecting Socket

#### PF085A



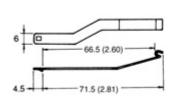
#### **Mounting Holes** Two, M4 or 4.5 dia. holes 33±0.2-НЗЈА 92.1 (3.62)Note: PF085A can be used as a front connecting socket.

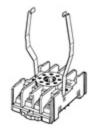
#### Mounting Height of Timer with Socket



### Hold-down Clips (Set of Two Clips)

#### Y92H-6 for PF085A



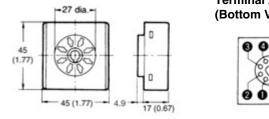


6

# OMRON

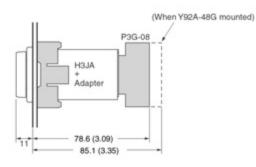
### **Back Connecting Socket**

#### P3G-08



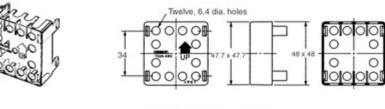
Terminal Arrangement (Bottom View)

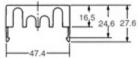




### Finger Safe Terminal Cover Conforming to VDe0106/P100

Y92A-48G (Attachments for P3G-08 Socket)



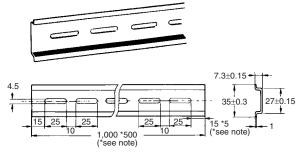


25 15

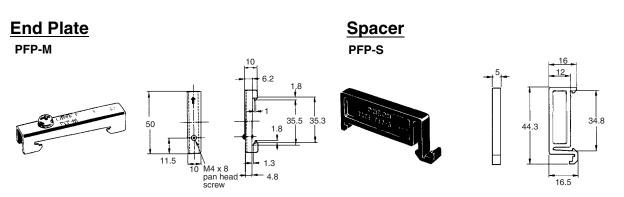
10

### Mounting Track

PFP-100N, PFP-50N



**Note:** The values shown with an asterisk are for the PFP-50N.



4.5

15 25

PFP-100N, PFP-50N

E

25

⋺

1,000

16

29.2

-15

27

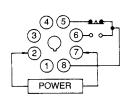
24

35±0.3

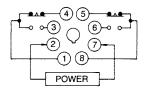
# Installation

# ■ Terminal Arrangement

### <u>H3JA-8A</u>







# Certain Terms and Conditions of Sale

- 1. Offer; Acceptance. These terms and conditions (these "Terms") are deemed part of all catalogs, manuals or other documents, whether electronic or in writ-ing, relating to the sale of goods or services (collectively, the "<u>Goods</u>") by Omron Electronics LLC and its subsidiary companies ("<u>Seller</u>"). Seller hereby objects to any terms or conditions proposed in Buyer's purchase order or other documents which are inconsistent with, or in addition to, these Terms. Please contact your Omron representative to confirm any additional terms for sales from your Omron company
- All prices stated are current, subject to change without notice by Prices.
- <u>Discounts</u>. All pices stated are current, subject to change window house by Seller. Buyer agrees to pay the price in effect at time of shipment. <u>Discounts</u>. Cash discounts, if any, will apply only on the net amount of invoices sent to Buyer after deducting transportation charges, taxes and duties, and will be allowed only if (i) the invoice is paid according to Seller's payment terms and (ii) Buyer has no past due amounts owing to Seller. 3
- <u>Orders</u>. Seller will all devent as no past due andounts owing to Seller. <u>Groters</u>. Seller will accept no order less than \$200 net billing. <u>Governmental Approvals</u>. Buyer shall be responsible for, and shall bear all costs involved in, obtaining any government approvals required for the impor-tation or sale of the Goods. <u>Taxes</u>. All taxes, duties and other governmental charges (other than general taxes).
- 6 Takes. All takes, duties and other governmental charges (other trian general real property and income takes), including any interest or penalties thereon, imposed directly or indirectly on Seller or required to be collected directly or indirectly by Seller for the manufacture, production, sale, delivery, importation, consumption or use of the Goods sold hereunder (including customs duties and sales, excise, use, turnover and license taxes) shall be charged to and
- and sales, excise, use, turnover and license taxes) shall be charged to and remitted by Buyer to Seller. <u>Financial.</u> If the financial position of Buyer at any time becomes unsatisfactory to Seller, Seller reserves the right to stop shipments or require satisfactory security or payment in advance. If Buyer fails to make payment or otherwise comply with these Terms or any related agreement, Seller may (without liability and in addition to other remedies) cancel any unshipped portion of Goods sold hereunder and stop any Goods in transit until Buyer pays all amounts, including amounts payable hereunder, whether or not then due, which are owing to its by Buyer. 7 by Buyer. Buyer shall in any event remain liable for all unpaid accounts.
- unless Buyer indemnifies Seller fully against all costs or expenses arising in connection therewith.
- Force Majeure. Seller shall not be liable for any delay or failure in delivery resulting from causes beyond its control, including earthquakes, fires, floods, 9. strikes or other labor disputes, shortage of labor or materials, accidents to machinery, acts of sabotage, riots, delay in or lack of transportation or the
- requirements of any government authority. <u>Shipping: Delivery.</u> Unless otherwise expressly agreed in writing by Seller: a. Shipments shall be by a carrier selected by Seller; 10.
  - b. Such carrier shall act as the agent of Buyer and delivery to such carrier shall constitute delivery to Buyer;
- shall constitute delivery to Buyer;
  c. All sales and shipments of Goods shall be FOB shipping point (unless otherwise stated in writing by Seller), at which point title to and all risk of loss of the Goods shall pass from Seller to Buyer, provided that Seller shall retain a security interest in the Goods until the full purchase price is paid by Buyer;
  d. Delivery and shipping dates are estimates only.
  e. Seller will package Goods as it deems proper for protection against normal handling and extra charges apply to special conditions.
  <u>Claims</u>. Any claim by Buyer against Seller for shortage or damage to the Goods occurring before delivery to the carrier must be presented in writing to Seller within 30 days of receipt of shipment and include the original transportation bill signed by the carrier noting that the carrier received the Goods from Seller in the condition claimed. Seller in the condition claimed.

- Warranties. (a) Exclusive Warranty. Seller's exclusive warranty is that the <u>Warranties</u>. (a) <u>Exclusive Warranty</u>. Seller's exclusive warranty is that the Goods will be free from defects in materials and workmanship for a period of twelve months from the date of sale by Seller (or such other period expressed in writing by Seller). Seller disclaims all other warranties, express or implied. (b) <u>Limitations</u>. SELLER MAKES NO WARRANTY OR REPRESENTATION, EXPRESS OR IMPLIED, ABOUT NON-INFRINGEMENT, MERCHANTABIL-ITY OR FITNESS FOR A PARTICULAR PURPOSE OF THE GOODS. BUYER ACKNOWLEDGES THAT IT ALONE HAS DETERMINED THAT THE GOODS WILL SUITABLY MEET THE REQUIREMENTS OF THEIR INTENDED USE. Seller further disclaims all warranties and responsibility of any type for claims or expenses based on infringement by the Goods or other-wise of any intellectual property right. (c) Buyer Bernedy. Seller's sole obligaany type for claims or expenses based on infringement by the Goods or other-wise of any intellectual property right. (c) <u>Buyer Remedy</u>. Seller's sole obliga-tion hereunder shall be to replace (in the form originally shipped with Buyer responsible for labor charges for removal or replacement thereof) the non-complying Good or, at Seller's election, to repay or credit Buyer an amount equal to the purchase price of the Good; provided that in no event shall Seller be responsible for warranty, repair, indemnity or any other claims or expenses regarding the Goods unless Seller's analysis confirms that the Goods were properly handled, stored, installed and maintained and not subject to contami-nation abuse misuse or inappropriate modification. Beturn of any goods by broberly handled, stored, instance and maintained and hot subject to containin-nation, abuse, misuse or inappropriate modification. Return of any goods by Buyer must be approved in writing by Seller before shipment. Seller shall not be liable for the suitability or unsuitability or the results from the use of Goods in combination with any electrical or electronic components, circuits, system assemblies or any other materials or substances or environments. Any
- assemblies or any other materials or substances or environments. Any advice, recommendations or information given orally or in writing, are not to be construed as an amendment or addition to the above warranty. <u>Damage Limits; Etc.</u> SELLER SHALL NOT BE LIABLE FOR SPECIAL, INDI-RECT OR CONSEQUENTIAL DAMAGES, LOSS OF PROFITS OR PRODUC-TION OR COMMERCIAL LOSS IN ANY WAY CONNECTED WITH THE GOODS, WHETHER SUCH CLAIM IS BASED IN CONTRACT, WARRANTY, NEGLIGENCE OR STRICT LIABILITY. Further, in no event shall liability of Seller exceed the individual price of the Good on which liability is asserted. Indemnities. Buyer shall indemnify and hold harmless Seller, its affiliates and its employees from and against all liabilities, losses, claims, costs and expenses (including attorney's fees and expenses) related to any claim, inves-tigation. Itigation or proceeding (whether or not Seller is a party) which arises
- tigation, itigation or proceeding (whether or not Seller is a party) which arises or is alleged to arise from Buyer's acts or omissions under these Terms or in any way with respect to the Goods. Without limiting the foregoing, Buyer (at its own expense) shall indemnify and hold harmless Seller and defend or settle any action brought against Seller to the extent that it is based on a claim that any Good made to Buyer specifications infringed intellectual property rights of
- any become party. <u>Property: Confidentiality.</u> The intellectual property embodied in the Goods is the exclusive property of Seller and its affiliates and Buyer shall not attempt to duplicate it in any way without the written permission of Seller. Notwithstand-15. ing any charges to Buyer for engineering or tooling, all engineering and tooling shall remain the exclusive property of Seller. All information and materials supplied by Seller to Buyer relating to the Goods are confidential and propri-
- supplied by Seller to Buyer relating to the Goods are confidential and propri-etary, and Buyer shall limit distribution thereof to its trusted employees and strictly prevent disclosure to any third party.
  <u>Miscellaneous</u>. (a) <u>Waiver</u>. No failure or delay by Seller in exercising any right and no course of dealing between Buyer and Seller shall operate as a waiver of rights by Seller. (b) <u>Assignment</u>. Buyer may not assign its rights hereunder without Seller's written consent. (c) <u>Amendment</u>. These Terms constitute the entire agreement between Buyer and Seller relating to the Goods, and no pro-vision may be changed or waived unless in writing signed by the parties.
  (d) <u>Severability</u>. If any provision hereof is rendered ineffective or invalid, such provision shall not invalidate any other provision. (e) <u>Setoff</u>. Buyer shall have on cindit to set off any amounts against the amount owing in respect of this. 16 no right to set off any amounts against the amount owing in respect of this invoice. (f) As used herein, "including" means "including without limitation".

# Certain Precautions on Specifications and Use

- <u>Suitability of Use</u>. Seller shall not be responsible for conformity with any stan-dards, codes or regulations which apply to the combination of the Good in the Buyer's application or use of the Good. At Buyer's request, Seller will provide applicable third party certification documents identifying ratings and limitations of use which apply to the Good. This information by itself is not sufficient for a complete determination of the suitability of the Good in combination with the end product, machine, system, or other application or use. The following are some examples of applications for which particular attention must be given. This is not intended to be an exhaustive list of all possible uses of this Good; nor is it intended to imply that the uses listed may be suitable for this Good: 1. nor is it intended to imply that the uses listed may be suitable for this Good
  - (i) Outdoor use, uses involving potential chemical contamination or electrical interference, or conditions or uses not described in this document.
  - Energy control systems, combustion systems, railroad systems, aviation systems, medical equipment, amusement machines, vehicles, safety equipment, and installations subject to separate industry or government (ii) regulations.
  - (iii) Systems, machines and equipment that could present a risk to life or property. Please know and observe all prohibitions of use applicable to this Good.

NEVER USE THE PRODUCT FOR AN APPLICATION INVOLVING SERIOUS RISK TO LIFE OR PROPERTY WITHOUT ENSURING THAT THE SYSTEM AS A WHOLE HAS BEEN DESIGNED TO ADDRESS THE RISKS, AND THAT THE SELLER'S PRODUCT IS PROPERLY RATED AND INSTALLED FOR THE INTENDED USE WITHIN THE OVERALL EQUIPMENT OR SYSTEM.

- Programmable Products. Seller shall not be responsible for the user's pro-gramming of a programmable Good, or any consequence thereof. Performance Data. Performance data given in this catalog is provided as a guide for the user in determining suitability and does not constitute a warranty. It may represent the result of Seller's test conditions, and the user must corre-late it to actual application requirements. Actual performance is subject to the Seller's Warranty and Limitations of Liability. З.
- Change in Specifications. Product specifications and accessories may be changed at any time based on improvements and other reasons. It is our prac-4 or when significant construction changes are made. However, some specifica-tions of the Good may be changed without any notice. When in doubt, special part numbers may be assigned to fix or establish key specifications for your application. Please consult with your Seller's representative at any time to con-firm actual specifications of purchased Good. <u>Errors and Omissions</u>. The information in this catalog has been carefully checked and is believed to be accurate; however, no responsibility is assumed
- 5. for clerical, typographical or proofreading errors, or omissions.

Complete "Terms and Conditions of Sale" for product purchase and use are on Omron's website at www.omron.com/oei – under the "About Us" tab, in the Legal Matters section.

ALL DIMENSIONS SHOWN ARE IN MILLIMETERS. To convert millimeters into inches, multiply by 0.03937. To convert grams into ounces, multiply by 0.03527.

# OMRON ELECTRONICS LLC

One Commerce Drive Schaumburg, IL 60173

847-843-7900

For US technical support or other inquiries: 800-556-6766

12/03

Cat. No. L100-E3-01

OMRON CANADA, INC. 885 Milner Avenue

Toronto, Ontario M1B 5V8 416-286-6465

#### **OMRON ON-LINE**

Global - http://www.omron.com USA - http://www.omron.com/oei Canada - http://www.omron.ca

Specifications subject to change without notice

Printed in USA

# **X-ON Electronics**

Largest Supplier of Electrical and Electronic Components

Click to view similar products for Timers category:

Click to view products by Omron manufacturer:

Other Similar products are found below :

 79237785
 H3DS-GL AC24-230/DC24-48
 H5AN-4DM DC12-24
 H5CN-XDNM AC100-240
 H5CN-YAN AC100-240
 H5CX-L8S-N AC100-240

 240
 H3AMNSCAC100240
 H3AM-NSR-B AC100-240
 H3CA-8 DC12
 H3CR-A8-302 DC24
 H3CR-F AC24-48/DC12-48
 H3CR-G8EL

 AC200-240
 H5AN-4D DC12-24
 81506944
 88225029
 H5S-YB4-X
 H3CR-A-301 AC100-240/DC100-125
 H3CR-AS AC24-48/DC12-48

 H3DK-GE AC240-440
 H3RN-2 AC24
 H3RN-21 AC24
 H3CR-H8RL AC/DC24 M
 H3CR-H8RL AC100-120 S
 H3CR-G8EL-31 AC100-120

 H3CR-H8RL AC100-120 M
 H3CR-HRL AC100-120 M
 H3CR-A8-301 AC24-48/DC12-48
 H3CR-H8RL AC/DC24 S
 H7AN-2D DC12-24

 H5CN-XANS DC12-48
 H3CA-8 DC110
 H7AN-W4DM DC12-24
 H7AN-4DM DC12-24
 H7AN-RT6M AC100-240

 H3CA-8H AC200/220/240
 MTR17-BA-U240-116
 PM4HSDM-S-AC240VS
 PM4HSDM-S-AC240VSW
 PO-405
 600DT-CU
 H3Y-2-B DC24

 30S
 PM4HF8-M-DC24V
 PM4HS-H-DC12VSW
 H3Y-2-B AC100-120 10S
 H3Y-2-B AC100-120 30S
 H3C-R
 H3CR-A8-301 24-48AC/12 

 48DC
 H3CR-A8E 24-48AC/DC
 H3CR-F8 100-240AC/100-125DC
 H3CR-F8 100-240AC/100-125DC
 H3CR-F8 100-240AC/100-125DC