

# Industrial Ethernet Cables XS5/XS6

## Cables and Connectors for EtherCAT® and Other Industrial Ethernet Networks

#### CAT6a Ethernet patch cables

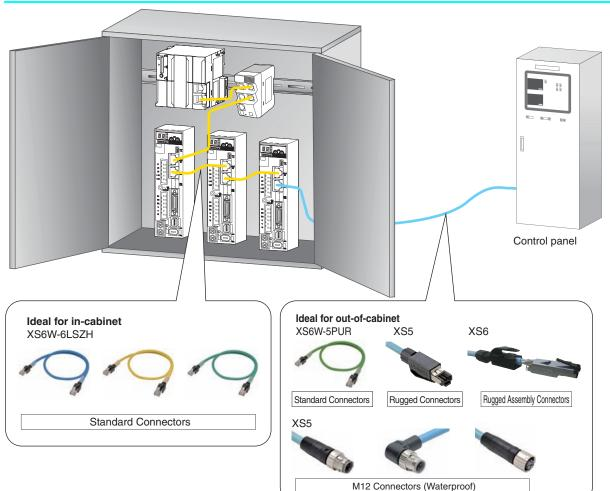
- For in-cabinet use
- LSZH with standard RJ45 plugs

#### **CAT5e Ethernet patch cables**

- For out-of-cabinet use
- PUR with standard RJ45 plugs
- PVC with rugged RJ45 plugs
- PVC with M12 SmartClick plugs
- In addition to cables with sockets and robot cables, shield strengthening cables joined.



### ■ Connection Examples



#### Features


#### **Cables with Standard RJ45 Connectors**

For details, refer to page 4.

- The lineup features LSZH cables\* for in-panel wiring and PUR cables for wiring outside of panels.
- The Standard RJ45 Connectors reduce cable routing space. LSZH cables are AWG26 with an outer diameter of 6.3 mm. PUR Cables are AWG26 with an outer diameter of 6.0 mm.
- Cable colors include blue, yellow, or green.
- LSZH cables are available in 12 lengths from 0.2 to 20 m and PUR cables are available in 10 lengths from 0.5 to 20 m.
- Single-shielded cables with individual aluminum tape on each wire pair to reduce EMC interference in industrial environments.

Note. PUR cables are double-shielded cables with overall braiding and individual aluminum tape on each wire pair.


\* Low-smoke zero-halogen cables.



#### **Cables with Rugged RJ45 Connectors**

For details, refer to page 7.

- Tough latches and RJ45 connectors with strong cable holding strength are used to enable connections outside of control panels.
- Quad AWG22 cable with PVC cover of 6.5 mm outer diameter.
- Double-shielded cables with overall braiding and individual foil shield to reduce EMC interference in industrial environments.

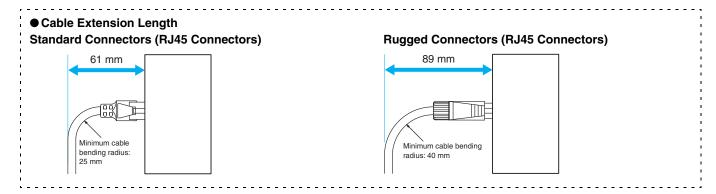


#### **Assembly Connectors**

You can easily assemble Ethernet cables onsite without crimping tools or other special tools.

Refer to page 14 for the assembly procedure.






#### **Cables with M12 Connectors (Waterproof)**

For details, refer to page 7.


- Resistance to harsh environments with IP67 protection.
- SmartClick Connectors that provide one-step (1/8th turn) connection are used (compatible with standard M12 screw connectors).
- A wide range of variations, such as cables with right-angle connectors and PCB connectors.
- Cables with sockets and robot cables were added to the series.



## Cables with M12 Connectors Shield Strengthening Cables specification

For details, refer to page 7.

- · Cable specification with strengthened shield for higher noise resistance. Recommended for EtherCAT communications.
- In addition to a double shield structure, copper foil tape is added to the M12 connector to improve communication characteristics (see below).



#### Shield Effectiveness Data for Rugged RJ45 Connectors and M12 Connectors (Waterproof)

The following data is the results of OMRON testing. Shield effectiveness may vary for your environment and application conditions.

#### ● Comparison of Shield Effectiveness with Product without a Double Shield

The following table shows the differences with a structure without a double shield. Higher numeric values show greater shield effectiveness.

Shield structure	Frequency (MHz)						
Silleid Structure	0.5	1	5	10	30		
Product with single shield	53 dB	49 dB	35 dB	25 dB	17 dB		
Product with a double shield (XS5□-T, Category 5E)	61 dB	58 dB	43 dB	31 dB	27 dB		

- SmartClick is a registered trademark of OMRON Corporation.
- EtherCAT® is a registered trademark and patented technology, licensed by Beckhoff Automation GmbH, Germany.
- Other company names and product names in this document are the trademarks or registered rademarks of their respective companies.

#### **Cables with Standard RJ45 Connectors**

#### ■ Model Number Legend

Use this legend when determining the product specifications from the model number. Choose from the model numbers listed in *Ordering Information* when ordering.



#### **1)Transmission Characteristics**

5: Category 5

6: Category 6A

#### **2**Sheath Material

LSZH: LSZH PUR: PUR

#### **3Number of Pins**

8: 8 pins

#### **4** Cable Attachment Direction

SS: Straight/Straight

#### **5**Cable Length\*

20: 0.2 m

30: 0.3 m

50: 0.5 m

100: 1 m

150: 1.5 m

200: 2 m

300: 3 m

500: 5 m 750: 7.5 m

1000: 10 m

1500: 15 m

2000: 20 m

#### **6**Sheath Color

B: Blue

Y: Yellow

G: Green

4

<sup>\*</sup> PUR cables are not available for 0.2-m and 0.3-m cables.

## ■ Ordering Information

Appearance	Туре	Category	Cable sheath material	Cable color	Cable length (m)	Model	
					0.2	XS6W-6LSZH8SS20CM-B	
					0.3	XS6W-6LSZH8SS30CM-B	
					0.5	XS6W-6LSZH8SS50CM-B	
					1	XS6W-6LSZH8SS100CM-B	
					1.5	XS6W-6LSZH8SS150CM-B	
					2	XS6W-6LSZH8SS200CM-B	
				Blue	3	XS6W-6LSZH8SS300CM-B	
					5	XS6W-6LSZH8SS500CM-B	
					7.5	XS6W-6LSZH8SS750CM-B	
					10	XS6W-6LSZH8SS1000CM-B	
					15	XS6W-6LSZH8SS1500CM-B	
					20	XS6W-6LSZH8SS2000CM-B	
					0.2	XS6W-6LSZH8SS20CM-Y	
					0.3	XS6W-6LSZH8SS30CM-Y	
					0.5	XS6W-6LSZH8SS50CM-Y	
					1	XS6W-6LSZH8SS100CM-Y	
					1.5	XS6W-6LSZH8SS150CM-Y	
					2	XS6W-6LSZH8SS200CM-Y	
40	Cable with	Cat.6a	LSZH	LSZH Yellow	3	XS6W-6LSZH8SS300CM-Y	
					5	XS6W-6LSZH8SS500CM-Y	
,					7.5	XS6W-6LSZH8SS750CM-Y	
					10	XS6W-6LSZH8SS1000CM-Y	
					15	XS6W-6LSZH8SS1500CM-Y	
	Connectors on Both Ends (RJ45/RJ45)				20	XS6W-6LSZH8SS2000CM-Y	
					0.2	XS6W-6LSZH8SS20CM-G	
						0.3	XS6W-6LSZH8SS30CM-G
					0.5	XS6W-6LSZH8SS50CM-G	
					1	XS6W-6LSZH8SS100CM-G	
					1.5	XS6W-6LSZH8SS150CM-G	
					2	XS6W-6LSZH8SS200CM-G	
				Green	3	XS6W-6LSZH8SS300CM-G	
Ø					5	XS6W-6LSZH8SS500CM-G	
~					7.5	XS6W-6LSZH8SS750CM-G	
					10	XS6W-6LSZH8SS1000CM-G	
					15	XS6W-6LSZH8SS1500CM-G	
					20	XS6W-6LSZH8SS2000CM-G	
					0.5	XS6W-5PUR8SS50CM-G	
					1	XS6W-5PUR8SS100CM-G	
					1.5	XS6W-5PUR8SS150CM-G	
					2	XS6W-5PUR8SS200CM-G	
					3	XS6W-5PUR8SS300CM-G	
		Cat.5	PUR	Green	5	XS6W-5PUR8SS500CM-G	
Ø					7.5	XS6W-5PUR8SS750CM-G	
-					10	XS6W-5PUR8SS1000CM-G	
					15	XS6W-5PUR8SS1500CM-G	
					20	XS6W-5PUR8SS2000CM-G	

#### Specifications

Туре	Cable with Connectors on Both Ends (RJ45/RJ45)/LSZH	Cable with Connectors on Both Ends (RJ45/RJ45)/PUR	
Item Model	XS6W-6LSZH8SS□□□□CM-□	XS6W-5PUR8SS□□□□CM-G	
Rated current	1 A (at 50°C)		
Withstand voltage	1,000 VDC for 60 s (leakage current: 1 mA max.)		
Ambient operating temperature	-20 to 75°C	-40 to 80°C	
Ambient storage temperature	-20 to 75°C	-40 to 80°C	
Ambient installation temperature	0 to 50°C	-10 to 60°C	
Protective structure	IP20		

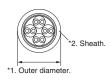
#### ■ Materials and Finish

#### Connectors

7	Туре	Cable with Connectors on Both Ends (RJ45/RJ45)/LSZH	Cable with Connectors on Both Ends (RJ45/RJ45)/PUR	
Item Mo	odel	XS6W-6LSZH8SS□□□□CM-□	XS6W-5PUR8SS□□□□CM-G	
Connector housing		PC resin (UL94V-0)/transparent		
Contacts		Copper alloy/nickel base, gold plated		
Shield		Brass/nickel plated		
Cover (structured to prevent tab from breaking)	t the	PA/Black		
Marking tube		PVC resin (UL94V-0)/transparent		

#### Cables

Туре	Cable with Connectors on Both Ends (RJ45/RJ45)/LSZH	Cable with Connectors on Both Ends (RJ45/RJ45)/PUR
Item Model	XS6W-6LSZH8SS□□□□CM-□	XS6W-5PUR8SS□□□□CM-G
Compliant standard	IEC 60332-1 /UL444	IEC 60332-1
Number of cores	AWG26	
Outer diameter *1	6.3 mm	6.0 mm
Sheath color *2	Blue, yellow, or green	Green
Sheath material	LSZH	PUR
Shield structure	Single shield	Double shield

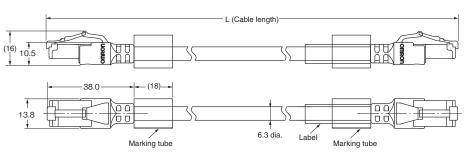


■ Dimensions (Unit: mm)

● Cable with Connectors on Both Ends (RJ45/RJ45) XS6W-6LSZH8SS□□□□CM-□ XS6W-5PUR8SS□□□□□CM-G







#### Cables with Rugged RJ45 Connectors and Cables with M12 Connectors

#### **■ Model Number Legend**

Use this legend when determining the product specifications from the model number. Choose from the model numbers listed in *Ordering Information* when ordering.

#### **● Cable with Connectors**



#### **1** Connector Shape

H: Cable with plug on one end

W: Cable with connectors on both ends

#### 2 Type

T: Ethernet (mating part: M12 D coding)

#### **3Number of Pins**

4: 4 pins

#### **4** Contact Plating Specification

2: Gold plating, 0.4 µm

#### **5** Cable Attachment Direction (M12 Connectors)

1: Straight

2: Right angle

#### **6**Cable Length

A: 0.3 m

B: 0.5 m

C: 1 m

D: 2 m

E: 3 m

G: 5 m

J: 10 m

K: 15 m

#### (7)Connector Shape

0: M12 plug on one end

Connectors on both ends: M12 socket/M12 plug
 Connectors on both ends: M12 plug/M12 plug
 Connectors on both ends: M12 plug/RJ45 plug
 Connectors on both ends: RJ45 plug/RJ45 plug
 Connectors on both ends: M12 socket/RJ45 plug

#### **®Cable Specification**

K: Standard cable (Cable color: Light blue)
Y: Standard cable (Cable color: Yellow)
KR: Robot cable (Cable color: Light blue)
YR: Robot cable (Cable color: Yellow)

SS: Shield Strengthening cable (Cable color: Black)

#### ● RJ45 Assembly Connectors

**1)Type** 

T: Ethernet

#### **2** Number of Pins

4: 4 pins

#### **3** Contact Plating Specification

2: Gold plating, 0.4 µm

#### **4** Cable Attachment Direction

1: Straight

#### **5** Degree of Protection

1: IP20

#### M12 Connectors for Panel Mounting

**1)Type** 

T: Ethernet (mating part: M12 D coding)

#### 2 Number of Pins

4: 4 pins

#### **3 Plating Specification**

2: Gold plating, 0.4 µm

#### **4** Mounting Method

6: Rear lockingt

7: Front locking

#### **5**Terminal Shape

1: DIP terminalst

5: Cable with loose wires (0.5 m)

## Ordering Information

Cable with Plugs on Both Ends (M.12 Streight Plugs on Both Ends (M.12 Plu	Appearance	Cable type	Туре	Cable color	Cable length (m)	Model								
Cable with Pluge on Both Ends (M12 Straight)   Cable with Pluge on Both Ends (M12 Right-angle)   Cable with Pluge on Both Ends (M12 Righ	т дрежимие		.,,,,,											
Cable with Plugs on Both Ends (M12 Straight Plugs on Both Ends (M12 Plugs on Both					1	XS5H-T421-CM0-K								
(M12 Straght)  (M12 Straght)  (M12 Straght)  (M12 Straght)  (M13 Straight)  (M13 Straight)  (M13 Straight)  (M13 Straight)  (M13 Straight)  (M14 Straight)  (M15 Straight)  (M15 Straight)  (M15 Straight)  (M16 Straight)  (M17 Straight)  (M17 Straight)  (M18 Straight)  (M18 Straight)  (M19 Straight)  (M					2	XS5H-T421-DM0-K								
Signature   Sign				Light blue	3									
Cable with Pluge on Both Ends (M12 Straight)   10			(M12 Straight)		5	XS5H-T421-GM0-K								
Standard Cable with Plugs on Both Ends (M12 Straight-M25)   Standard Cable with Plugs on Both Ends (M12 Straight-M25)   Cable with Plugs on Both Ends (M12 Straight-M25)   Standard Cable with Plugs on Both Ends (M12 Straight-M25)   Standard Cable with Plugs on Both Ends (M12 Straight-M25)   Standard Cable with Plugs on Both Ends (M12 Straight-M25)   Standard Cable with Plugs on Both Ends (M12 Straight-M25)   Standard Cable with Plugs on Both Ends (M12 Right-angle)   Standard Cable with Plugs on Both Ends (	1													
Cable with Plugs on Both Ends (M12 Straight)   Light blue   Light bl														
Cable with Plugs on Both Ends (M12 Straight/RL45)   Light blue   Cable with Plugs on Both Ends (M12 Straight/RL45)   Light blue   Cable with Plugs on Both Ends (M12 Straight/RL45)   Light blue   Cable with Plugs on Both Ends (M12 Straight/RL45)   Light blue   Light blue   Cable with Plugs on Both Ends (M12 Right-angle/RL45)   Light blue   Light blue   Cable with Plugs on Both Ends (M12 Right-angle/RL45)   Light blue														
Cable with Plugs on Both Ends (M12 StraightPM12 Straight)														
Cable with Plugs on Both Ends (M12 Straight/M12 Straight/M14 Straigh														
Cable with Plugs on Both Ends (M12 Straight/RJ-25				Light blue		XS5W-T421-EM2-K								
Cable with Pluge on Both Ends (M12 Straight)														
Cable with Plugs on Both Ends (M12 Straight)   1														
Vellow   V			Cable with Plugs on Both Ends											
Yellow			(M12 Straight/M12 Straight)											
Yellow   1	610													
Vellow   2   XSSW-17421-0McV   3   XSSW-17421-0McV   5   XSSW-17422-0McV   5   XSSW-17														
Standard Cables with Plugs on Both Ends (M12 Right-angle)   Name of				Yellow										
Cable with Plugs on Both Ends (M12 Right-angle)   Cable with Plugs on Both Ends (M12 Right-ang														
Cable with Plugs on Both Ends (M12 Right-angle)   Cable with Plugs on Both Ends (M12 Right-ang														
Cable with Plugs on Both Ends (M12 Right-angle)   Cable with Plugs on Both Ends (M12 Right-ang														
Cable with Plugs on Both Ends (M12 Straight/RJ45)   1														
Cable with Plugs on Both Ends (M12 Right-angle/M12 Right-angle/M12 Right-angle/RJ45)  Cable with Plugs on Both Ends (M12 Right-angle)  Cable with Plugs on Both Ends (M12 Right-angle)  Cable with Plugs on Both Ends (M12 Right-angle)  Cable with Plugs on Both Ends (M12 Right-angle/RJ45)  Light blue  Cable with Plugs on Both Ends (M12 Right-angle/RJ45)  Light blue  Light blue  Cable with Plugs on Both Ends (M12 Right-angle/RJ45)  Light blue  Light b														
Cable with Plugs on Both Ends (M12 Straight/RJ45)  Standard Cables  Standa														
Cable with Plugs on Both Ends (M12 Right-angle)   S				Light blue										
Cable with Plugs on Both Ends (M12 Straight RJ.45)   15   XSSW-T421-JMC-K														
Standard Cables   Standard C			Oakla with Division on Dath Frada											
Standard Cables   Standard Cables														
Standard Cables	0		( <u>2</u>											
Standard Cables														
Standard Cables				Yellow										
Cable with Plug on One End (M12 Right-angle)  Cable with Plug on Both Ends (M12 Right-angle/RJ45)  Cable with Plugs on Both Ends (M12 Right-angle/RJ45)  Light blue  Lig														
Cable with Plug on One End (M12 Right-angle)  Cable with Plugs on Both Ends (M12 Right-angle/M12 Right-angle/RJ45)  Cable with Plugs on Both Ends (M12 Right-angle/RJ45)														
Cable with Plugs on Both Ends (M12 Right-angle/M12 Right-angle/M12 Right-angle)  Cable with Plugs on Both Ends (M12 Right-angle/M12 Right-angle)  Cable with Plugs on Both Ends (M12 Right-angle/M12 Right-angle)  Cable with Plugs on Both Ends (M12 Right-angle/M12 Right-an		Cabloo												
Cable with Plugs on Both Ends (M12 Right-angle)  Cable with Plugs on Both Ends (M12 Right-angle/RJ45)  Cable with Plugs on Both Ends (M12 Right-angle/RJ45)  Cable with Plugs on Both Ends (M12 Right-angle/RJ45)  Cable with Plugs on Both Ends (RJ45/RJ45)														
Cable with Plugs on Both Ends (M12 Right-angle)  Cable with Plugs on Both Ends (M12 Right-angle/RJ45)  Light blue  Cable with Plugs on Both Ends (RJ45/RJ45)  Light blue  Ligh														
Cable with Plugs on Both Ends (M12 Right-angle)  Cable with Plugs on Both Ends (M12 Right-angle/M12 Right-angle/RJ45)  Cable with Plugs on Both Ends (M12 Right-angle/RJ45)  Cable with Plugs on Both Ends (M12 Right-angle/RJ45)  Cable with Plugs on Both Ends (RJ45/RJ45)  Cable with Plugs on Both Ends (RJ45/RJ45)  Light blue  Cable with Plugs on Both Ends (RJ45/RJ45)  Light blue  Light blue  Light blue  3														
(M12 Right-angle)  (M12 Right-angle)  (M12 Right-angle)  (M12 Right-angle)  (M15 Right-angle)  (M15 Right-angle)  (M15 Right-angle)  (M15 Right-angle)  (M16 Right-angle)  (M17 Right-angle)  (M17 Right-angle)  (M18 Right-angle)  (M19 Right-angle)  (M19 Right-angle)  (M19 Right-angle)  (M19 Right-angle)  (M10 Right-an			Cable with Plug on One End	Limba birra										
Cable with Plugs on Both Ends (M12 Right-angle/RJ45)   Cable with Plugs on Both Ends (RJ45/RJ45)												Light blue		
Cable with Plugs on Both Ends (M12 Right-angle/M12 Right-angle/R														
Cable with Plugs on Both Ends (M12 Right-angle/M12 Right-angle/RJ45)  Cable with Plugs on Both Ends (M12 Right-angle/RJ45)  Cable with Plugs on Both Ends (M12 Right-angle/RJ45)  Light blue  Cable with Plugs on Both Ends (RJ45/RJ45)  Cable with Plugs on Both Ends (RJ45/RJ45)  Light blue  XSSW-T422-BMC-K  XSSW-T422-DMC-K  MSSW-T422-MC-K  MSSW-T421-MC-K  MSSW														
Cable with Plugs on Both Ends (M12 Right-angle)  Cable with Plugs on Both Ends (M12 Right-angle/M12 Right-angle)  Light blue														
Cable with Plugs on Both Ends (M12 Right-angle/M12 Right-angle)  Light blue														
Cable with Plugs on Both Ends (M12 Right-angle)  Cable with Plugs on Both Ends (M12 Right-angle)  Cable with Plugs on Both Ends (M12 Right-angle/RJ45)  Cable with Plugs on Both Ends (RJ45/RJ45)														
(M12 Right-angle/M12 Right-angle)  (M12 Right-angle/M12 Right-angle)  (M12 Right-angle/M12 Right-angle)  (M12 Right-angle/RJ45)  (M12 Right-angle/RJ45-AMC-K  (			Cable with Plugs on Both Ends											
10				Light blue										
Cable with Plugs on Both Ends (M12 Right-angle/RJ45)	æ													
Cable with Plugs on Both Ends (M12 Right-angle/RJ45)  Cable with Plugs on Both Ends (M12 Right-angle/RJ45)  Light blue  Light blue  Light blue  0.3 XS5W-T422-AMC-K  1 XS5W-T422-BMC-K  2 XS5W-T422-DMC-K  3 XS5W-T422-EMC-K  5 XS5W-T422-GMC-K  10 XS5W-T422-JMC-K  15 XS5W-T422-MC-K  15 XS5W-T422-MMC-K  10 XS5W-T421-AMD-K  11 XS5W-T421-AMD-K  11 XS5W-T421-BMD-K  11 XS5W-T421-CMD-K  12 XS5W-T421-DMD-K  13 XS5W-T421-DMD-K  14 XS5W-T421-DMD-K  15 XS5W-T421-DMD-K  16 XS5W-T421-DMD-K  17 XS5W-T421-DMD-K  18 XS5W-T421-DMD-K  19 XS5W-T421-GMD-K  10 XS5W-T421-GMD-K														
Cable with Plugs on Both Ends (M12 Right-angle/RJ45)  Light blue  Cable with Plugs on Both Ends (RJ45/RJ45)  Light blue  Light blue  Light blue  Light blue  Light blue  Light blue  NS5W-T422-BMC-K  XS5W-T422-DMC-K  XS5W-T422-GMC-K  10  XS5W-T422-JMC-K  15  XS5W-T422-JMC-K  15  XS5W-T422-AMD-K  10  XS5W-T421-AMD-K  11  XS5W-T421-BMD-K  12  XS5W-T421-DMD-K  13  XS5W-T421-DMD-K  10  XS5W-T421-GMD-K  10  XS5W-T421-GMD-K  10  XS5W-T421-JMD-K														
Cable with Plugs on Both Ends (M12 Right-angle/RJ45)  Light blue  XS5W-T422-CMC-K  XS5W-T422-EMC-K  10 XS5W-T422-MC-K  15 XS5W-T422-KMC-K  15 XS5W-T421-AMD-K  0.5 XS5W-T421-BMD-K  1 XS5W-T421-CMD-K  2 XS5W-T421-CMD-K  1 XS5W-T421-CMD-K  1 XS5W-T421-CMD-K  1 XS5W-T421-CMD-K  1 XS5W-T421-GMD-K  1 XS5W-T421-JMD-K	~ ~													
Cable with Plugs on Both Ends (M12 Right-angle/RJ45)  Light blue  2 XS5W-T422-DMC-K 3 XS5W-T422-EMC-K 5 XS5W-T422-GMC-K 10 XS5W-T422-JMC-K 15 XS5W-T422-KMC-K 15 XS5W-T421-AMD-K 0.5 XS5W-T421-AMD-K 1 XS5W-T421-BMD-K 1 XS5W-T421-DMD-K 2 XS5W-T421-DMD-K 1 XS5W-T421-DMD-K 5 XS5W-T421-DMD-K 10 XS5W-T421-GMD-K 10 XS5W-T421-GMD-K	Towns .													
(M12 Right-angle/RJ45)  (M12 R														
(M12 Right-angle/RJ45)    S				Light blue										
10			(M12 Hight-angle/RJ45)	3 2.2.3										
15														
Cable with Plugs on Both Ends (RJ45/RJ45)														
Cable with Plugs on Both Ends (RJ45/RJ45)  Light blue  0.5														
Cable with Plugs on Both Ends (RJ45/RJ45)  Light blue  1														
Cable with Plugs on Both Ends (RJ45/RJ45)  Light blue  2														
(RJ45/RJ45)  Light blue  3														
(HJ45/HJ45)  3 XS5W-T421-EMD-K  5 XS5W-T421-GMD-K  10 XS5W-T421-JMD-K				Liaht blue										
10 XS5W-T421-JMD-K			(RJ45/RJ45)	g. 11 5100										
						XS5W-T421-GMD-K								
15 <b>XS5W-T421-KMD-K</b>						XS5W-T421-JMD-K								
					15	XS5W-T421-KMD-K								

Appearance	Cable type	Туре	Cable color	Cable length (m)	Model
	31	,,		0.5	XS5W-T421-BM1-K
				1	XS5W-T421-CM1-K
		Cable with Plug on One End and Socket on		2	XS5W-T421-DM1-K
		Other End	Light blue	3	XS5W-T421-EM1-K
1		(M12 Straight/M12 Straight)		5	XS5W-T421-GM1-K
				10	XS5W-T421-JM1-K
	Standard			15	XS5W-T421-KM1-K
	Cables			0.5	XS5W-T421-BME-K
				1	XS5W-T421-CME-K
		Cable with Plug on One End and Socket on		2	XS5W-T421-DME-K
		Other End (M12 Straight/RJ45)	Light blue	3	XS5W-T421-EME-K
		(W12 Straight 1045)		5	XS5W-T421-GME-K
				10	XS5W-T421-JME-K
				15	XS5W-T421-KME-K
				0.5	XS5W-T421-BM1-KR XS5W-T421-CM1-KR
				2	XS5W-T421-DM1-KR
		Cable with Plug on One End and Socket on Other End	Light blue	3	XS5W-T421-EM1-KR
		(M12 Straight/M12 Straight)	Light blue	5	XS5W-T421-EM1-KR
		, ,		10	XS5W-T421-JM1-KR
				15	XS5W-T421-KM1-KR
				0.5	XS5W-T421-BM2-KR
-				1	XS5W-T421-CM2-KR
				2	XS5W-T421-DM2-KR
		Cable with Plugs on Both Ends	Light blue	3	XS5W-T421-EM2-KR
		(M12 Straight/M12 Straight)	3	5	XS5W-T421-GM2-KR
				10	XS5W-T421-JM2-KR
				15	XS5W-T421-KM2-KR
			Yellow	2	XS5W-T421-DM2-YR
	-	obot Cables  Cable with Plugs on Both Ends (M12 Straight/RJ45)		0.5	XS5W-T421-BMC-KR
	Robot Cables			1	XS5W-T421-CMC-KR
Jana				2	XS5W-T421-DMC-KR
			Light blue	3	XS5W-T421-EMC-KR
				5	XS5W-T421-GMC-KR
00				10	XS5W-T421-JMC-KR
				15	XS5W-T421-KMC-KR
			Yellow	3	XS5W-T421-EMC-YR
			I GIIOW	5	XS5W-T421-GMC-YR
				0.5	XS5W-T421-BMD-KR
				1	XS5W-T421-CMD-KR
			Light blue	2	XS5W-T421-DMD-KR
				3	XS5W-T421-EMD-KR
1				5	XS5W-T421-GMD-KR
		Cable with Plugs on Both Ends		10	XS5W-T421-JMD-KR
		(RJ45/RJ45)		15	XS5W-T421-KMD-KR
				0.5	XS5W-T421-BMD-YR
			Valla	1	XS5W-T421-CMD-YR
			Yellow	3	XS5W-T421-DMD-YR
				5	XS5W-T421-EMD-YR XS5W-T421-GMD-YR
				0.5	XS5W-T421-GMD-YR XS5W-T421-BM2-SS
				1	XS5W-T421-CM2-SS
		Cable with Plugs on Both Ends	Black	2	XS5W-T421-DM2-SS
		(M12 Straight/M12 Straight)	Diack	3	XS5W-T421-EM2-SS
				5	XS5W-T421-GM2-SS
	Shield			10	XS5W-T421-JM2-SS
12002	Strengthening Cables			0.5	XS5W-T421-BMC-SS
1 100	Capies			1	XS5W-T421-CMC-SS
		Cable with Plugs on Both Ends (M12 Straight/RJ45)	Black	2	XS5W-T421-DMC-SS
		(WIZ Straight 1743)		3	XS5W-T421-EMC-SS
			İ	5	XS5W-T421-GMC-SS
				10	XS5W-T421-JMC-SS
					<u> </u>



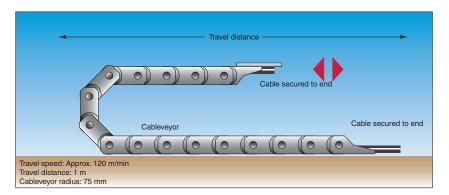
Appearance	Cable type	Туре		Cable color	Cable length (m)	Model
OMRON		RJ45 Assembly (	Connector			XS6G-T421-1
	Standard	Standard M12 Connector for Panel	Rear locking		0.5	XS5P-T426-5
	Cables	Mounting	Front locking		0.5	XS5P-T427-5
		M12 Panel-mounting PCB	Straight Terminals			XS5P-T426-1

#### **●**Cable Bending Data for Robot Cables (XS5W-T421-□M□-KR)

The following data is the results of OMRON testing for cable bending test conditions. The number of bends may vary for your environment and application conditions.

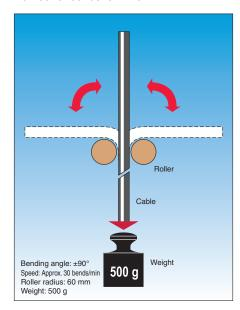
#### **Cableveyor Test**

Number of bends: 20 million min.



#### 90° Bending Test

Number of bends: 6 million min.



#### Specifications

Туре	Cable with Plug on One End (M12)	Cable with Plugs on Both Ends (M12/M12)	Cable with Plug on One End and Socket on Other End (M12/M12)	Cable with Plugs on Both Ends (M12/RJ45)	Cable with Plug on One End and Socket on Other End (M12/RJ45)	Cable with Plugs on Both Ends (RJ45/RJ45)	RJ45 Assembly Connector	M12 Connector for Panel Mounting	M12 Panel- mounting PCB Straight Ter- minals
Item Model	XS5H -T42□-□M0-K	XS5W -T42□-□M2-K, -KR	XS5W -T42□-□M1-K, -KR	XS5W -T42□-□MC-K, -KR	XS5W -T421-□ME-K	XS5W -T421-□MD-K, -KR	XS6G -T421-1	XS5P-T42□-5	XS5P -T426-1
Rated current	3 A			2.5 A				4 A	
Rated voltage	30 V							125 VDC	
Contact resistance	40 mΩ max.								
Insulation resistance	1,000 MΩ min.			500 MΩ min.				1,000 M $\Omega$ min.	
Withstand voltage	1,000 VAC for	60 s (leakage cu	rrent: 1 mA max	c.)				1,500 VAC for (leakage curre	
Ambient operating temperature	−25 to 70°C*								
Ambient storage temperature	-25 to 70°C								
Protective structure	M12: IEC IP67, RJ45: IEC IP20								

<sup>\*</sup> Use the robot cable within a temperature range between 0°C and 70°C to prevent the wires inside the cable from being broken when bending it.

#### ■ Materials and Finish

#### Connectors

Model		M12		RJ45
Item	XS5H and XS5W	XS5P-T42□-5	XS5P-T426-1	XS5W and XS6G
Contact blocks	PBT resin (UL94V-0)/light gray		PA resin (UL94V-0)/black	PA resin (UL94V-0)/black
Contacts	Phosphor bronze/nickel base, go	Phosphor bronze/nickel base, gold plated (0.4 μm)  Brass/nickel base, gold plated (0.4 μm)		
Anchors	Zinc diecast/nickel plating			
Anchors (tabs)	SUS			
Cover	TPE (Thermo Plastic Elastomer) /black			
Sealing resin		Epoxy resin		
O-rings	Rubber			
Grounding fixture			Phosphor bronze/nickel base, tin plated (2.0 μm)	
Anchor cover	SUS			
Nuts		Brass/nickel plated		

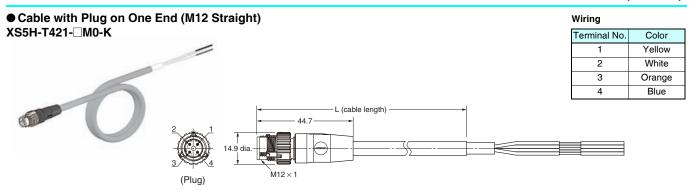
#### ● Cables

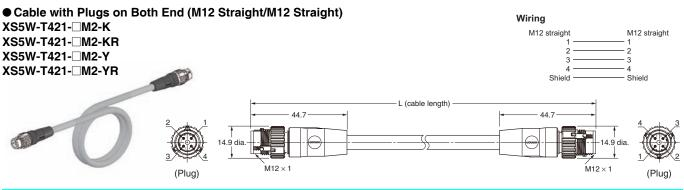
Model Item	Standard Cables	Robot Cables	Shield Strengthening Cables			
Compliant standard	UL CM					
Category	Category 5e	Category 5e				
Core/color	AWG22 (7/0.26): Yellow · Orange · White · Blue	AWG22 (7/24/0.05): Yellow · Orange · White · Blue	AWG22 (7/0.26): Yellow · Orange · White · Blue			
Outer diameter*1	6.5 dia.					
Sheath color*2	Light blue, Yellow	Light blue, Yellow Black				
Sheath material	PVC					
Shield structure	Double shield SF/UTP					

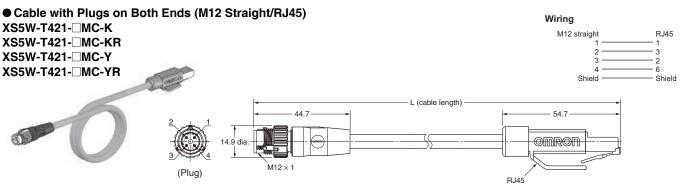


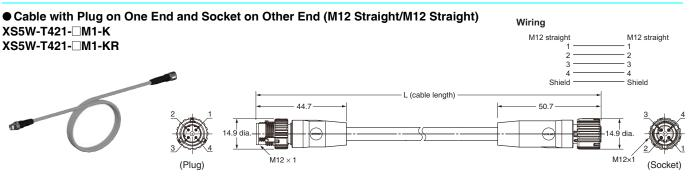
Note. For the XS5H and XS5W, cables are available only with connectors attached.

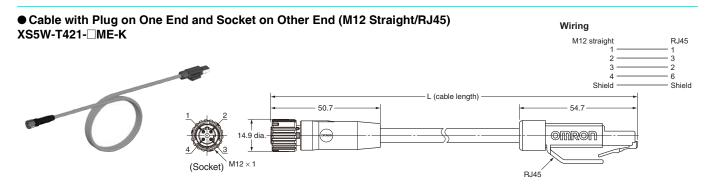
Dimensions (Unit: mm)

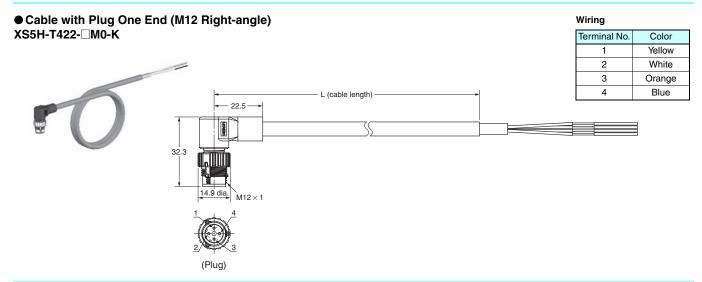


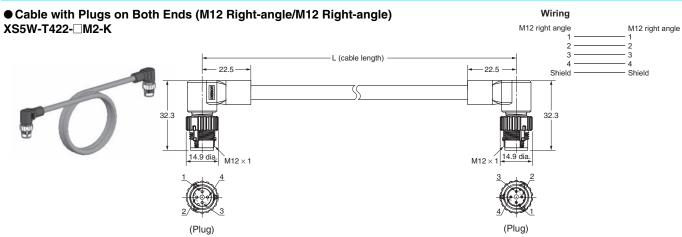




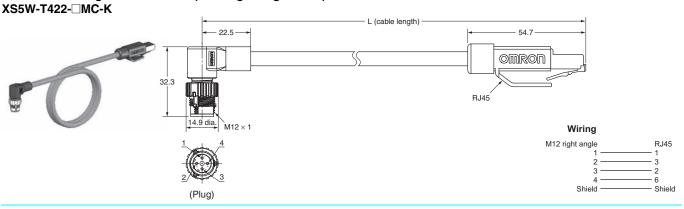


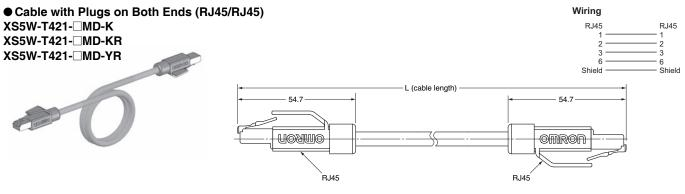


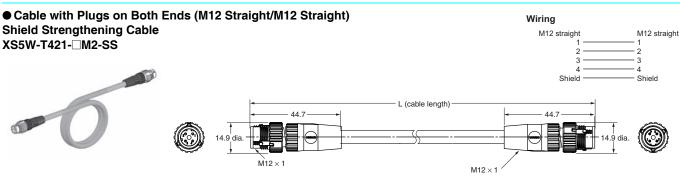


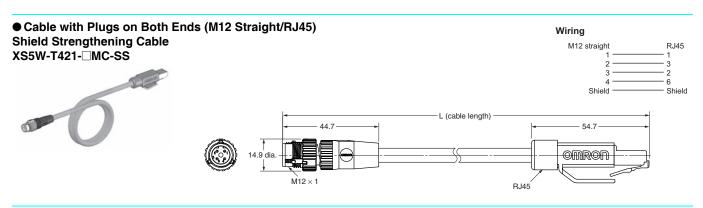


#### ● Cable with Plugs on Both Ends (M12 Right-angle/RJ45)



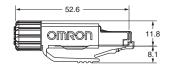


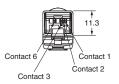




## ● RJ45 Assembly Connector XS6G-T421-1







#### Applicable wires

Sheath outer diameter: 6.1 to 6.9 mm Core size: AWG22 to AWG24 (stranded wires) AWG22 to AWG23 (solid wires)

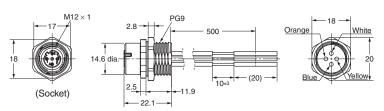
Insulation outer diameter: 1.6 mm max.

#### ● M12 Connector for Panel Mounting

XS5P-T42□-5

#### XS5P-T426-5 (Rear Locking)

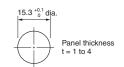




#### Wiring

Terminal No.	Color
1	Yellow
2	White
3	Orange
4	Blue

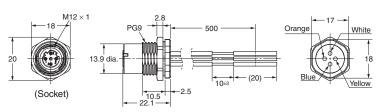
#### Panel Cutout Dimension



Note 1: The panel cutout dimension is the same for Front-locking and Rearlocking Connectors.

Note 2: Rotational positioning is not possible for connector rotation.

#### XS5P-T427-5 (Front Locking)

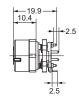


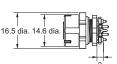
#### M12 Panel-mounting PCB Straight Terminals XS5P-T426-1



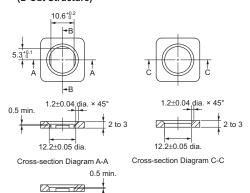






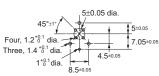


## Mounting Hole Dimensions Mounting Hole Dimensions (D Cut Structure)



#### **Panel Processing Dimensions**

Cross-section Diagram B-B



#### Assembly Procedure

#### RJ45 Assembly Connectors XS6G-T421-1

- Pass the cable through the cable clamp and the connector housing
- Strip the cable sheath and ground braiding to the correct lengths.

•13 mm<del>></del>

- Follow the color codes and prepare to insert the wires into the splice piece.
- Insert the wires into the splice piece for the length of the splice piece.
- Place the splice piece into the RJ45 data module and engage it.
- Place the data module and the splice piece on the IDC assembly housing.
- 7. Press the data module and the IDC assembly housing together and use pliers or a similar device to make the insulation displacement contact.
- Remove the data module from the IDC assembly housing.
- 9. Place the upper screen plate on the data module and press it over the ground braiding of the cable.
- 10. Place the lower screen plate on the bottom of the data module, align it with the upper screen place, and latch it until you hear it click into place.
- 11. Slide the housing that you placed around the cable in step 1 up to the data module and latch it until you hear it click into place.

## 12. Tighten the cable clamp.

#### **Pin Assignments**

Pin Assignments for Fast Ethernet 10/100 Mbps

			•	
Function/Signal	Wire color			
	Industrial Ethernet	EIA/TIA 568A	EIA/TIA 568B	Pin No.
Transmission Data+/TD+	YE	WH/GN	WH/OG	1
Transmission Data-/TD-	OG	GN	OG	2
Receiver Data/RD+	WH	WH/OG	WH	3
Receiver Data/RD-	BU	OG	GN	6



#### M12 Panel-mounting PCB Straight Terminals XS5P-T426-1

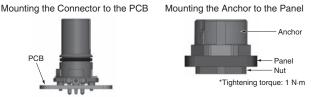
#### **Confirming the Number of Parts**

The following four parts are included in the package when it is

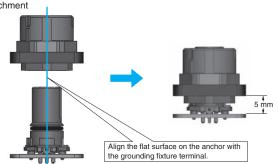


#### **Assembly Procedure**

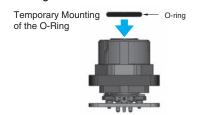
- 1. Mount the connector to the PCB.
- 2. Attach the anchor to the panel with the nut.



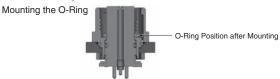
- 3. Attach the connector that you mounted to the PCB to the panel.
  - \* Make sure that the connector and anchor are oriented correctly. Attachment



4. Temporarily mount the O-ring to the top of the connector at the mating surface.



5. Mate the Connector Waterproof Cover (XS2Z-22, sold separately) or the Partner Connector Plug (XS5H-T42 - M0-K, sold separately) and press the O-ring to the O-ring position after mounting.



#### Connector Waterproof Cover (Sold Separately) XS2Z-22



\* Tightening torque: 0.39 to 0.49 N·m

#### Safety Precautions

#### **Precautions for Correct Use**

Do not use the Connectors in an atmosphere or environment that exceeds the specifications.

#### Connector Connection and Disconnection

- When connecting or disconnecting Connectors, be sure to hold the Connectors.
- Do not hold the cable when disconnecting Connectors.
- When joining Connectors, be sure to insert the plug all the way to the back of the socket before attempting to lock the Connectors.
- Do not use tools of any sort to join the Connectors. Always use your hands. Pliers or other tools may damage the Connectors.

#### Wiring

Lay the cables so that external force is not applied to the Connectors. Otherwise, the degree of protection (IP67) may not be achieved.

#### Degree of Protection for M12/Smartclick Connectors

- The degree of protection of Connectors (IP67) is not for a fully watertight structure. Do not use the Connectors underwater.
- Do not step on or place any objects on the Connectors. Doing so may damage the Connectors.

#### Handling Precautions

- Do not pull on the Connectors or cables with excessive force.
   Do not install the Connectors with a load placed directly on the joint or at the point where the wires connect to the Connector.
   The Connector may be damaged or the wires in the cable may be disconnected.
- Lay the cable where it will not be stepped on to prevent the wires in the cable from being disconnected and to protect the Connectors from being damaged. If the cable must be placed where it will be stepped on, install a protective cover.
- When bending cables, do not exceed the cable specifications.

**OMRON Corporation Industrial Automation Company** 

Kyoto, JAPAN

Contact: www.ia.omron.com

Regional Headquarters
OMRON EUROPE B.V.

Wegalaan 67-69, 2132 JD Hoofddorp The Netherlands Tel: (31)2356-81-300/Fax: (31)2356-81-388

OMRON ASIA PACIFIC PTE. LTD. No. 438A Alexandra Road # 05-05/08 (Lobby 2), Alexandra Technopark, Singapore 119967 Tel: (65) 6835-3011/Fax: (65) 6835-2711

**OMRON ELECTRONICS LLC** 

2895 Greenspoint Parkway, Suite 200 Hoffman Estates, IL 60169 U.S.A. Tel: (1) 847-843-7900/Fax: (1) 847-843-7787

OMRON (CHINA) CO., LTD.
Room 2211, Bank of China Tower,
200 Yin Cheng Zhong Road,
PuDong New Area, Shanghai, 200120, China
Tel: (86) 21-5037-2222/Fax: (86) 21-5037-2200

**Authorized Distributor:** 

© OMRON Corporation 2010-2017 All Rights Reserved. In the interest of product improvement, specifications are subject to change without notice.

CSM\_9\_6\_0818 Cat. No. G019-E1-07 Printed in Japan 0317 (0710)

## **X-ON Electronics**

Largest Supplier of Electrical and Electronic Components

Click to view similar products for Ethernet Cables / Networking Cables category:

Click to view products by Omron manufacturer:

Other Similar products are found below:

73-6670-7 73-6680-15 73-7797-25 MCJB2-10P6Q7-120 84909-0204 1200700174 1200860368 E16A06002M030 E200102-009-S1

AX105346-EW MT14-187L 17-103530 ERWPAB3002M005 190-038045-01 NK5EPC18RDY NK5EPC18VLY NK5EPC18YLY

NK5EPC1GRY NK5EPC4Y NK5EPC6YLY NK5EPC8BLY NK5EPC9YLY 1969343-6 C501100010 C501106002 C501106007

C501106015 C501106025 C601102010 C601104010 C601106007 C601106015 2142758-2 2168427-2 CAT1106007 21949-1 2J1866A

RJF SFTP 5E 0500 AX100351 MN14CEC/ST C501100015 C501106004 C501106010 C5F1108007 C601104004 C601106004

CA21106004 CA21106010 CA21106015 CA21109007