ON Semiconductor

Is Now



To learn more about onsemi™, please visit our website at www.onsemi.com

onsemi and ONSEMI. and other names, marks, and brands are registered and/or common law trademarks of Semiconductor Components Industries, LLC dba "onsemi" or its affiliates and/or subsidiaries in the United States and/or other countries. onsemi owns the rights to a number of patents, trademarks, copyrights, trade secrets, and other intellectual property. A listing of onsemi product/patent coverage may be accessed at www.onsemi.com/site/pdf/Patent-Marking.pdf. onsemi reserves the right to make changes at any time to any products or information herein is provided "as-is" and onsemi makes no warranty, representation or guarantee regarding the accuracy of the information, product features, availability, functionality, or suitability of its products for any particular purpose, nor does onsemi assume any liability arising out of the application or use of any product or circuit, and specifically disclaims any and all liability, including without limitation special, consequential or incidental damages. Buyer is responsible for its products and applications using onsemi products, including compliance with all laws, regulations and safety requirements or standards, regardless of any support or applications information provided by onsemi. "Typical" parameters which may be provided in onsemi data sheets and/ or specifications can and do vary in different applications and actual performance may vary over time. All operating parameters, including "Typicals" must be validated for each customer application by customer's technical experts. onsemi does not convey any license under any of its intellectual property rights nor the rights of others. onsemi products are not designed, intended, or authorized for use as a critical component in life support systems or any FDA Class 3 medical devices or medical devices with a same or similar classification in a foreign jurisdiction or any devices intended for implantation in the human body. Should Buyer purchase or use onsemi products for any such unintended or unauthorized application,



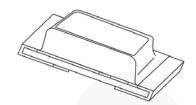
KDT00030, KDT00030A

Phototransistor Photo Detector

The KDT00030 / KDT00030A are small, low-profile photo detectors. They incorporate a phototransistor detector chip, which makes them an ideal choice for low-cost ambient light measurement applications, like mobile appliances backlighting.

FEATURES

- Spectral Response Close to Human Eye
- Good Output Linearity Across Wide Illumination Range
- Small Footprint: 1.7 mm x 0.8 mm
- Low Profile: 0.6 mm
- Phototransistor with Filter Technology



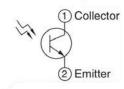
APPLICATIONS

• Cell Phones, Notebook PCs, PDAs, Digital Still Cameras

Ordering Information

Part Number	Operating Temperature	Package	Packing Method
KDT00030TR	40 to 195°C	ChipLED	Tape and Reel
KDT00030ATR	-40 to +85°C	ChipLED	Tape and Reel

Schematic



KDT00030, KDT00030A

Absolute Maximum Ratings

Stresses exceeding the absolute maximum ratings may damage the device. The device may not function or be operable above the recommended operating conditions and stressing the parts to these levels is not recommended. In addition, extended exposure to stresses above the recommended operating conditions may affect device reliability. The absolute maximum ratings are stress ratings only.

Symbol	Parameter	Min.	Max.	Unit
V _{CE}	Collector-Emitter Voltage	3	6	V
T _{OPR}	Operating Temperature	-40	+85	°C
T _{STG}	Storage Temperature	-40	+100	°C

Electrical Characteristics

Values are at T_A = 25°C and V_{CE} = 5.0 V, unless specified otherwise.

Symbol	Parameter	Conditions		Min.	Тур.	Max.	Units
I _L (1)	Light Current(1)	E _V = 100 lux ⁽¹⁾		7	10		μА
I _L (2)	Light Current(2)	E _V = 1000 lux ⁽¹⁾		200	230	B.	μА
I _L (3)	Light Current(3)	E _V = 1000 lux ⁽²⁾		950	1100	j n	μА
I _L (3) / I _L (2)	Light Current Ratio			7.	4.8		
I _{LEAK}	Dark Current	V _{CE} = 10 V, E _V = 0	KDT00030			100	nA
			KDT00030A			40	
Vo	Saturation Output Voltage	$V_{CC} = 5 \text{ V}, E_{V} = 1000 \text{ lux},$ $R_{L} = 75 \text{ k}\Omega$		4.5	4.6		٧
λ _P	Peak Sensitivity, Wavelength				630		nm

Notes:

- 1. White fluorescent light (color temperature = 6,500 K).
- 2. Illuminance by CIE standard illuminant-A / 2856K incandescent lamp.

Typical Performance Characteristics

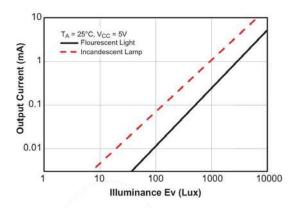


Figure 1. Illuminance vs. Output Photo Current

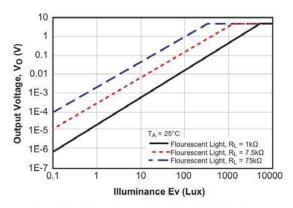


Figure 2. Illuminance vs. Output Voltage

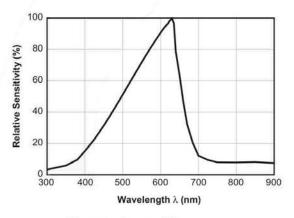
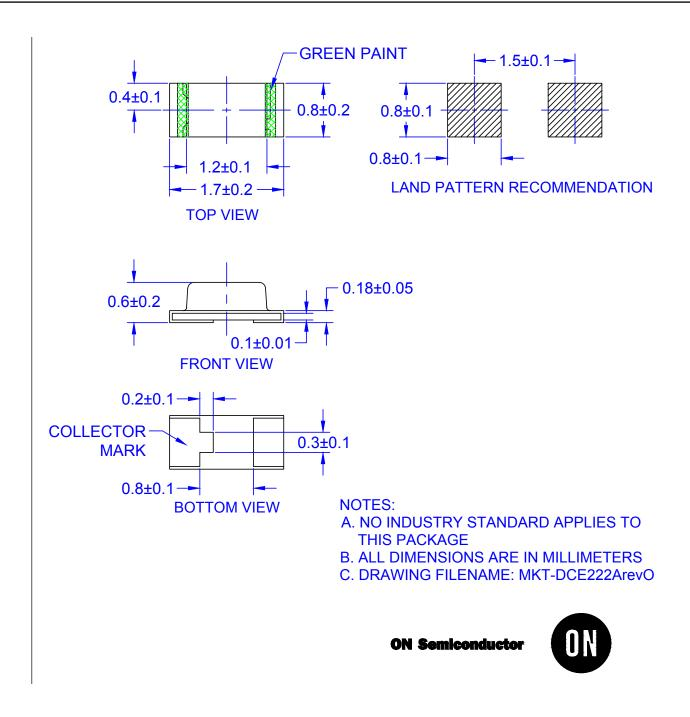
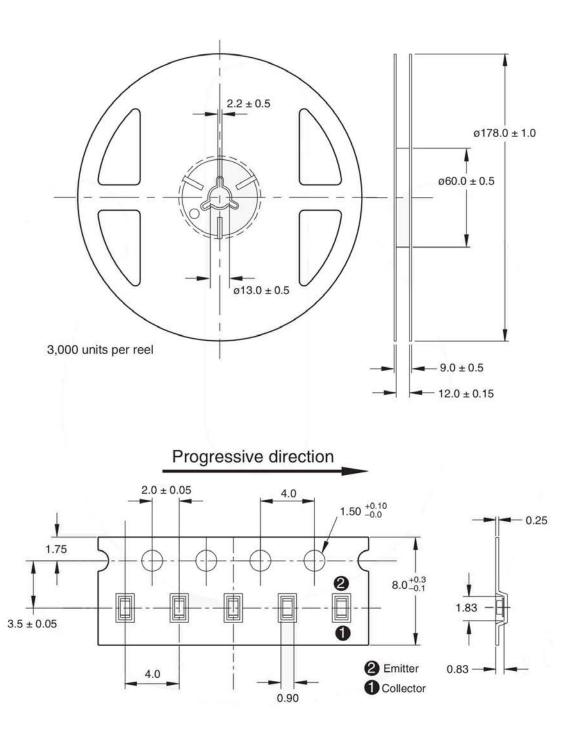


Figure 3. Spectral Response

Physical Dimensions



Tape and Reel Dimension



Note: Tolerances are ±0.1mm unless otherwise stated. All dimensions in mm.

ON Semiconductor and in are trademarks of Semiconductor Components Industries, LLC dba ON Semiconductor or its subsidiaries in the United States and/or other countries. ON Semiconductor owns the rights to a number of patents, trademarks, copyrights, trade secrets, and other intellectual property. A listing of ON Semiconductor's product/patent coverage may be accessed at www.onsemi.com/site/pdf/Patent-Marking.pdf. ON Semiconductor reserves the right to make changes without further notice to any products herein. ON Semiconductor makes no warranty, representation or guarantee regarding the suitability of its products for any particular purpose, nor does ON Semiconductor assume any liability arising out of the application or use of any product or circuit, and specifically disclaims any and all liability, including without limitation special, consequential or incidental damages. Buyer is responsible for its products and applications using ON Semiconductor products, including compliance with all laws, regulations and safety requirements or standards, regardless of any support or applications information provided by ON Semiconductor. "Typical" parameters which may be provided in ON Semiconductor data sheets and/or specifications can and do vary in different applications and actual performance may vary over time. All operating parameters, including "Typicals" must be validated for each customer application by customer's technical experts. ON Semiconductor does not convey any license under its patent rights nor the rights of others. ON Semiconductor products are not designed, intended, or authorized for use as a critical component in life support systems or any FDA Class 3 medical devices or medical devices with a same or similar classification in a foreign jurisdiction or any devices intended for implantation in the human body. Should Buyer purchase or use ON Semiconductor products for any such unintended or unauthorized application, Buyer shall indemnify and hol

PUBLICATION ORDERING INFORMATION

LITERATURE FULFILLMENT:

Literature Distribution Center for ON Semiconductor 19521 E. 32nd Pkwy, Aurora, Colorado 80011 USA Phone: 303-675-2175 or 800-344-3860 Toll Free USA/Canada Fax: 303-675-2176 or 800-344-3867 Toll Free USA/Canada Email: orderlit@onsemi.com N. American Technical Support: 800-282-9855 Toll Free USA/Canada Europe, Middle East and Africa Technical Support: Phone: 421 33 790 2910

Phone: 421 33 790 2910

Japan Customer Focus Center
Phone: 81–3–5817–1050

ON Semiconductor Website: www.onsemi.com

Order Literature: http://www.onsemi.com/orderlit

For additional information, please contact your local Sales Representative

X-ON Electronics

Largest Supplier of Electrical and Electronic Components

Click to view similar products for Phototransistors category:

Click to view products by ON Semiconductor manufacturer:

Other Similar products are found below:

LTR-5576D PT17-21B/L41/TR8 PT908-7B-F ASDL-6620-C22 OED-ST-8LR2 OED-STR44B90-TR SD5410-109 PT26-21C/CT PT15-21B-TR8 PT-IC-AC-3528-520 PT-IC-BC-3528-550 MHT153PTBT MHS153PTBT PT5529B/L2/H2-F PT91-21C/TR10 BP 103-3/4 BPX 38-3 BPY 62 KPS-3227SP1C L-53P3BT L-53P3C L-93DP3BT L-93DP3C LL-503PTC2E-1AD LL-S150PTC-1A LL-S150PTD-1A SFH 320 SFH 320-3 SFH 320 FA OP508FA TEMT1030 LTR-301 PGM5516-MP PGM5526-MP PGM5549 PGM5637D VTT7125H VEMT4700F-GS08 PT19-21B/L41/TR8 KP-2012P3C TEKT5400S SD1410-128L SFH 313 FA-3/4 SFH 313 FA-2/3 SFH 320-4-Z SFH 309 FA-5/6 PT4800FE000F SFH 309-5/6 SFH 3410-1/2-Z SFH 3410R