LA5779MP

Monolithic Linear IC

Separately-excited Step-down Switching Regulator (Variable Type)

Overview

The LA5779MP is a Separately-excited step-down switching regulator (variable type).

Functions

- High efficiency.
- Six external parts.
- Time-base generator (160kHz) incorporated.
- Current limiter incorporated.
- Thermal shutdown circuit incorporated.
- ON/OFF function.

Specifications

Absolute Maximum Ratings at $Ta = 25^{\circ}C$

Parameter	Symbol	Conditions	Ratings	Unit
Maximum Input voltage	V _{IN} max		30	V
Maximum Output current	I _O max		3	А
SW pin application reverse voltage	V _{SW}		-1	V
Allowable power dissipation	Pd max	Mounted on a substrate.*	3.9	W
Operating temperature	Topr		-30 to +125	°C
Storage temperature	Tstg		-40 to +150	°C

* Specified substrate : 76.1×114.3×1.6mm³ : Copper foil ratio 60% FR4

Stresses exceeding Maximum Ratings may damage the device. Maximum Ratings are stress ratings only. Functional operation above the Recommended Operating Conditions is not implied. Extended exposure to stresses above the Recommended Operating Conditions may affect device reliability.

Recommended Operating Conditions at $Ta = 25^{\circ}C$

Parameter	Symbol	Conditions	Ratings	Unit
Input voltage range	V _{IN}		4.5 to 28	V



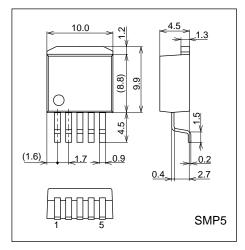
Electrical Characteristics at $Ta = 25^{\circ}C$, $V_{O} = 3.3V$

Parameter	Symbol	Conditions		Ratings		
			min	typ	max	Unit
Reference voltage	VOS	V _{IN} = 15V, I _O = 1.0A	1.20	1.23	1.26	V
Efficiency	η	$V_{IN} = 15V, I_{O} = 1.0A, Set V_{O} = 5V$		84		%
Switching frequency	f	V _{IN} = 15V, I _O = 1.0A	128	160	192	kHz
Switching frequency when short-circuit protection is active	fshort	V _{IN} = 15V, V _{OS} = 0V	15	30	45	kHz
Line regulation		V _{IN} = 8 to 20V, I _O = 1.0A		40	100	mV
Load regulation	∆V _O LOAD	V _{IN} = 15V, I _O = 0.5 to 1.5A		10	30	mV
Output voltage temperature coefficient	∆V _O /∆Ta	Designed target value. *		±0.5		mV/°C
Ripple attenuation factor	RREJ	f = 100 to 120Hz		45		dB
Output leak current	lOleak	V _{IN} = 15V, SW _{OUT} = -0.4V			50	μA
Current limiter operating voltage	۱ _S	V _{IN} = 15V	3.1			А
Operating current	IVIN	V _{IN} = 15V		5.6		mA
Standby current	ISTBY	V _{IN} = 15V, ENA = 5V		50	100	μA
ENA pin LOW voltage range	VENAL				0.6	V
ENA pin HIGH voltage range	V _{ENA} H		2.4		V _{IN}	V
Thermal shutdown operating temperature	TSD	Designed target value. *		165		°C
Thermal shutdown Hysteresis width	∆TSD	Designed target value. *		15		°C

* Design target value: No measurement made.

Package Dimensions

unit : mm (typ) 3275

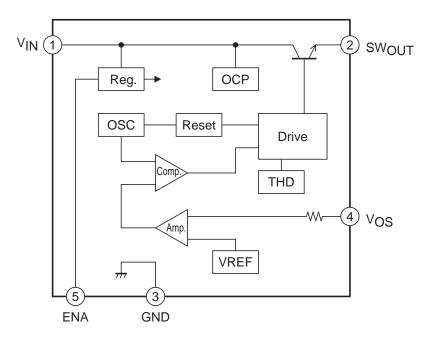


Pd max - Ta 4.5 Specified sbstrate: 76.1×114.3×1.6mm³ Allowable power dissipation, Pd max - W - Copper foil ratio 60% FR4 4.0 3.90 3.5 3.0 2.5 2.0 1.5 1.0 0.5 0-30-20 20 40 60 80 100 120 140 160 0 Ambient temperature, Ta - °C MSG06072

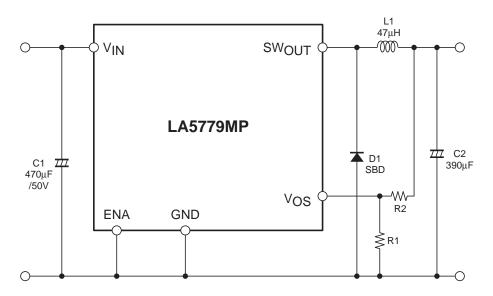
Pin Assignment

(1) $V_{\mbox{IN}}$ (2) $SW_{\mbox{OUT}}$ (3) GND (4) $V_{\mbox{OS}}$ (5) ENA

Block Diagram



Application Circuit Example



Description of Functional Settings

Calculation equation to set the output voltage

This IC controls the switching output so that the V_{OS} pin voltage becomes 1.23V (typ). The equation to set the output voltage is as follows:

$$V_O = \left(1 + \frac{R^2}{R^1}\right) \times 1.23V(typ)$$

The VOS pin has the inrush current of $1\mu A$ (typ). Therefore, the error becomes larger when R1 and R2 resistance values are large.

ON Semiconductor and the ON logo are registered trademarks of Semiconductor Components Industries, LLC (SCILLC). SCILLC owns the rights to a number of patents, trademarks, copyrights, trade secrets, and other intellectual property. A listing of SCILLC's product/patent coverage may be accessed at www.onsemi.com/site/pdf/Patent-Marking.pdf. SCILLC reserves the right to make changes without further notice to any products herein. SCILLC makes no warranty, representation or guarantee regarding the suitability of its products for any particular purpose, nor does SCILLC assume any liability arising out of the application or use of any product or circuit, and specifically disclaims any and all liability, including without limitation special, consequential or incidental damages. "Typical" parameters which may be provided in SCILLC data sheets and/or specifications can and do vary in different applications and actual performance may vary over time. All operating parameters, including "Typical" must be validated for each customer application by customer's technical experts. SCILLC does not convey any license under its patent rights nor the rights of others. SCILLC products are not designed, intended, or authorized for use as components in systems intended for surgical implant into the body, or other applications intended to support or sustain life, or for any other application in which the failure of the SCILLC product could create a situation where personal injury or death may occur. Should Buyer purchase or use SCILLC products for any such unintended or unauthorized application, Buyer shall indeminify and hold SCILLC and its officers, employees, subsidiaries, affiliates, and distributors harmless against all claims, costs, damages, and expenses, and reasonable attorney fees arising out of, directly or indirectly, any claim of personal injury or death associated with such unintended or unauthorized use, even if such claim alleges that SCILLC was negligent regarding the design or manufacture of the part. SCILLC is an Equa

X-ON Electronics

Largest Supplier of Electrical and Electronic Components

Click to view similar products for Switching Voltage Regulators category:

Click to view products by ON Semiconductor manufacturer:

Other Similar products are found below :

FAN53610AUC33X FAN53611AUC123X FAN48610BUC33X FAN48610BUC45X FAN48617UC50X R3 430464BB KE177614 MAX809TTR NCV891234MW50R2G NCP81103MNTXG NCP81203PMNTXG NCP81208MNTXG NCP81109GMNTXG SCY1751FCCT1G NCP81109JMNTXG AP3409ADNTR-G1 NCP81241MNTXG LTM8064IY LT8315EFE#TRPBF LTM4668AIY#PBF NCV1077CSTBT3G XCL207A123CR-G MPM54304GMN-0002 MPM54304GMN-0003 XDPE132G5CG000XUMA1 MP8757GL-P MIC23356YFT-TR LD8116CGL HG2269M/TR OB2269 XD3526 U6215A U6215B U6620S LTC3803ES6#TR LTC3803ES6#TRM LTC3412IFE LT1425IS MAX25203BATJA/VY+ MAX77874CEWM+ XC9236D08CER-G ISL95338IRTZ MP3416GJ-P BD9S201NUX-CE2 MP5461GC-Z MPQ4415AGQB-Z MPQ4590GS-Z MCP1603-330IMC MCP1642B-18IMC