ON Semiconductor

Is Now



To learn more about onsemi™, please visit our website at www.onsemi.com

onsemi and ONSEMI. and other names, marks, and brands are registered and/or common law trademarks of Semiconductor Components Industries, LLC dba "onsemi" or its affiliates and/or subsidiaries in the United States and/or other countries. onsemi owns the rights to a number of patents, trademarks, copyrights, trade secrets, and other intellectual property. A listing of onsemi product/patent coverage may be accessed at www.onsemi.com/site/pdf/Patent-Marking.pdf. onsemi reserves the right to make changes at any time to any products or information herein is provided "as-is" and onsemi makes no warranty, representation or guarantee regarding the accuracy of the information, product features, availability, functionality, or suitability of its products for any particular purpose, nor does onsemi assume any liability arising out of the application or use of any product or circuit, and specifically disclaims any and all liability, including without limitation special, consequential or incidental damages. Buyer is responsible for its products and applications using onsemi products, including compliance with all laws, regulations and safety requirements or standards, regardless of any support or applications information provided by onsemi. "Typical" parameters which may be provided in onsemi data sheets and/ or specifications can and do vary in different applications and actual performance may vary over time. All operating parameters, including "Typicals" must be validated for each customer application by customer's technical experts. onsemi does not convey any license under any of its intellectual property rights nor the rights of others. onsemi products are not designed, intended, or authorized for use as a critical component in life support systems or any FDA Class 3 medical devices or medical devices with a same or similar classification in a foreign jurisdiction or any devices intended for implantation in the human body. Should Buyer purchase or use onsemi products for any such unintended or unauthorized application,



ON Semiconductor®

QSE773Sidelooker Pin Photodiode

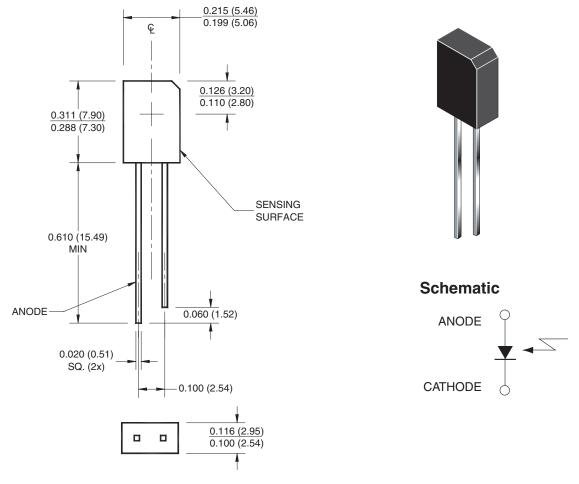
Features

- Daylight filter
- Sidelooker package
- Pin photodiode
- Wide reception angle, 120°
- Chip size = 0.107 sq. inches (2.71 sq. mm)

Description

The QSE773 is a plastic silicon pin photodiode in a sidelooker package.

Package Dimensions



Notes:

- 1. Dimensions for all drawings are in inches (mm).
- 2. Tolerance of ±0.010 (0.25) on all non-nominal dimensions unless otherwise specified.

Absolute Maximum Ratings (T_A = 25°C unless otherwise noted)

Stresses exceeding the absolute maximum ratings may damage the device. The device may not function or be operable above the recommended operating conditions and stressing the parts to these levels is not recommended. In addition, extended exposure to stresses above the recommended operating conditions may affect device reliability. The absolute maximum ratings are stress ratings only.

Symbol	Parameters	Value	Units
T _{OPR}	Operating Temperature	-40 to +85	°C
T _{STG}	Storage Temperature	-40 to +85	°C
T _{SOL-I}	Soldering Temperature (Iron) ⁽⁴⁾⁽⁵⁾⁽⁶⁾⁽⁷⁾	240 for 5 sec.	°C
T _{SOL-F}	Soldering Temperature (Flow) ⁽⁴⁾⁽⁵⁾⁽⁷⁾	260 for 10 sec	°C
V _R	Reverse Voltage	32	V
P _D	Power Dissipation ⁽³⁾	150	mW

Notes:

- 3. Derate power dissipation linearly 2.50mW/°C above 25°C.
- 4. RMA flux is recommended.
- 5. Methanol or Isopropyl alcohols are recommended as cleaning agents.
- 6. Soldering iron tip 1/16" (1.6 mm) from housing.
- 7. As long as leads are not under any stress or spring tension.

Electrical Characteristics (T_A = 25°C)

Symbol	Parameter	Test Conditions	Min.	Тур.	Max.	Units
V _R	Reverse Voltage	$I_R = 0.1 \text{mA}, E_e = 0 \text{mW/cm}^2$	32			V
I _{R(D)}	Dark Reverse Current	$V_R = 10 \text{ V}, E_e = 0 \text{mW/cm}^2$			30	nA
λ _{PK}	Peak Sensitivity	V _R = 5V		940		nm
Θ	Reception Angle at 1/2 Power			±60		0
I _{PH}	Photo Current ⁽⁸⁾	$E_e = 1.0 \text{mW/cm}^2$, $V_R = 5 \text{V}$	30			μΑ
I _{SC}	Short Circuit Current ⁽⁸⁾	$E_e = 1.0 \text{mW/cm}^2$		18		μΑ
С	Capacitance	V _R = 3V		25		pF
t _r	Rise Time	$V_R = 5V$, $R_L = 1k\Omega$		50		ns
t _f	Fall Time	$V_R = 5V$, $R_L = 1k\Omega$		50		ns

Notes:

- 8. Light source is an GaAs LED which has a peak emission wavelength of 940nm.
- 9. All measurements made under pulse conditions.

Typical Performance Curves

Fig. 1 Relative Spectral Sensitivity vs. Wavelength

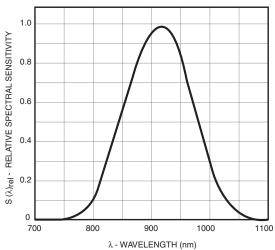


Fig. 2 Short Circuit Current vs. Irradiance

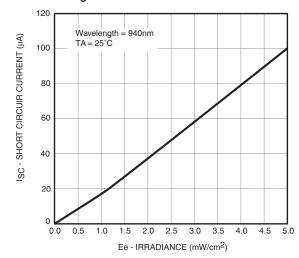


Fig. 3 Short Circuit Current vs. Temperature

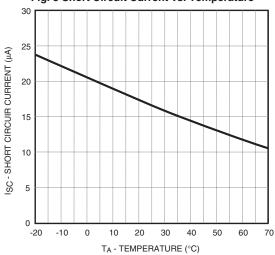


Fig. 4 Capacitance vs. Reverse Voltage

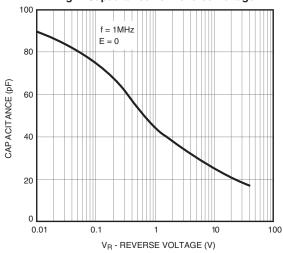


Fig. 5 Dark Current vs. Temperature

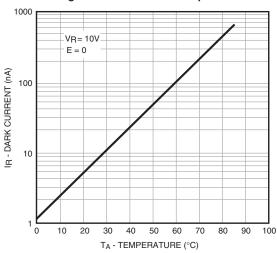
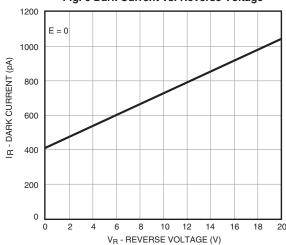


Fig. 6 Dark Current vs. Reverse Voltage



ON Semiconductor and in are trademarks of Semiconductor Components Industries, LLC dba ON Semiconductor or its subsidiaries in the United States and/or other countries. ON Semiconductor owns the rights to a number of patents, trademarks, copyrights, trade secrets, and other intellectual property. A listing of ON Semiconductor's product/patent coverage may be accessed at www.onsemi.com/site/pdf/Patent-Marking.pdf. ON Semiconductor reserves the right to make changes without further notice to any products herein. ON Semiconductor makes no warranty, representation or guarantee regarding the suitability of its products for any particular purpose, nor does ON Semiconductor assume any liability arising out of the application or use of any product or circuit, and specifically disclaims any and all liability, including without limitation special, consequential or incidental damages. Buyer is responsible for its products and applications using ON Semiconductor products, including compliance with all laws, regulations and safety requirements or standards, regardless of any support or applications information provided by ON Semiconductor. "Typical" parameters which may be provided in ON Semiconductor data sheets and/or specifications can and do vary in different applications and actual performance may vary over time. All operating parameters, including "Typicals" must be validated for each customer application by customer's technical experts. ON Semiconductor does not convey any license under its patent rights nor the rights of others. ON Semiconductor products are not designed, intended, or authorized for use as a critical component in life support systems or any FDA Class 3 medical devices or medical devices with a same or similar classification in a foreign jurisdiction or any devices intended for implantation in the human body. Should Buyer purchase or use ON Semiconductor products for any such unintended or unauthorized application, Buyer shall indemnify and hol

PUBLICATION ORDERING INFORMATION

LITERATURE FULFILLMENT:

Literature Distribution Center for ON Semiconductor 19521 E. 32nd Pkwy, Aurora, Colorado 80011 USA Phone: 303-675-2175 or 800-344-3860 Toll Free USA/Canada Fax: 303-675-2176 or 800-344-3867 Toll Free USA/Canada Email: orderlit@onsemi.com N. American Technical Support: 800-282-9855 Toll Free USA/Canada Europe, Middle East and Africa Technical Support: Phone: 421 33 790 2910

Phone: 421 33 790 2910

Japan Customer Focus Center
Phone: 81–3–5817–1050

ON Semiconductor Website: www.onsemi.com

Order Literature: http://www.onsemi.com/orderlit

For additional information, please contact your local Sales Representative

X-ON Electronics

Largest Supplier of Electrical and Electronic Components

Click to view similar products for Photodiodes category:

Click to view products by ON Semiconductor manufacturer:

Other Similar products are found below:

LTR-526AD OED-SP-7L LTR-536AB LTR-743DBM1-TA 67-21SYGC-S349-TR8 SFH 2200 A01 HFD3081-108-XBA BPW 34 S E9601
SFH 2713 SFH 2703 LTR-546AD BPV23FL BPW 34 FAS BPW 34 FS IG22X250S4I VTD205H VTD205KH VTP1220FBH VTP1232FH
VTP4085H SFH 2400 OP913WSL OPF794 PD70-01C/TR7 LTR-536AD VTP8651H VTD206KH VTB1013H BPV23NF OP905 LTR516AD BPW 34 FS-Z VTD34FH QSB34CGR SFH 2500 FA SFH 213 FA PD15-22C/TR8 VEMD5510C SFH 2200 VEMD5510CF
APS5130PD7C-P22 SAH230M SAH230M2 SAH500M2 BP 104 FS BPV22F-AS12 BPW 21 BPW 34 SR-Z BPX 65 HSDL-5400#011