RD0306T

Planar Ultrafast Rectifier Fast trr type, 3A, 600V, 50ns, TP/TP-FA

Features

- High breakdown voltage (VRRM=600V)
- Low noise at the time of reverse recovery
- Halogen free compliance

- Fast reverse recovery time
- Low forward voltage (VF max=1.5V)

Specifications

Absolute Maximum Ratings at Ta=25°C

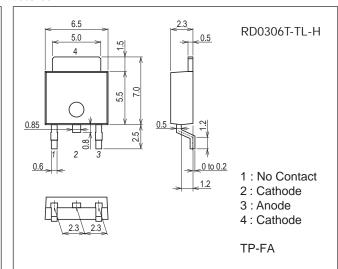
Parameter	Symbol	Conditions	Ratings	Unit
Repetitive Peak Reverse Voltage	VRRM		600	V
Average Output Current	lo		3	А
Surge Forward Current	IFSM	Sine wave 10ms, 1 cycle	40	А
Junction Temperature	Тј		150	°C
Storage Temperature	Tstg		-55 to +150	°C

Stresses exceeding Maximum Ratings may damage the device. Maximum Ratings are stress ratings only. Functional operation above the Recommended Operating Conditions is not implied. Extended exposure to stresses above the Recommended Operating Conditions may affect device reliability.

Package Dimensions unit : mm (typ) 7518-002

6.5 RD0306T-H 0.5 5.0 4 7.0 5.5 0.85 0.7 1.2 8.0 1.6 0.6 ٥ 5 1 : No Contact 2 : Cathode 3 : Anode 4 : Cathode ΤP

Package Dimensions unit : mm (typ) 7003-001



Product & Package Information

- Package : TP
- JEITA, JEDEC : SC-64, TO-251, SOT-553, DPAK
- Minimum Packing Quantity : 500 pcs./bag
- Package : TP-FA

• JEITA, JEDEC : SC-63, TO-252, SOT-428, DPAK

• Minimum Packing Quantity : 700 pcs./reel

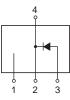
Marking (TP, TP-FA)



Packing Type (TP-FA) : TL

Electrical Connection





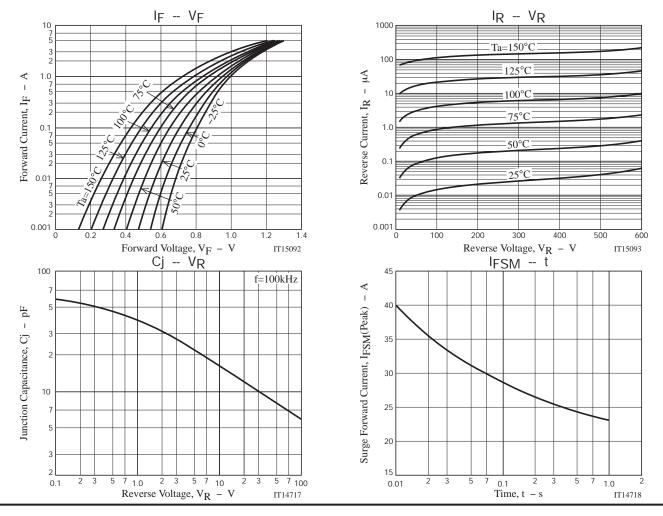


Electrical Characteristics at Ta=25°C

Parameter	Symbol Conditions		Ratings			- Unit	
Paralitieter	Symbol	Conditions		typ	max	Unit	
Reverse Voltage	VR	IR=1mA	600			V	
Forward Voltage	VF	IF=3A		1.2	1.5	V	
Reverse Current	IR	V _R =600V			10	μΑ	
Reverse Recovery Time	t _{rr} 1	IF=3A, di / dt=100A/µs		40	50	ns	
	t _{rr} 2	IF=0.5A, IR=1A		16		ns	
Thermal Resistance	Rth(j-c)	Junction -Case		6		°C / W	

Ordering Information

Device	Package	Shipping	memo
RD0306T-H	TP	500pcs./bag	Dh Free and helegen Free
RD0306T-TL-H	TP-FA	700pcs./reel	Pb Free and halogen Free



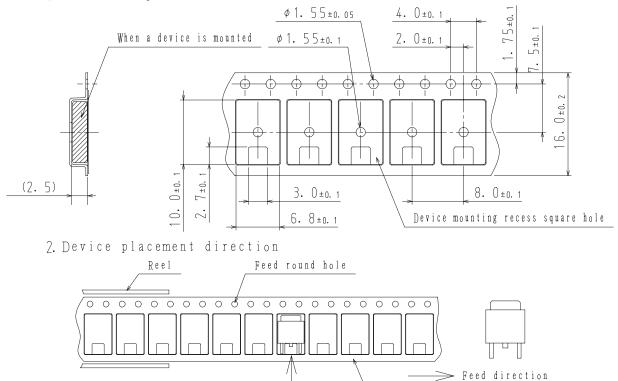
Taping Specification RD0306T-TL-H

Packing Format

Package Name Ca	Carrier Tape	device	num Numbe s contain		Packing format
	Туре	Reel	Inner box	Outer box	Inner BOX (C-1) Outer BOX (A-7)
TP-FA	ΤP	700	2,100	12,600	3 reels contained 6 inner boxes contained
					Dimensions:mm (external) Dimensions:mm (external)
					183×72×185 440×195×210
Packing metho	od Type LOT D Quan Orig Reel la	No. tity in	-> (17) -> (17) -> (10) (17) -> (17) (17) (17) (17) (17) (17) (17) (17)	(U I TYPE 0000 TUPE 0000 TUPE 0000 TUPE 000 TUPE 000 TUPE 000 TUPE 000 TUPE 000 TUPE 000 TUPE 0000 TUPE 00000 TUPE 0000 TUPE 00000 TUPE 0000 TUPE 0000 TUPE 0000	nner box label Outer box label nit:mm) It is a label at the time of factory shipments, Defense It is a label at the time of factory shipments, Defense It is a label at the time of factory shipments, Defense It is a label at the time of factory shipments, Defense It is a label at the time of factory shipments, Defense It is a label at the time of factory shipments, Defense It is a label at the time of factory shipments, Defense It is a label at the time of factory shipments, Defense It is a label at the time of factory shipments, Defense It is a label at the time of factory shipments, Defense It is a label at the time of factory shipments, Defense It is a label at the time of factory shipments, Defense It is a label at the time of factory shipments, Defense It is a label at the time of factory shipments, Defense It is a label at the time of factory shipments, Defense It is a label at the time of factory shipments, Defense It is a label at the time of factory shipments, Defense It is a label at the time of factory shipments, Defense It is label at the tim

Taping configuration

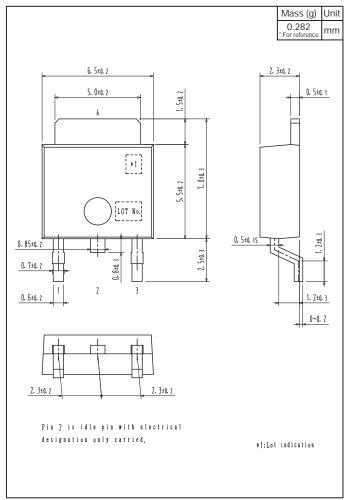
1. Carrier tape size (unit:mm)



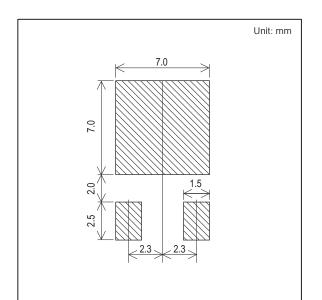
ΤL Those with one electrode terminal on the feed hole side TL

Carrier tape

Outline Drawing RD0306T-TL-H



Land Pattern Example



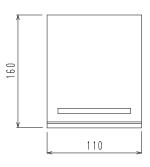
Bag Packing Specification RD0306T-H

<u>1. Packing Format</u>

Package Name		Maximum Number of devices contained (pcs)			
Bag		Inner box	Outer box		
TP		B-1	A-1	A-2	
	500	10,000	50,000	30,000	
		Packing format (Dimensions:mm (external))			
		Inner box	Outer	b o x	
		B-1	A-1	A-2	
4 4 5		4 4 5 × 2 2 5 × 5 5	470×250×300	470×250×190	

<u>2. Bag dimensions</u>





<u>4. Outer box label</u>

(unit:mm)

It is a label at the time of factory shipments, The form of a label may change in physical distribution process.

3. Bag	label, [nner	b o x	label
	(unit:mm)		

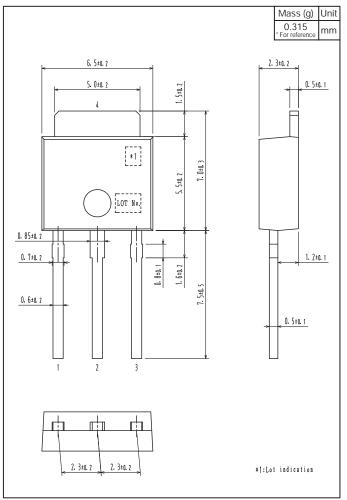
	69	
Turo No	(P) TYPE 000000000	
Type No. → LOT No. →	(P) TYPE 000000000 	
Quantity ->	(Q) QTY O, OOO (1) LEAD FREE *	4 J
Origin ->	(2) \$PECIAL 	V

NOTE (1) The LEAD FREE * description shows that the surface treatment of the terminal is lead free.

Label			JEITA Phase
LEAD	FREE	3	JEITA Phase 3A
LEAD	FREE	4	JEITA Phase 3

	TYPE CODE	*0000000000000*
	TYPE	000000000
0	QTY	0, 000 pcs (1) Lead free #
ω	LOT	00000000
	PACKAGE	00000000
	SPECIAL ASSEMBLY:	*Z0722005310C* **** (DIFFUSION:****)
		108
Γ		-

Outline Drawing RD0306T-H



ON Semiconductor and the ON logo are registered trademarks of Semiconductor Components Industries, LLC (SCILLC). SCILLC owns the rights to a number of patents, trademarks, copyrights, trade secrets, and other intellectual property. A listing of SCILLC's product/patent coverage may be accessed at www.onsemi.com/site/pdf/Patent-Marking.pdf. SCILLC reserves the right to make changes without further notice to any products herein. SCILLC makes no warranty, representation or guarantee regarding the suitability of its products for any particular purpose, nor does SCILLC assume any liability arising out of the application or use of any product or circuit, and specifically disclaims any and all liability, including without limitation special, consequential or incidental damages. "Typical" parameters which may be provided in SCILLC data sheets and/or specifications can and do vary in different applications and actual performance may vary over time. All operating parameters, including "Typical" must be validated for each customer application by customer's technical experts. SCILLC does not convey any license under its patent rights nor the rights of others. SCILLC products are not designed, intended, or authorized for use as components in systems intended for surgical implant into the body, or other applications intended to support or sustain life, or for any other application in which the failure of the SCILLC product could create a situation where personal injury or death may occur. Should Buyer purchase or use SCILLC products for any such unintended or unauthorized application, Buyer shall indemnify and hold SCILLC and its officers, employees, subsidiaries, affiliates, and distributors harmless against all claims, costs, damages, and expenses, and reasonable attorney fees arising out of, directly or indirectly, any claim of personal injury or death associated with such unintended or unauthorized use, even if such claim alleges that SCILLC was negligent regarding the design or manufacture of the part. SCILLC is an Equal

X-ON Electronics

Largest Supplier of Electrical and Electronic Components

Click to view similar products for Diodes - General Purpose, Power, Switching category:

Click to view products by ON Semiconductor manufacturer:

Other Similar products are found below :

RD0306T-H BAQ33-GS18 BAV17-TR BAV19-TR 1N3611 NTE156A NTE525 NTE571 NTE574 NTE5804 NTE5806 NTE6244 1SS181-TP 1SS193,LF 1SS400CST2RA SDAA13 SHN2D02FUTW1T1G LS4151GS08 1N4449 1N456A 1N4934-E3/73 1N914B 1N914BTR RFUH20TB3S BAS 28 E6327 BAV199-TP BAW56DWQ-7-F BAW75-TAP MM230L-CAA IDW40E65D1 JAN1N3600 LL4151-GS18 053684A SMMSD4148T3G 707803H NSVDAN222T1G SP000010217 ACDSW4448-HF CDSZC01100-HF BAV199E6433HTMA1 BAV70M3T5G SMBT2001T1G NTE5801 NTE5800 NTE5808 NTE6240 NTE6248 DLM10C-AT1 BAS28-7 BAW56HDW-13