# SVC704

# Varactor Diode Single Varactor Diode for VCO 16V, 50nA, CR=6.0, rs=0.8Ω, MCPH3

#### Features

- High capacitance ratio (VR=1.0 to 7.0V)
- Small-sized package
- Low series resistance

## **Specifications**

#### Absolute Maximum Ratings at Ta=25°C

Parameter	Symbol	Conditions	Ratings	Unit
Reverse Voltage	VR		16	V
Junction Temperature	Тј		150	°C
Storage Temperature	Tstg		-55 to +150	°C

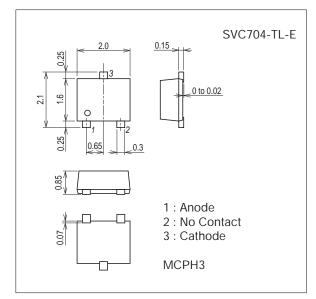
Stresses exceeding Maximum Ratings may damage the device. Maximum Ratings are stress ratings only. Functional operation above the Recommended Operating Conditions is not implied. Extended exposure to stresses above the Recommended Operating Conditions may affect device reliability.

• Package

• JEITA, JEDEC

#### Package Dimensions

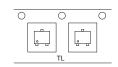
unit : mm (typ) 7019A-001



#### Product & Package Information

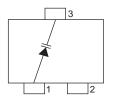
- : MCPH3
- : SC-70, SOT-323
- Minimum Packing Quantity : 3,000 pcs./reel

#### Packing Type : TL





**Electrical Connection** 





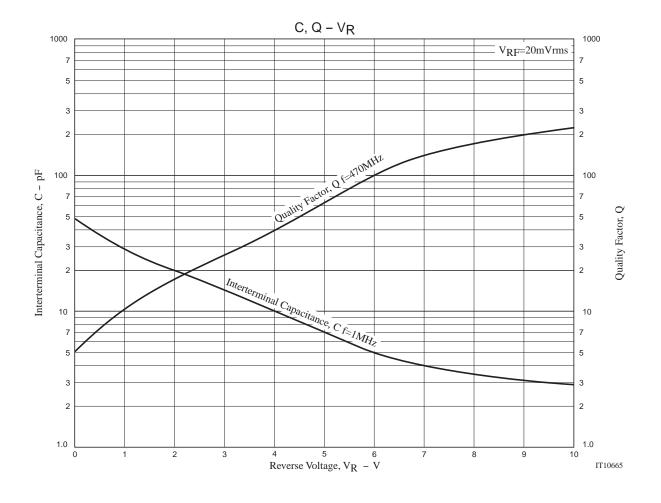
http://onsemi.com

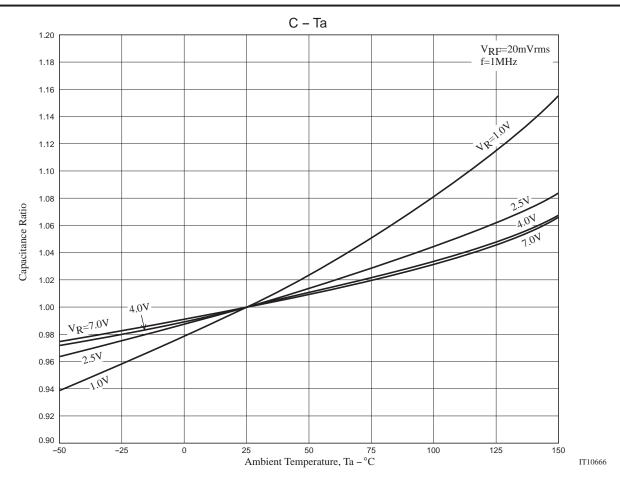
#### Electrical Characteristics at Ta=25°C

Parameter	Symbol	Conditions		Unit			
Parameter	Symbol	Conditions	min	typ	max	Unit	
Breakdown Voltage	V(BR)R	IR=10μA	16			V	
Reverse Current	IR	V <sub>R</sub> =10V			50	nA	
	C1.0V	V <sub>R</sub> =1.0V, f=1MHz	26.0		30.0	pF	
Interterminal Capacitance*	C7.0V	V <sub>R</sub> =7.0V, f=1MHz	3.4		4.6	pF	
Series Resistance	rs	VR=1.0V, f=470MHz			0.8	Ω	
Capacitance Ratio	CR	C1.0V / C7.0V	6.0				

### Ordering Information

Device	Package	Shipping	memo		
SVC704-TL-E	I MCPH3		Pb Free		





#### Taping Specification SVC704-TL-E

1. Packing Format

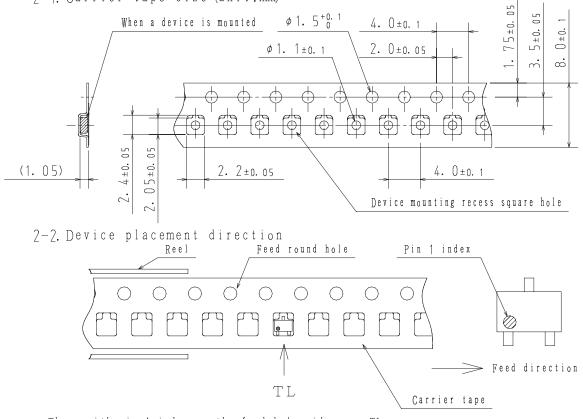
Package Name	Carrier Tape	Maximun Number of devices contained (pcs)			Packing format			
	Туре	Reel	Inner box	Outer box	Inner BOX (C-1)			Outer BOX (A-7)
МСРНЗ	МСРНЗ	3,000	15,000	90,000	5 ree	els containe	ed	6 inner boxes contained
					Dime	nsions:mm (	external)	Dimensions:mm (external)
					18	$3 \times 72 \times$	185	440×195×210
<u>R</u> eel label, Inner box label <u>Outer box label</u>								
Packing met	thod			(u 1	nit:r	nm)	The fo	a label at the time of factory shipments. rm of a label may change in physical bution process.
0	>		<	ť	69	>	<	108
	Type LOT Quan Orig Reel la	No. tity in						TYPE CODE III IIIIIIIIIIIIIIIIIIIIIIIIIIIIIIIII
				eatment	of the	terminal i	is lead f	
				Label LEAD FRH			Phase hase 3A	
					-	0.0.1.1.1		

LEAD FREE 4

JEITA Phase 3

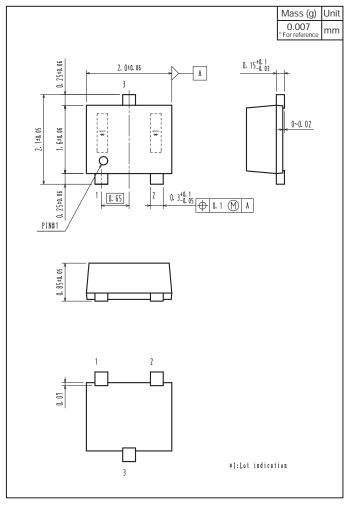
## 2. Taping configuration

2-1. Carrier tape size (unit:mm)

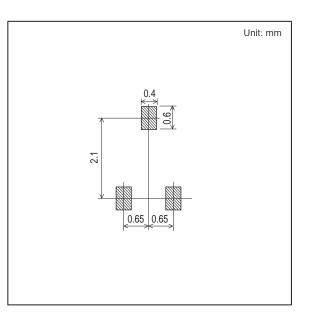


Those with pin 1 index on the feed hole side  $\cdots \cdots TL$ 

#### Outline Drawing SVC704-TL-E



#### Land Pattern Example



SVC704

ON Semiconductor and the ON logo are registered trademarks of Semiconductor Components Industries, LLC (SCILLC). SCILLC owns the rights to a number of patents, trademarks, copyrights, trade secrets, and other intellectual property. A listing of SCILLC's product/patent coverage may be accessed at www.onsemi.com/site/pdf/Patent-Marking.pdf. SCILLC reserves the right to make changes without further notice to any products herein. SCILLC makes no warranty, representation or guarantee regarding the suitability of its products for any particular purpose, nor does SCILLC assume any liability arising out of the application or use of any product or circuit, and specifically disclaims any and all liability, including without limitation special, consequential or incidental damages. "Typical" parameters which may be provided in SCILLC data sheets and/or specifications can and do vary in different applications and actual performance may vary over time. All operating parameters, including "Typical" must be validated for each customer application by customer's technical experts. SCILLC does not convey any license under its patent rights nor the rights of others. SCILLC products are not designed, intended, or authorized for use as components in systems intended for surgical implant into the body, or other applications intended to support or use SCILLC products for any other application, Buyer shall indemnify and hold SCILLC and its officers, employees, subsidiaries, affiliates, and distributors harmless against all claims, costs, damages, and expenses, and reasonable attorney fees arising out of, directly or indirectly, any claim of personal injury or death associated with such unintended or unauthorized use, even if such claim alleges that SCILLC was negligent regarding the design or manufacture of the part. SCILLC is an Equal Opportunity/Affirmative Action Employer. This literature is subject to all applicable copyright laws and is not for resale in any manner.

# **X-ON Electronics**

Largest Supplier of Electrical and Electronic Components

Click to view similar products for Varactor Diodes category:

Click to view products by ON Semiconductor manufacturer:

Other Similar products are found below :

MA46H201-1056 MAVR-001330-12790T MVAM108 SMV1233-079 SVC704-TL-E SVC710-TL-E 1SV324TPH3F MAVR-000083-0287AT MAVR-044769-12790T SVC270-TL-E RKV501KJ#R1 MA46H204-1056 MA46H202-1088 MA46H202-1056 MA46H203-1088 MA46H203-1056 MA46H120 MA46H070-1056 SMV1275-079LF SVC272-TL-E GC2510-17 MAVR-044769-02870T MGV1252208052X MAVR-001350-12790T SMV1251-040LF MAVR-000409-0287FT MX1977 KVX2301-23-0 KVX3901A-23-4 KVX1501-23-0 KVX2132-23-0 KVX38S2-23-0 KVX3901A-23-0 KVX2122-23-0 MPV2100-206 KVX2001-23-0 GC1213-23-0 GC15006-152 MA46603-276 SMVA1253-079LF MGV125-08-0805-2 MAVR-000079-0287FT MA46H072-1056 MA46H071-1056 MAVR-000120-12030P BB844E6327HTSA1 BB535E7904HTSA1 BBY5303WE6327HTSA1 BBY5802VH6327XTSA1 BBY6602VH6327XTSA1