

www.optifuse.com

(619) 593-5050

Application:

Wide variety of electronic equipment

Product Features:

Very low resistance. Very high hold current, Solid State,

Radial-leaded product ideal for up to 16V / 30V.

Operating temperatures up to 125°C

Operation Current: 500mA~15A

Maximum Voltage: 16V / 30V

Temperature Range: -40°C to 125°C

Agency Standards and Listings:







Electrical Characteristics (23°C)

				Typical	pical Resistance Tolerance			
Part	Current	Current	To Trip	Current	Voltage	Power	RMIN	R1max
Number	I _H , A	I _T , A	at 5xI _H , S	I _{MAX} , A	V _{MAX} , Vdc	Pd, W	Ω	Ω
RS30HT-050	0.5	0.9	2.5	40	30	0.9	0.4800	1.1000
RS30HT-070	0.7	1.4	3.2	40	30	1.4	0.3000	0.8000
RS30HT-100	1.0	1.8	5.2	40	30	1.4	0.1800	0.4300
RS16HT-200	2.0	3.8	3.0	100	16	1.4	0.0450	0.1100
RS16HT-300	3.0	6.0	5.0	100	16	3.0	0.0330	0.0790
RS16HT-400	4.0	7.0	5.0	100	16	3.3	0.0240	0.0600
RS16HT-450	4.5	7.8	3.0	100	16	3.6	0.0220	0.0540
RS16HT-550	5.5	10.0	6.0	100	16	3.5	0.0150	0.0370
RS16HT-600	6.0	10.8	5.0	100	16	4.1	0.0130	0.0320
RS16HT-650	6.5	12.0	5.5	100	16	4.3	0.0110	0.0260
RS16HT-700	7.0	13.0	7.0	100	16	4.0	0.0100	0.0250
RS16HT-750	7.5	13.1	7.0	100	16	4.5	0.0094	0.0220
RS16HT-800	8.0	15.0	8.0	100	16	4.2	0.0080	0.0200
RS16HT-900	9.0	16.5	10.0	100	16	5.0	0.0074	0.0170
RS16HT-1000	10.0	18.5	9.0	100	16	5.3	0.0062	0.0150
RS16HT-1100	11.0	20.0	11.0	100	16	5.5	0.0055	0.0130
RS16HT-1300	13.0	24.0	13.0	100	16	6.9	0.0041	0.0100
RS16HT-1400	14.0	27.0	13.0	100	16	6.9	0.0030	0.0090
RS16HT-1500	15.0	28.0	20.0	100	16	7.0	0.0032	0.0092

 I_H = Hold Current – Maximum current at which the device will not trip at 23°C still air.

 I_T = Trip Current – Minimum current at which the device will always trip at 23°C still air.

 V_{MAX} = Maximum voltage device can withstand without damage at it's rated current.

I_{MAX} = Maximum fault current device can withstand without damage at rated voltage (V max).

Pd = Maximum power dissipated from device when in the tripped state in 23°C still air environment.

 $\mathbf{R}_{\mathbf{MIN}}$ = Minimum device resistance at 23°C.

 $R1_{MAX}$ = Maximum device resistance at 23°C, 1 hour after tripping.

Note: All specifications subject to change without notice.

Rev C 09/2015 - Page: 1/4



www.optifuse.com

(619) 593-5050

Physical Specifications:

Lead Material: Tin plated copper, 24AWG, 20 AWG, 18 AWG. **Soldering Characteristics:** MIL-STD-202, method 208E.

Insulating Coating: Flame retardant epoxy, meet UL-94V-0 requirement.

RS16HT/RS30HT Product Dimensions (millimeters)

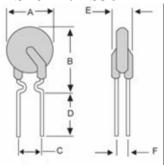


Figure 1 Lead Size :24AWG Ф0.51 mm Diameter

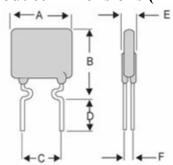


Figure 2 Lead Size :24AWG Ф0.51 mm Diameter

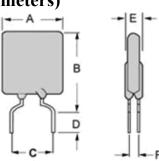


Figure 3 <u>Lead Size : 20AWG</u> Φ 0.81 mm Diameter

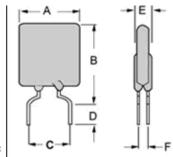


Figure 4
Lead Size : 18AWG

Ф 1.00 mm Diameter

	ı		I		Į		
Part Number	Figure	A B		C	D	E	F
		Maximum	Maximum	Typical	Minimum	Maximum	Typical
RS30HT-050	1	7.4	12.7	5.1	7.6	3.0	1.2
RS30HT-070	2	6.9	10.8	5.1	7.6	3.0	1.2
RS30HT-100	1	9.7	13.6	5.1	7.6	3.0	1.2
RS16HT-200	1	9.4	14.4	5.1	7.6	3.0	1.2
RS16HT-300	3	8.8	13.8	5.1	7.6	3.0	1.2
RS16HT-400	3	10.0	15.0	5.1	7.6	3.0	1.2
RS16HT-450	3	10.4	15.6	5.1	7.6	3.0	1.2
RS16HT-550	3	11.2	18.9	5.1	7.6	3.0	1.2
RS16HT-600	3	11.2	21.0	5.1	7.6	3.0	1.2
RS16HT-650	3	12.7	22.2	5.1	7.6	3.0	1.2
RS16HT-700	3	14.0	21.9	5.1	7.6	3.0	1.2
RS16HT-750	3	14.0	23.5	5.1	7.6	3.0	1.2
RS16HT-800	3	16.5	22.5	5.1	7.6	3.0	1.2
RS16HT-900	3	16.5	25.7	5.1	7.6	3.0	1.2
RS16HT-1000	3	17.5	26.5	10.2	7.6	3.0	1.2
RS16HT-1100	3	21.0	26.1	10.2	7.6	3.0	1.2
RS16HT-1300	4	23.5	28.7	10.2	7.6	3.6	1.4
RS16HT-1400	4	23.5	28.7	10.2	7.6	3.6	1.4
RS16HT-1500	4	23.5	28.7	10.2	7.6	3.6	1.4

Note: All specifications subject to change without notice.

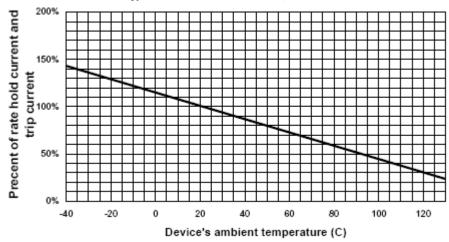
Rev C 09/2015 - Page: 2/4



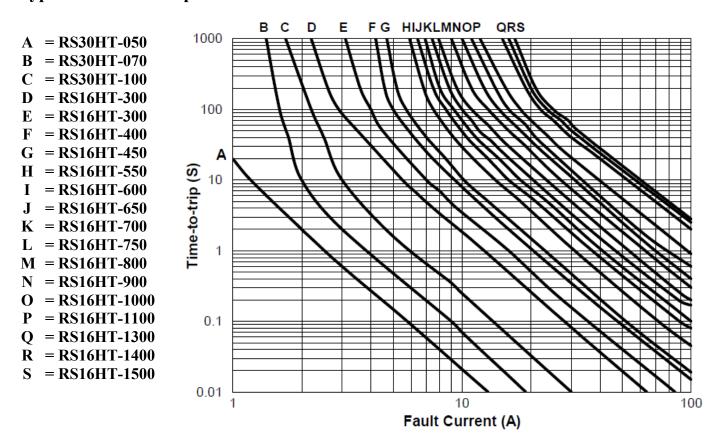
www.optifuse.com

(619) 593-5050

Thermal Derating Curve – RS16HT, RS30HT Series



Typical Time-To-Trip at 23°C



Note: All specifications subject to change without notice.

Rev C 09/2015 - Page: 3/4



www.optifuse.com

(619) 593-5050

Standard Package

Part Number	Pcs/Bag	Reel/Tape
RS30HT-050	500	2.5K
RS30HT-070	500	2.5K
RS30HT-100	500	2.5K
RS16HT-200	500	2.5K
RS16HT-300	500	2.5K
RS16HT-400	300	2.5K
RS16HT-450	300	1.5K
RS16HT-550	300	1.5K
RS16HT-600	200	1.5K
RS16HT-650	200	
RS16HT-700	200	
RS16HT-750	100	
RS16HT-800	100	
RS16HT-900	100	
RS16HT-1000	100	
RS16HT-1100	100	
RS16HT-1300	100	
RS16HT-1400	100	
RS16HT-1500	100	

Warning:



⁻Operation beyond the specified maximum ratings or improper use may result in damage and possible electrical arcing and/or flame.

Note: All specifications subject to change without notice.

Rev C 09/2015 - Page: 4/4

⁻PPTC device are intended for occasional overcurrent protection. Application for repeated overcurrent condition and/or prolonged trip are not anticipated.

⁻Avoid contact of PPTC device with chemical solvent. Prolonged contact will damage the device performance.

X-ON Electronics

Largest Supplier of Electrical and Electronic Components

Click to view similar products for Optifuse manufacturer:

Other Similar products are found below:

FSC-3.5A TSA-250MA BLR-304 BLR-504 BLC-05-GTA BLR-I-504 BLM-304 CBW57-EL4-10A FPK-10A FPK-1A FPK-30A LPM-08 LPX-23B-08R-LOOP FPK-12A FPK-15A FPK-20A FPK-25A FPK-2A FPK-3A FPK-4A FPK-5A FPK-6A FPK-7A FPK-8A FPK-R-1.5A FPK-R-15A FPK-R-1A FPK-R-20A FPK-R-25A FPK-R-2A FPK-R-30A FPK-R-3A FPK-R-4A FPK-R-5A FPK-R-6A FPK-R-8A PMG-KB-01-Q2S LPM-01B-12R ACB-12-V-50A LPR-13C-10R ACBP4-PM-5A BLR-306 ACB-12-V-30A CBW57-EL4-5A CBW57-PS-10A-5X CBW57-PS-10A-5X CBW57-PS-3A-1X CBW28-1A