RJ45 Plug Latch Guard

specifications

The RJ45 plug latch guard with a pull tab shall protect and prevent the accidental removal of RJ45 plugs installed in high density areas such as switches, servers and high density patch panels by securing the latch on the plugs. The plug latch guard shall include a "pull tab" for easy access and removal. It shall be compatible with but not limited to Panduit Cat 5e and Cat 6 UTP modular plugs.



technical information

Dimensions:	2.0" (49.89mm) L x .5" (13.84) W x .5" (13.84) W	
Operating temperature:	-10° C to 60° C (14° F to 140° F)	
Storage temperature:	-40° C to 70° C (-40° F to 158° F)	
Material:	Polypropylene (PP); UL94V0 rated (milky white color)	
RoHS compliance:	Compliant	

key features and benefits

Pull tab	Patent-pending feature that allows easy removal of the guard from the plug without disconnecting the plug
Visible status lights	The innovative design allows visibility of status lights or any informa- tion etched on the servers, jack modules and plugs
Keys not required	This product does not require a key for removal, saving time while still preventing accidental removal
Multiple installation options	Can be mounted in two different ways based on usage and preference
Latch Protection	Prevents unintended latch disengagement on adjacent patch cords
Multiple Colors	Available in three colors: Milky White, Red and Yellow. Red can be used to indicate "Do Not Touch" and Yellow to indicate "Proceed with caution"

applications a structure of the structur

RJ45 Plug Latch Guard has an innovative (patent pending) design which prevents the loss of network connectivity/data due to the accidental disconnection of plugs in high density spaces around switches, servers, and patch panels. Access to these high density places pose a challenge and may result in disconnection of neighboring patch cords by becoming disturbed and or jostled. The RJ45 Plug Latch Guard includes a pull tab and a main body which is designed to protect patch cords by wrapping around the plug and securing it in place when installed. Patch cords can only be detached after the latch guard is removed by pulling on the tab which is easily accessible. This user-friendly product allows easy installation and removal of the guard from the plug thus saving time and money.



www.panduit.com





RJ45 Plug Latch Guard

RJ45 Plug Latch Guard			
RJ45 Plug Latch Guard (pkg. of 10): RJ45 Plug Latch Guard	PLGUARD-X [‡]		
(pkg. of 100):	PLGUARD-C [‡]		
Compatible Products the RJ45 Plug Latch	s for use with Guard:		
TX6™ PLUS Modular	Plug		
24 AWG, Unshielded: 28 AWG, Unshielded: 30 AWG, Unshielded:	SP688-C SP628-C SP630-C		
TX5e™ Cat 5e Modula	ar Plug		
24 AWG, Unshielded: 28 AWG, Unshielded: 30 AWG, Unshielded:	MP588-† MP528-† MP530-†		
TX6A™ 10Gig™ Cat 6,	A Patch Cords		
26 AWG, Unshielded: 28 AWG,	UTP6ASD^**		
Unshielded (feet):	UTP28X^**		
28 AWG, Unshielded (meter):	UTP28X^M**		
TX6 [™] PLUS Cat 6 UT	P Patch Cords		
24 AWG,CM (feet): 24 AWG,CM (meter): 24 AWG,LSZH (meter): 28 AWG (feet): 28 AWG (meter):	UTPSP^**Y UTPSP^M**Y UTPSPL^M**Y UTP28SP^** UTP28SP^M**		
TX5e™ Cat 5e UTP Pa	atch Cords		
24 AWG,CM (feet): 24 AWG,CM (meter): 24 AWG,LSZH (meter): 28 AWG (feet): 28 AWG (meter):	UTPCH^**Y UTPCH^M**Y UTPCHL^M**Y UTP28CH^** UTP28CH^M**		
For additional colors, ac RD (Red) or YL (Yellow). PLGUARDRD-X (-C) for PLGUARDYL-X (-C) for Y † Package quantiles include -X for 10 -L for 50	Red or ⁄ellow		

-L for 50 -C for 100

-M for 1000.

^ - Foot lengths

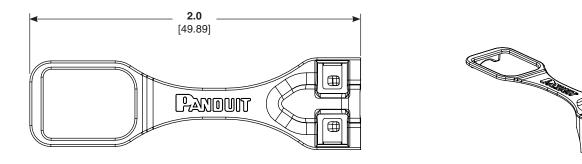
** - Standard colors

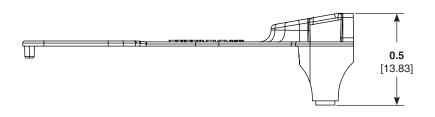
Contact customer service or visit www.panduit. com for available standard module colors and/or patch cord colors and lengths.

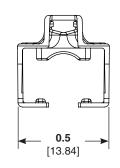
NOTE: Not recommended for 24 AWG Cat 6A Patch Cords - UTP6A^** and STP patch cords and plugs.

RJ45 Plug Latch Guard

RJ45 Plug Latch Guard (dimensions)







WORLDWIDE SUBSIDIARIES AND SALES OFFICES

PANDUIT CANADA Markham, Ontario cs-cdn@panduit.com Phone: 800.777.3300

PANDUIT EUROPE LTD. London, UK cs-emea@panduit.com Phone: 44.20.8601.7200 PANDUIT SINGAPORE PTE. LTD. **Republic of Singapore** cs-ap@panduit.com Phone: 65.6305.7575

PANDUIT JAPAN Tokyo, Japan cs-japan@panduit.com Phone: 81.3.6863.6000

PANDUIT LATIN AMERICA Guadalajara, Mexico cs-la@panduit.com Phone: 52.33.3777.6000

PANDUIT AUSTRALIA PTY. LTD. Victoria, Australia cs-aus@panduit.com Phone: 61.3.9794.9020

For a copy of Panduit product warranties, log on to www.panduit.com/warranty

For more information



Contact Customer Service by email: cs@panduit.com or by phone: 800.777.3300

© 2015 Panduit Corp. ALL RIGHTS RESERVED. COSP385--WW-ENG 8/2015

X-ON Electronics

Largest Supplier of Electrical and Electronic Components

Click to view similar products for Modular Connectors / Ethernet Connectors category:

Click to view products by Panduit manufacturer:

Other Similar products are found below :

 8949-H88/06BLKA/SN
 74441-0010/BKN
 MP1010RX-1000
 MP44RX-1000
 PHP-6P6C-5
 GAX-3-66
 GAX-8-62
 GDCX-PA-66-50
 GDCX-PA-66-50
 GDCX-PA-66-50
 GDCX-PA-66-50
 GDCX-PA-66
 GDLX-N-66
 GDLX-S-66
 GDLX-S-88K
 GDTX-S-88-50
 GDX-PA-1010
 GLX-N

 1010M-BLK
 GLX-S-88M-BLK
 GMX-N-1010
 GMX-S-1010
 GMX-S-66
 GMX-SMT4-N-88
 GPX-2-64
 GSGX-N-2-88
 GSGX-N-4-88

 GSX-NS2-88-3.05
 GSX-NS2-88-3.05-50
 GSX-NS-88-3.05-50
 PT-108A-8C-UL
 PT-J951-8C
 PTS-J531-8CS-50UL
 1-1775629-2
 A-2014-0-4

 GWLX-S-88-GR
 GWLX-S9-88-YG
 DC-1021-8-WH-6
 1300530003
 1324640-4
 RJ11FTVC2G
 RJFTVX2SA1G
 132764-001

 1413235
 MP88X-1000
 MPS88RX-5000
 E5288-S000K3-L
 E5908-15A242-L
 155302-001
 AX100653