# 2 Post and 4 Post Rack Standoff Brackets



### specifications

The 2 and 4 post standoff brackets shall be made of steel and will allow front offset mounting of 19" EIA horizontal managers, and equipment in a standard 2 or 4 post rack. The offset depths will be optimized to allow proper utilization of the PatchRunner™ High Capacity Vertical Manager's finger spacing in each of the available rack mounting positions for the vertical manager.



### technical information

Rack compatibility:	All Panduit 2 or 4 post racks
Rack standoff depth:	RSB1A: 1.6" front offset for PatchRunner™ High Capacity Vertical Cable Manager mounted in fully back extended position on rack RSB1B: 2.9" front offset for PatchRunner™ High Capacity Vertical Cable Manager mounted in standard mounting position on rack RSB1C: 5.3" front offset for PatchRunner™ High Capacity Vertical Cable Manager mounted in fully forward extended position on rack
Installation:	The standoff brackets are attached to both the left and right equipment rail at the same RU.
Material:	16 gage steel, black powder coat finish

# key features and benefits

Specifically designed for equipment and horizontal managers	Positions equipment and horizontal managers at the proper depth with regard to the vertical manager fingers to allow maximum finger space utilization
Designed to work with Panduit vertical cable managers	Designed to work with the PatchRunner™ High Capacity Vertical Cable Managers at each of the available installation depths
Improves aesthetics of the cable management system	Positions doors of the vertical and horizontal managers at the same depth on the rack, increasing system aesthetics
Through hole allow easy installation	Through holes in brackets allow easy installation to rack without interfering with equipment above or below the bracket installation RU

# applications

Deep finger vertical managers require that horizontal managers and strain relief products are installed at the proper depth to be effective. Panduit rack standoff brackets for 2 and 4 post racks allows increased flexibility for rack and cable management systems by allowing proper front standoff positioning of equipment or horizontal managers and strain relief products. Three depths were designed to match the mounting locations of

the PatchRunner™ High Capacity Vertical Cable Manager and provide the proper rack standoff clearance for horizontal managers, equipment, and strain relief products. Other applications include using the standoff brackets in conjunction with 1, 2, 4, or 8 RU metal blanking panels as a way to protect power or communications cables that extend outside the rack.

#### Rack Standoff Brackets

1.6" front offset:	RSB1A
2.9" front offset:	RSB1B
5.3" front offset:	RSB1C

#### PatchRunner™ High Capacity Vertical Cable Managers

Dual-sided	
6" wide:	PEV6*
3" wide:	PEV8*
10" wide:	PEV10*
12" wide:	PEV12*

Single-sided 6" wide: PEVF6\* 8" wide: PEVF8\* 10" wide: PEVF10\* 12" wide: PEVF12\*

**Optional Dual Hinged Doors** 

6" wide: PED6\*B1 8" wide: PED8\*B1 10" wide: PED10\*B1 12" wide: PED12\*B1

# NetManager™ High Capacity Horizontal Cable Managers

is itoticana icai	
1 RU manager:	NM1
2 RU manager:	NM2
3 RU manager:	NM3
4 RU manager:	NM4
19" front only	

1 RU manager: NMF1 2 RU manager: NMF2 3 RU manager: NMF3 4 RU manager: NMF4

#### 2 Post Racks

threaded rail. numbered up: 45 RU: R2P R2P96 52 RU: 42 RU: R2P79 24 RU: R2P48

6" Channel rack #12-24 threaded rail.

3" Channel racks #12-24

numbered up: 45 RU:

R2P6S 52 RU: R2P6S96

#### 4 Post Racks

7' version 30" depth threaded rail #12-24: R4P\* Cage nut rail: R4PCN\*

R4P23\*

RP23CN

7' version 23" depth threaded rail #12-24: Cage nut rail:

7' version 36" depth threaded rails #12-24: R4P36\* RP36CN\*

Cage nut rail:

7' version 42" depth R4P42\* threaded rails #12-24: R4P42CN\* Cage nut rail:

#### Rack Filler Panels

1 RU: DPFP1 2 RU: DPFP2 4 RU: DPFP4 8 RU: DPFP8

# 2 Post and 4 Post Rack Standoff Brackets

# applications



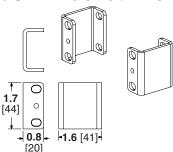
Used in conjunction with a 1, 2, 4, or 8 RU rack filler panel, the standoff brackets can be used to create a barrier to protect protruding power cords or cables.



Used to position horizontal cable managers at the proper depth, the standoff brackets provide the proper rack standoff clearance for the horizontal cable managers.

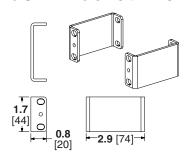
# RSB1A: 1 RU Rack Standoff Bracket 1.6"D from Rack





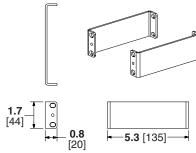
### RSB1B: 1 RU Rack Standoff Bracket 2.9"D from Rack





# RSB1C: 1 RU Rack Standoff Bracket 5.3"D from Rack





Dimensions are in inches. [Dimensions in brackets are metric]

#### WORLDWIDE SUBSIDIARIES AND SALES OFFICES

PANDUIT CANADA Markham, Ontario cs-cdn@panduit.com Phone: 800.777.3300 PANDUIT EUROPE LTD. London, UK cs-emea@panduit.com Phone: 44.20.8601.7200 PANDUIT SINGAPORE PTE. LTD. Republic of Singapore cs-ap@panduit.com Phone: 65.6305.7575 PANDUIT JAPAN Tokyo, Japan cs-japan@panduit.com Phone: 81.3.6863.6000 PANDUIT LATIN AMERICA Guadalajara, Mexico cs-la@panduit.com Phone: 52.33.3777.6000 PANDUIT AUSTRALIA PTY. LTD. Victoria, Australia cs-aus@panduit.com Phone: 61.3.9794.9020

For a copy of Panduit product warranties, log on to www.panduit.com/warranty

For more information

Visit us at www.panduit.com

Contact Customer Service by email: cs@panduit.com or by phone: 800.777.3300 ©2016 Panduit Corp. ALL RIGHTS RESERVED. **RKSP121--WW-ENG** Replaces WW-RKSP85 12/9//2016



# **X-ON Electronics**

Largest Supplier of Electrical and Electronic Components

Click to view similar products for Mounting Fixings category:

Click to view products by Panduit manufacturer:

Other Similar products are found below:

5912235-1 REV - 5912235-2 007541 627 M3783-7001 71-074914-006 71-146610-6H 71-441549-19S 75-69211-3P 75-69214-6P 75-69220-27S 75-69224-5S 7717-8DAP 85047GULPT 85048GBESR FPK-02-R10 PMS27488-001-01 1-18023-0 H-118-2 D83999/20WC8SN DB1 1302030464 DC31-14W19PN DC31-14W19PW DC32-18W32SN DC36-18-32SW DC36-18-32SX DC37-14-19PW DC37-22-21PX 1302010957 1302263564 1302340393 1404-0016-78 14540 149331-9811 1561-60 1566 1566 17542 BR16A HS5659MB98PN NT20SATT01 201C5058-01-201 REV E 22594-8 KBB-141 89078GBESR 915060 SF4011-60101 97-CS-50 1671