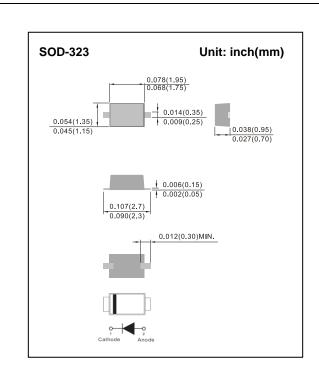


## Mechanical Data

- Case: SOD-323, plasticTerminals: Solder plated, solderable per MIL-STD-750, Method 2026
- Polarity: Color band denotes cathode end
- Approx. Weight: 0.00014 ounces, 0.0041 grams





#### Maximum Ratings ( $T_A=25^{\circ}C$ unless otherwise noted)

PARAMETER		SYMBOL	VALUE	UNIT
Marking code		-	A2	-
Reverse voltage		VR	75	V
Maximum dc blocking voltage		VDC	75	V
Peak reverse voltage		Vrm	100	V
RMS voltage		Vrms	50	V
Maximum average forward current at TA=25°C		IF(AV)	200	mA
0.001msPeak forward surge current10ms1s		IFSM	4 1.5 0.5	А
Power dissipation derate above 25°C		PD	250	mW
Maximum forward voltage		VF	0.715@1mA 0.855@10mA 1@50mA 1.25@150mA	V
Maximum dc reverse current at rated dc blocking voltage		IR	0.025@20V 2.5@75V	μΑ
Junction capacitance Measured at 1MHz and applied V <sub>R</sub> =0V		Сл	1.5	pF
Maximum reverse recovery time	(Note 3)	Trr	4	ns
Typical thermal resistance	(Note 1) (Note 2) (Note 4) (Note 4)	Reja Reja Rejc Rejl	500 650 280 400	°C/W
Operating and storage temperature ran	ge	TJ, TSTG	-55 to +150	°C

Note : 1. Mounted on a FR4, single-sided copper, with 50 x 15mm PCB.

2. Mounted on a FR4, single-sided copper, with mini pad.

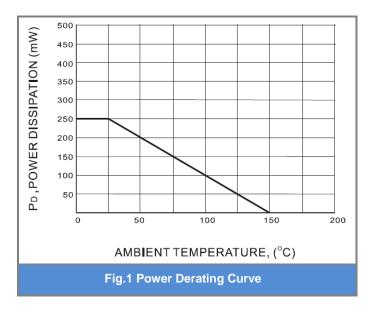
3. From IF=10mA to IR=1mA, VR=6Volts, RL=100 $\Omega$ .

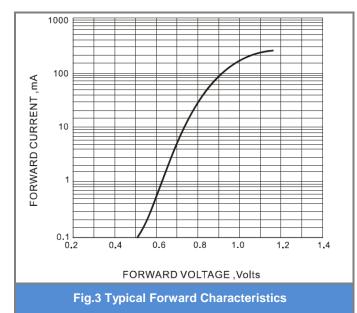
4. Mounted on a FR-4 PCB, single-sided copper, mini pad, with 100cm<sup>2</sup> copper pad area.

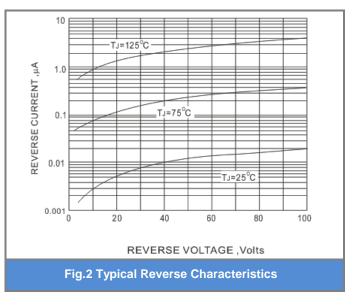




#### TYPICAL CHARACTERISTIC CURVES





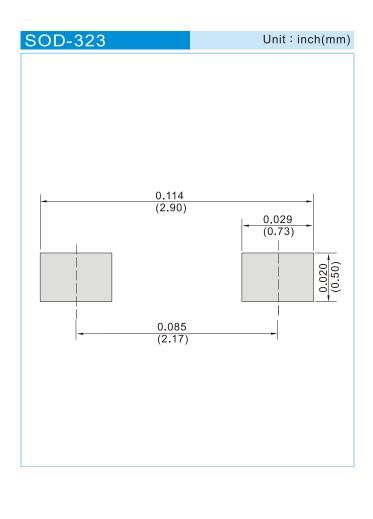




### Part No Packing Code Version

Part No Packing Code	Package Type	Packing Type	Marking	Version
1N4148WS_R1_00001	SOD-323	5K pcs / 7" reel	A2	Halogen free
1N4148WS_R2_00001	SOD-323	12K pcs / 13" reel	A2	Halogen free

#### **Mounting Pad Layout**







### Disclaimer

- Reproducing and modifying information of the document is prohibited without permission from Panjit International Inc..
- Panjit International Inc. reserves the rights to make changes of the content herein the document anytime without notification. Please refer to our website for the latest document.
- Panjit International Inc. disclaims any and all liability arising out of the application or use of any product including damages incidentally and consequentially occurred.
- Panjit International Inc. does not assume any and all implied warranties, including warranties of fitness for particular purpose, noninfringement and merchantability.
- Applications shown on the herein document are examples of standard use and operation. Customers are responsible in comprehending the suitable use in particular applications. Panjit International Inc. makes no representation or warranty that such applications will be suitable for the specified use without further testing or modification.
- The products shown herein are not designed and authorized for equipments requiring high level of reliability or relating to human life and for any applications concerning life-saving or life-sustaining, such as medical instruments, transportation equipment, aerospace machinery et cetera. Customers using or selling these products for use in such applications do so at their own risk and agree to fully indemnify Panjit International Inc. for any damages resulting from such improper use or sale.
- Since Panjit uses lot number as the tracking base, please provide the lot number for tracking when complaining.



## **X-ON Electronics**

Largest Supplier of Electrical and Electronic Components

Click to view similar products for Diodes - General Purpose, Power, Switching category:

Click to view products by Panjit manufacturer:

Other Similar products are found below :

053684A 057245E 10A10 10A10 10A10-F 10A10G 10A6 1641 1A4 1A5 1A6 1A7 1A7 1A7 1A7A 1N3064TR 1N3070 1N3070TR 1N3493R-SGS 1N3595 1N3595TR 1N3600 TR 1N4001 1N4001 1N4001 1N4001F 1N4001G 1N4001W 1N4002 1N4002A 1N4002G 1N4002TR 1N4002W 1N4003 1N4003A 1N4003TR 1N4003W 1N4004 1N4004 1N4004 1N4004F 1N4004G 1N4004RLG 1N4004W 1N4005 1N4005A 1N4006 1N4006W 1N4007 1N4007