



MINI SURFACE MOUNT GLASS PASSIVATED SINGLE-PHASE BRIDGE RECTIFIER

VOLTAGE 100 to 1000Volt CURRENT 0.8 Ampere

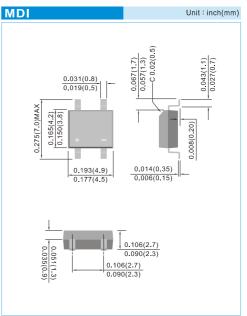
Recongnized File # E111753

FEATURES

- Plastic material used carries Underwriters Laboratory recognition 94V-O
- Low leakage
- · Ideal for printed circuit board
- Exceeds environmental standards of MIL-S-19500
- Lead free in compliance with EU RoHS 2.0

MECHANICAL DATA

- Case: Reliable low cost construction utilizing molded plastic technique results in inexpensive product
- Terminals: Lead solderable per MIL-STD-750, Method 2026
- · Polarity: Polarity symbols molded or marking on body
- Weight: 0.0044 ounce, 0.1268 gram



MAXIMUM RATINGS AND ELECTRICAL CHARACTERISTICS

Ratings at 25°C ambient temperature unless otherwise specified. Single phase, half wave, 60Hz, Resistive or inductive load. For capacitive load, derate current by 20%

PARAMETER	SYMBOL	B1S	B2S	B4S	B6S	B8S	B10S	UNITS
Maximum Recurrent Peak Reverse Voltage	V _{RRM}	100	200	400	600	800	1000	٧
Maximum RMS Bridge Input Voltage	V _{RMS}	70	140	280	420	560	700	V
Maximum DC Blocking Voltage	V _R	100	200	400	600	800	1000	V
Maximum Average Forward Current T _A =55°C T _A =25°C	I _{F(AV)}	0.5 0.8				А		
Peak Forward Surge Current : 8.3ms single half sine-wave superimposed on rated load	I _{FSM}	35						А
Power Dissipation at Ta=25°C	Po	1.4					W	
I ² t Rating For Fusing (t<8.35ms)	I²t	5.083					A ² S	
Maximum Forward Voltage Drop per Bridge Element at 0.5A		1.0					V	
Maximum DC Reverse Current at Rated DC $T_J=25^{\circ}C$ Blocking Voltage $T_J=125^{\circ}C$	I _R	5 500					μΑ	
Typical Junction Capacitance (Note 1)	CJ			2	5			pF
Typical Thermal Resistance (Note 2)	$R_{_{ heta JA}}$ $R_{_{ heta JL}}$	85 20				°C / W		
Operating Junction and Storage Temperature Range		-55 to +150					°C	

NOTES

- 1. Measured at 1MHz and applied reverse voltage of 4 Volts.
- 2. Thermal resistance from junction to ambient mounted on 5cmX6cm P.C.B. with minimum copper pads.





RATING AND CHARACTERISTIC CURVES

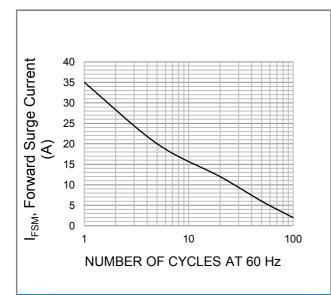


Fig. 1 MAXIMUM NON-REPETITIVE SURGE CURRENT

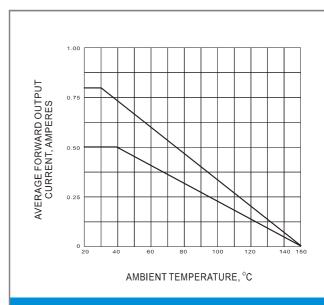
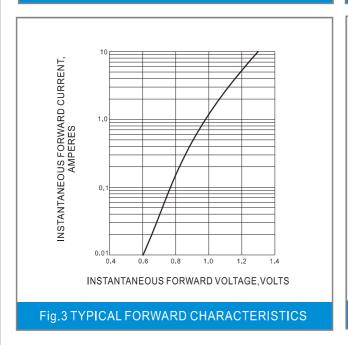


Fig.2 DERATING CURVE FOR OUTPUT RECTIFIED CURRENT



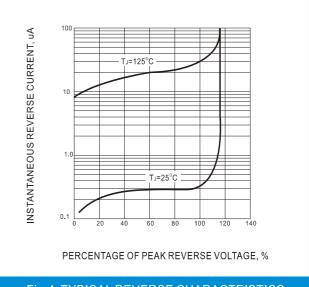
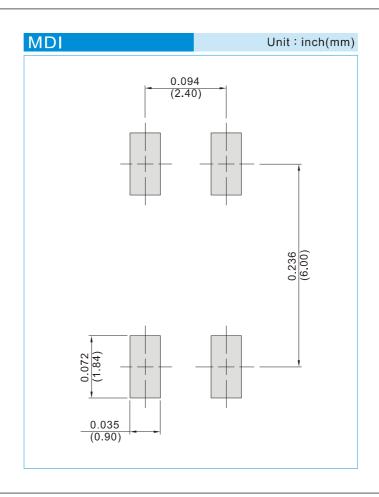


Fig.4 TYPICAL REVERSE CHARACTEISTICS





MOUNTING PAD LAYOUT



ORDER INFORMATION

• Packing information

T/R - 3K per 13" plastic Reel





Part No_packing code_Version

B1S_R2_00001 B1S_R2_10001

For example:



Packing Code XX				Version Code XXXXX				
Packing type	1 st Code	Packing size code	2 nd Code	HF or RoHS	1 st Code	2 nd ~5 th Code		
Tape and Ammunition Box (T/B)	A	N/A	0	HF	0	serial number		
Tape and Reel (T/R)	R	7"	1	RoHS	1	serial number		
Bulk Packing (B/P)	В	13"	2					
Tube Packing (T/P)	Т	26mm	X					
Tape and Reel (Right Oriented) (TRR)	S	52mm	Y					
Tape and Reel (Left Oriented) (TRL)	L	PANASERT T/B CATHODE UP (PBCU)	U					
FORMING	F	PANASERT T/B CATHODE DOWN (PBCD)	D					





Disclaimer

- Reproducing and modifying information of the document is prohibited without permission from Panjit International Inc..
- Panjit International Inc. reserves the rights to make changes of the content herein the document anytime without notification. Please refer to our website for the latest document.
- Panjit International Inc. disclaims any and all liability arising out of the application or use of any product including damages incidentally and consequentially occurred.
- Panjit International Inc. does not assume any and all implied warranties, including warranties
 of fitness for particular purpose, non-infringement and merchantability.
- Applications shown on the herein document are examples of standard use and operation.
 Customers are responsible in comprehending the suitable use in particular applications.
 Panjit International Inc. makes no representation or warranty that such applications will be suitable for the specified use without further testing or modification.
- The products shown herein are not designed and authorized for equipments requiring high level of reliability or relating to human life and for any applications concerning life-saving or life-sustaining, such as medical instruments, transportation equipment, aerospace machinery et cetera. Customers using or selling these products for use in such applications do so at their own risk and agree to fully indemnify Panjit International Inc. for any damages resulting from such improper use or sale.
- Since Panjit uses lot number as the tracking base, please provide the lot number for tracking when complaining.

X-ON Electronics

Largest Supplier of Electrical and Electronic Components

Click to view similar products for Bridge Rectifiers category:

Click to view products by Panjit manufacturer:

Other Similar products are found below:

MB2510 MB252 MB356G MB358G GBJ1504-BP GBU15J-BP GBU15K-BP GBU4A-BP GBU6B-E3/45 GSIB680-E3/45 DB101-BP DF01 DF10SA-E345 BU1508-E3/45 KBPC50-10S RS405GL-BP G5SBA60-E3/51 GBU10J-BP GBU6M GBU8D-BP GBU8J-BP 2KBB10 36MB140A TB102M MB1510 MB258 MB6M-G MB86 TL401G MDA920A2 TU602 TU810 MP501W-BP MP502-BP BR101-BP BR84DTP204 BU2008-E3/51 KBPC10/15/2501WP KBPC25-02 DF06SA-E345 DF1510S VS-40MT160PAPBF GBL02-E3/45 GBU4G-BP GBJ2506-BP GBU6B-E3/51 GSIB15A80-E3/45 DB104-BP TB354 70MT160KPBF