



#### **Surface Mount Schottky Barrier Rectifier**

Voltage 40 V Current 2 A

#### **Features**

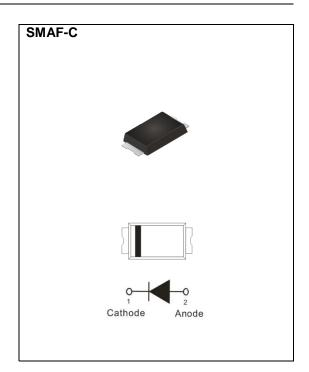
- Low power loss, high efficiency
- High surge current capability
- AEC-Q101 qualified
- Lead free in compliance with EU RoHS 2.0
- Green molding compound as per IEC 61249 standard

#### **Mechanical Data**

• Case : SMAF-C plastic

• Terminals : Solderable per MIL-STD-750, Method 2026

• Approx. Weight: 0.0012 ounces, 0.034 grams



## **Maximum Ratings and Thermal Characteristics** (T<sub>A</sub> = 25°C unless otherwise noted)

PARAMETER	SYMBOL	LIMIT	UNITS
Maximum Recurrent Peak Reverse Voltage	$V_{RRM}$	40	V
Maximum RMS Voltage	V <sub>RMS</sub>	28	V
Maximum DC Blocking Voltage	V <sub>DC</sub>	40	V
Maximum Average Forward Rectified Current	I <sub>F(AV)</sub>	2	Α
Peak Forward Surge Current : 8.3 ms Single Half Sine- Wave Superimposed On Rated Load	I <sub>FSM</sub>	50	А
Typical Junction Capacitance  Measured at 1 MHz And Applied $V_R = 4V$	CJ	98	pF
(Note 1)	$R_{\theta JA}$	150	
Typical Thermal Resistance (Note 2)	$R_{\theta JA}$	83	°C/W
(Note 2)	$R_{ heta JL}$	20	
Operating Junction Temperature Range	TJ	-55 to +150	°C
Storage Temperature Range	T <sub>STG</sub>	-55 to +150	°C





### **Electrical Characteristics** (T<sub>A</sub> = 25°C unless otherwise noted)

PARAMETER	SYMBOL	TEST CONDITION	MIN.	TYP.	MAX.	UNITS
Forward Voltage	VF	I <sub>F</sub> = 0.5 A, T <sub>J</sub> = 25 °C	-	0.32	ı	V
		I <sub>F</sub> = 2 A, T <sub>J</sub> = 25 °C	-	•	0.5	
		I <sub>F</sub> = 0.5 A, T <sub>J</sub> = 125 °C	-	0.26	ı	
		I <sub>F</sub> = 2 A, T <sub>J</sub> = 125 °C	-	0.41	ı	
Reverse Current <sup>(Note 3)</sup>	l <sub>R</sub>	V <sub>R</sub> = 32 V, T <sub>J</sub> = 25 °C	-	12	-	- uA
		V <sub>R</sub> = 40 V, T <sub>J</sub> = 25 °C	-	-	100	
		V <sub>R</sub> = 40 V, T <sub>J</sub> = 125 °C	-	12	ı	mA

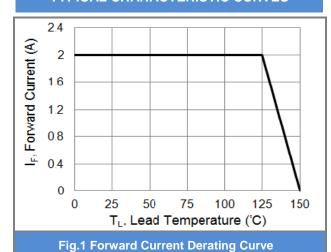
#### NOTES:

- 1. Mounted on a FR4 PCB, single-sided copper, standard footprint
- 2. Mounted on a FR4 PCB, single-sided copper, with 48 cm² copper pad area
- 3. Short duration pulse test used to minimize self-heating effect



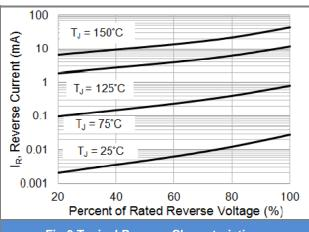


#### **TYPICAL CHARACTERISTIC CURVES**



1000 (b) 100 (c) 100 (d) 100 (

Fig.2 Typical Junction Capacitance



**Fig.3 Typical Reverse Characteristics** 

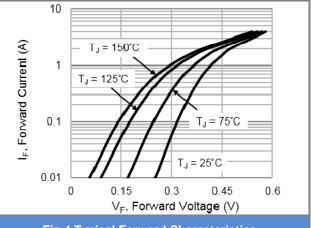
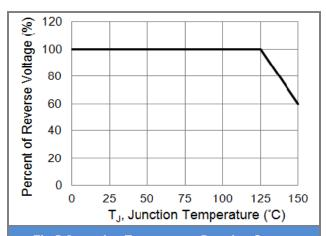


Fig.4 Typical Forward Characteristics



**Fig.5 Operating Temperature Derating Curve** 

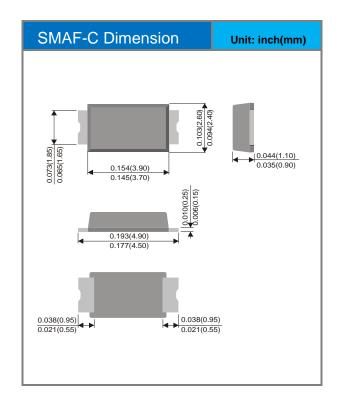


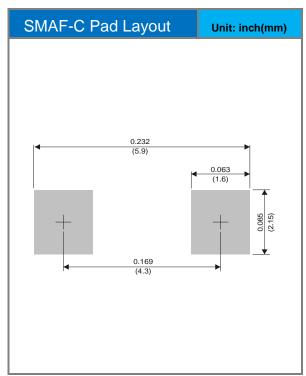


### Part No. Packing Code Version

Part No. Packing Code	Package Type	Packing Type	Marking	Version
SB24AFC-AU_R1_000A1	SMAF-C	3K pcs / 7" reel	SB24	Halogen free

### **Packaging Information & Mounting Pad Layout**









#### Disclaimer

- Reproducing and modifying information of the document is prohibited without permission from Panjit International Inc..
- Panjit International Inc. reserves the rights to make changes of the content herein the document anytime without notification. Please refer to our website for the latest document.
- Panjit International Inc. disclaims any and all liability arising out of the application or use of any product including damages incidentally and consequentially occurred.
- Panjit International Inc. does not assume any and all implied warranties, including warranties of fitness for particular purpose, non-infringement and merchantability.
- Applications shown on the herein document are examples of standard use and operation. Customers are
  responsible in comprehending the suitable use in particular applications. Panjit International Inc. makes no
  representation or warranty that such applications will be suitable for the specified use without further testing or
  modification.
- The products shown herein are not designed and authorized for equipments relating to human life and for any applications concerning life-saving or life-sustaining, such as medical instruments, aerospace machinery et cetera. Customers using or selling these products for use in such applications do so at their own risk and agree to fully indemnify Panjit International Inc. for any damages resulting from such improper use or sale.
- Since Panjit uses lot number as the tracking base, please provide the lot number for tracking when complaining.

### **X-ON Electronics**

Largest Supplier of Electrical and Electronic Components

Click to view similar products for Schottky Diodes & Rectifiers category:

Click to view products by Panjit manufacturer:

Other Similar products are found below:

MA4E2039 D1FH3-5063 MBR0530L-TP MBR10100CT-BP MBR1545CT MMBD301M3T5G RB160M-50TR RB551V-30

BAS16E6433HTMA1 BAT 54-02LRH E6327 NSR05F40QNXT5G JANS1N6640 SB07-03C-TB-H SB1003M3-TL-W SK310-T SK32A-LTP SK34B-TP SS3003CH-TL-E GA01SHT18 CRS10I30A(TE85L,QM MA4E2501L-1290 MBRB30H30CT-1G SB007-03C-TB-E SK32A-TP SK33B-TP SK38B-TP NRVBM120LT1G NTE505 NTSB30U100CT-1G SS15E-TP ACDBA1100LR-HF ACDBA1200-HF ACDBA140-HF ACDBA2100-HF ACDBA3100-HF CDBQC0530L-HF CDBQC0240LR-HF ACDBA260LR-HF ACDBA1100-HF SK310B-TP MA4E2502L-1246 MA4E2502H-1246 NRVBM120ET1G NSR01L30MXT5G SB560 PMAD1108-LF SD103ATW-TP 1N5819T-G PDS1040Q-13 MBR3060FCTe3/TU