



SBT20150LFCT

ULTRA LOW VF SCHOTTKY RECTIFIER

VOLTAGE

CURRENT 20 Ampere

FEATURES

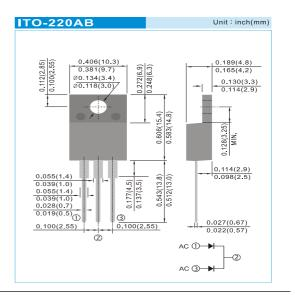
• Ultra low forward voltage drop, low power loss

150 Volt

- High efficiency operation
- Lead free in compliance with EU RoHS 2011/65/EU directive
- Green molding compound as per IEC61249 Std. . (Halogen Free)

MECHANICAL DATA

- Case : ITO-220AB, Plastic
- Terminals : Solderable per MIL-STD-750, Method 2026
- Weight : 0.056 ounces, 1.6 grams.



MAXIMUM RATINGS(TA=25°C unless otherwise noted)

PARAMETER		SYMBOL	VALUE	UNIT
Maximum repetitive peak reverse voltage		Vrrm	150	V
Maximum rms voltage		Vrms	105	V
Maximum dc blocking voltage		VR	150	V
Maximum average forward rectified current	per device per diode	I F(AV)	20 10	А
Peak forward surge current : 8.3ms single half sine-wave superimposed on rated load		I FSM	150	А
Typical thermal resistance	(Note 1)	Rejc	9	°C/W
Operating junction temperature range		TJ	-55 to + 150	°C
Storage temperature range		Тѕтс	-55 to + 150	°C

Note : 1. Device mounted on a infinite heatsink.

ELECTRICAL CHARACTERISTICS(TA=25°C unless otherwise noted)

PARAMETER	SYMBOL	TEST CONDITIONS		MIN.	TYP.	MAX.	UNIT
Breakdown voltage per diode	Vbr	I R=0.5mA	TJ=25°C	150	-	-	V
Instantaneous forward voltage per diode	Vf	I F=1A I F=5A I F=10A I F=1A	TJ=25℃	- -	0.54 0.72 0.8 0.44	- - 0.85	v
		I F=TA I F=5A	TJ=125℃	-	0.44 0.59	-	V
Reverse current per diode		Vr=105V	TJ=25℃	-	1.5	-	μΑ
	l r	Vr=150V	TJ=25°C TJ=125°C	-	- 3	40	μA mA

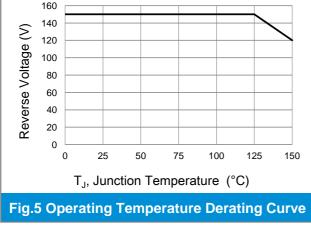




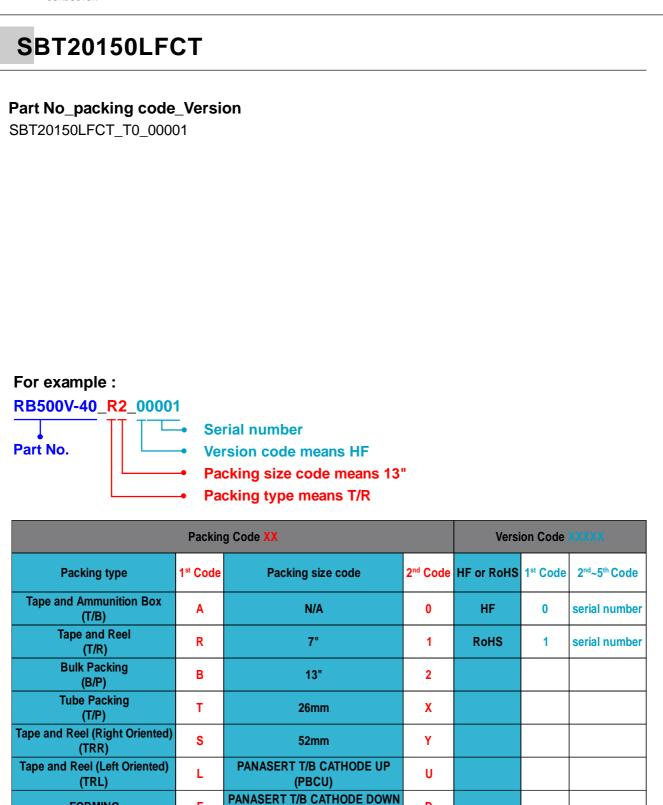
100

1.5

SBT20150LFCT 12.5 1000 C_J, Junction Capacitance (pF) I_F, Forward Current (A) 10 100 7.5 5 10 2.5 per diode per diode 0 1 50 150 75 100 125 0 25 10 V_R, Reverse Bias Voltage (V) T_C, Case Temperature (°C) **Fig.1 Forward Current Derating Curve Fig.2 Typical Junction Capacitance** 10 100 Reverse Current (mA) I_F, Forward Current (A) T_J = 150°C 1 T₁= 125°C T₁ = 150°C 10 T_J = 125°C 0.1 T.I = 75°C 1 T_J = 75°C 0.01 per diode T₁ = 25°C 0.1 0.001 T_J = 25°C per diode 0.0001 0.01 20 30 40 50 60 70 80 90 100 0 0.5 1 Percent of Rated Peak Reverse Voltage (%) V_F, Forward Voltage (V) **Fig.3 Typical Reverse Characteristics Fig.4 Typical Forward Characteristics** 160







(PBCD)

D

FORMING

F





SBT20150LFCT

Disclaimer

- Reproducing and modifying information of the document is prohibited without permission from Panjit International Inc..
- Panjit International Inc. reserves the rights to make changes of the content herein the document anytime without notification. Please refer to our website for the latest document.
- Panjit International Inc. disclaims any and all liability arising out of the application or use of any product including damages incidentally and consequentially occurred.
- Panjit International Inc. does not assume any and all implied warranties, including warranties of fitness for particular purpose, non-infringement and merchantability.
- Applications shown on the herein document are examples of standard use and operation. Customers are responsible in comprehending the suitable use in particular applications. Panjit International Inc. makes no representation or warranty that such applications will be suitable for the specified use without further testing or modification.
- The products shown herein are not designed and authorized for equipments requiring high level of reliability or relating to human life and for any applications concerning life-saving or life-sustaining, such as medical instruments, transportation equipment, aerospace machinery et cetera. Customers using or selling these products for use in such applications do so at their own risk and agree to fully indemnify Panjit International Inc. for any damages resulting from such improper use or sale.
- Since Panjit uses lot number as the tracking base, please provide the lot number for tracking when complaining.

X-ON Electronics

Largest Supplier of Electrical and Electronic Components

Click to view similar products for Schottky Diodes & Rectifiers category:

Click to view products by Panjit manufacturer:

Other Similar products are found below :

MA4E2039 MA4E2508M-1112 MBR10100CT-BP MBR1545CT MMBD301M3T5G GS1JE-TP RB160M-50TR BAS 3010S-02LRH E6327 BAT 54-02LRH E6327 NSR05F40QNXT5G NSVR05F40NXT5G NTE555 JANS1N6640 SB07-03C-TB-H SB1003M3-TL-W SBAT54CWT1G SBM30-03-TR-E SK310-T SK33A-TP SK34B-TP SS3003CH-TL-E PDS3100Q-7 GA01SHT18 CRS10I30A(TE85L,QM MA4E2501L-1290 MBRB30H30CT-1G BAS 70-02L E6327 DMJ3940-000 SB007-03C-TB-E SB10015M-TL-E SB1003M3-TL-E SK32A-TP SK33B-TP SK35A-TP SK38B-LTP SK38B-TP NRVBM120LT1G NTE505 NTSB30U100CT-1G VS-6CWQ10FNHM3 CRG04(T5L,TEMQ) ACDBA1100LR-HF ACDBA1200-HF ACDBA140-HF ACDBA2100-HF ACDBA240-HF ACDBA3100-HF CDBQC0530L-HF BAT54-13-F ACDBA340-HF