



UITRA LOW VF SCHOTTKY RECTIFIER

VOLTAGE 100 Volt CURRENT 40 Ampere

FEATURES

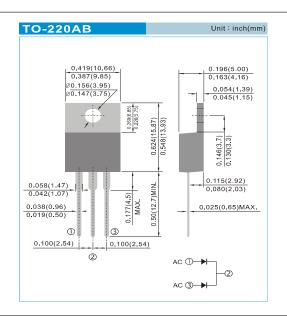
- Ultra Low forward voltage drop, low power losses
- High efficiency operation
- Lead free in compliance with EU RoHS 2011/65/EU directive

MECHANICAL DATA

• Case: TO-220AB, Plastic

• Terminals : Solderable per MIL-STD-750, Method 2026

• Weight: 0.067 ounces, 1.89 grams



MAXIMUM RATINGS(TA=25°C unless otherwise noted)

PARAMETER		SYMBOL	VALUE	UNIT
Maximum repetitive peak reverse voltage		Vrrm	100	V
Maximum rms voltage		VRMS	70	V
Maximum dc blocking voltage		VR	100	V
Maximum average forward rectified current	per device per diode	l f(AV)	40 20	А
Peak forward surge current : 8.3ms single half sine-wave superimposed on rated load		IFSM	250	А
Typical thermal resistance	(Note 1)	R⊚JC	2	°C/W
Operating junction temperature range		TJ	-55 to + 150	°C
Storage temperature range		Тѕтѕ	-55 to + 150	°C

Note: 1. Mounted on infinite heatsink.

ELECTRICAL CHARACTERISTICS(Ta=25°C unless otherwise noted)

PARAMETER	SYMBOL	TEST CONDITIONS		MIN.	TYP.	MAX.	UNIT
Breakdown voltage per diode	VBR	I R=0.5mA		100	-	-	٧
Instantaneous forward voltage per diode	VF	I F=5A I F=10A I F=20A	T _J =25°C	- - -	0.48 0.57 0.71	- - 0.76	V
		I F=5A I F=10A I F=20A	T _J =125°C	-	0.41 0.53 0.68	- - -	V
Reverse current per diode	l R	VR=70V		-	5 6	- -	μA mA
		VR=100V	TJ=25°C TJ=125°C	-	- 12	120 -	μA mA





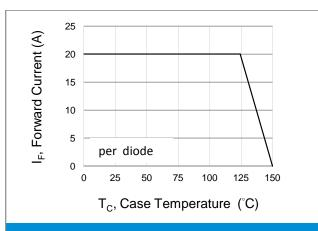


Fig.1 Forward Current Derating Curve

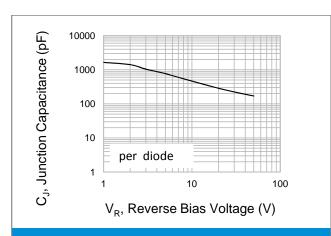


Fig.2 Typical Junction Capacitance

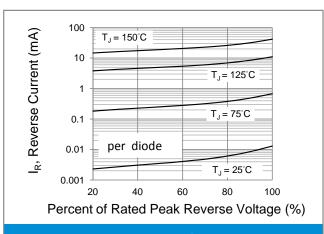


Fig.3 Typical Reverse Characteristics

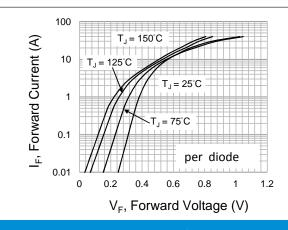


Fig.4 Typical Forward Characteristics

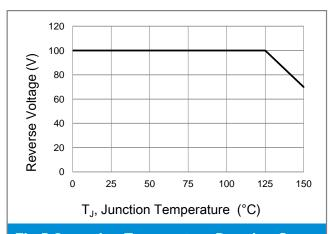


Fig.5 Operating Temperature Derating Curve





Part No_packing code_Version

SBT40100VCT_T0_00001 SBT40100VCT_T0_10001

For example :



Packing Code XX					Version Code XXXXX			
Packing type	1 st Code	Packing size code	2 nd Code	HF or RoHS	1 st Code	2 nd ~5 th Code		
Tape and Ammunition Box (T/B)	Α	N/A	0	HF	0	serial number		
Tape and Reel (T/R)	R	7"	1	RoHS	1	serial number		
Bulk Packing (B/P)	В	13"	2					
Tube Packing (T/P)	Т	26mm	X					
Tape and Reel (Right Oriented) (TRR)	S	52mm	Y					
Tape and Reel (Left Oriented) (TRL)	L	PANASERT T/B CATHODE UP (PBCU)	U					
FORMING	F	PANASERT T/B CATHODE DOWN (PBCD)	D					





Disclaimer

- Reproducing and modifying information of the document is prohibited without permission from Panjit International Inc..
- Panjit International Inc. reserves the rights to make changes of the content herein the document anytime without notification. Please refer to our website for the latest document.
- Panjit International Inc. disclaims any and all liability arising out of the application or use of any product including damages incidentally and consequentially occurred.
- Panjit International Inc. does not assume any and all implied warranties, including warranties
 of fitness for particular purpose, non-infringement and merchantability.
- Applications shown on the herein document are examples of standard use and operation.
 Customers are responsible in comprehending the suitable use in particular applications.
 Panjit International Inc. makes no representation or warranty that such applications will be suitable for the specified use without further testing or modification.
- The products shown herein are not designed and authorized for equipments requiring high level of reliability or relating to human life and for any applications concerning life-saving or life-sustaining, such as medical instruments, transportation equipment, aerospace machinery et cetera. Customers using or selling these products for use in such applications do so at their own risk and agree to fully indemnify Panjit International Inc. for any damages resulting from such improper use or sale.
- Since Panjit uses lot number as the tracking base, please provide the lot number for tracking when complaining.

X-ON Electronics

Largest Supplier of Electrical and Electronic Components

Click to view similar products for Schottky Diodes & Rectifiers category:

Click to view products by Panjit manufacturer:

Other Similar products are found below:

MA4E2039 MA4E2508M-1112 MBR10100CT-BP MBR1545CT MMBD301M3T5G GS1JE-TP RB160M-50TR BAS 3010S-02LRH E6327
BAT 54-02LRH E6327 NSR05F40QNXT5G NSVR05F40NXT5G NTE555 JANS1N6640 SB07-03C-TB-H SBAT54CWT1G SK310-T
SK33A-TP SK34B-TP SS3003CH-TL-E PDS3100Q-7 GA01SHT18 CRS10I30A(TE85L,QM MA4E2501L-1290 MBRB30H30CT-1G
BAS 70-02L E6327 DMJ3940-000 SB007-03C-TB-E SK32A-TP SK33B-TP SK35A-TP SK38B-LTP SK38B-TP NTE505
NTSB30U100CT-1G VS-6CWQ10FNHM3 CRG04(T5L,TEMQ) ACDBA1100LR-HF ACDBA1200-HF ACDBA140-HF ACDBA2100-HF
ACDBA240-HF ACDBA3100-HF CDBQC0530L-HF BAT54-13-F ACDBA340-HF ACDBA260LR-HF ACDBA1100-HF MA4E2502L1246 10BQ060-M3/5BT 10BQ040-M3/5BT