



SURFACE MOUNT SCHOTTKY BARRIER RECTIFIER

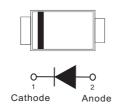
VOLTAGE 20 to 200 Volt CURRENT 1 Ampere

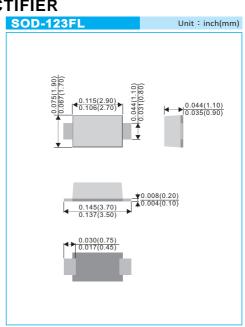
FEATURES

- · Fast switching speed
- Surface mount package ideally suited for automatic insertion
- Low power loss, high efficiency
- Lead free in compliance with EU RoHS 2.0
- Green molding compound as per IEC 61249 standard

MECHANICAL DATA

- Case: SOD-123FL, Plastic
- Terminals: Solderable per MIL-STD-750, Method 2026
- Apporx. Weight: 0.0006 ounces, 0.0173 grams
- Polarity: Color band denotes cathode end





ABSOLUTE RATINGS (TA=25°C unless otherwise noted)

| | | | | | I | | | | |
|---|---------------------|----------|----------|----------|----------|-----------|-----------|-----------|-------|
| PARAMETER | SYMBOL | SS1020FL | SS1030FL | SS1040FL | SS1060FL | SS10100FL | SS10150FL | SS10200FL | UNITS |
| Marking Code | - | G2 | G3 | G4 | G6 | G10 | G15 | G20 | - |
| Reverse Voltage | V _R | 20 | 30 | 40 | 60 | 100 | 150 | 200 | > |
| Peak Reversr Voltage | V _{RRM} | 20 | 30 | 40 | 60 | 100 | 150 | 200 | > |
| Average Rectified Current | I _{F(AV)} | 1 | | | | | | | А |
| Forward Current RMS, D=0.5 | I _{F(RMS)} | 2 | | | | | | А | |
| Non-repetitive Peak Forward Surge Current at t=8.3ms | I _{FSM} | 40 30 | | | | | 60 | А | |

ELECTRICAL AND THERMAL CHARACTERISTICS (TA=25°C unless otherwise noted)

| | | | I | I | | | | | 1 |
|---|----------------------------------|--------------|-----------|----------|----------|-----------|-----------|-----------|-------|
| PARAMETER | SYMBOL | SS1020FL | SS1030FL | SS1040FL | SS1060FL | SS10100FL | SS10150FL | SS10200FL | UNITS |
| Minimum Reverse Breakdown Voltage at I _R =500μA | V _R | 20 | 30 | 40 | 60 | 100 | 150 | 200 | V |
| Maximum Forward Voltage at I F=1A | V _F | 0.55 0.7 0.8 | | | 0.85 | | V | | |
| Reverse Leakage Current at V _{RRM} | I _R | 30 | | | | | | μА | |
| Typical Thermal (Note 1) Resistance (Note 2) | $R_{_{	ext{	hetaJC}}}$ | | 32 200 | | | | | | °C/W |
| Typical Junction Capacitance Rating at V _R =0V | C _J | 155 | | | 125 | 100 | 8 | 5 | pF |
| Operating Junction Temperature and Storage Temperature Range | T _J ,T _{STG} | -55 to +150 | | | | | | ∘c | |

Note:1.Mounted on a FR4 PCB, single-sided copper, with 100cm² copper pad area

2. Mounted on a FR4 PCB, single-sided copper, mini pad.





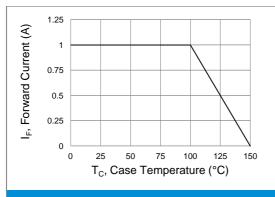


Fig.1 Forward Current Derating Curve

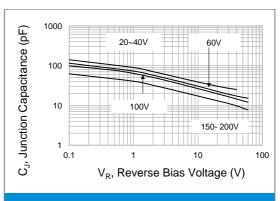


Fig.2 Typical Junction Capacitance

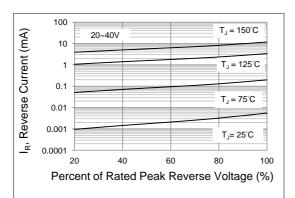


Fig.3 Typical Reverse Characteristics

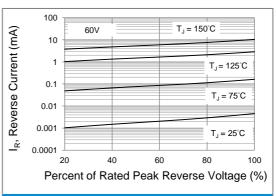


Fig.4 Typical Reverse Characteristics

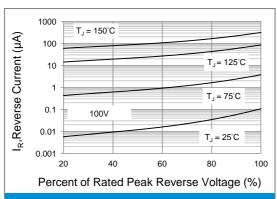


Fig.5 Typical Reverse Characteristics

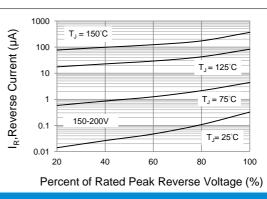
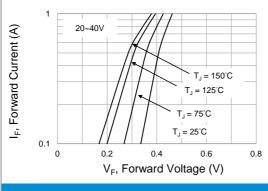


Fig.6 Typical Reverse Characteristics





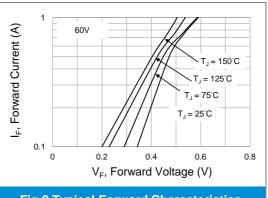
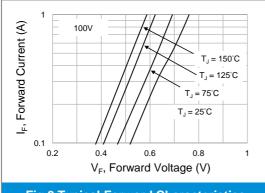


Fig.8 Typical Forward Characteristics







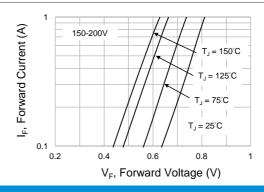


Fig.9 Typical Forward Characteristics



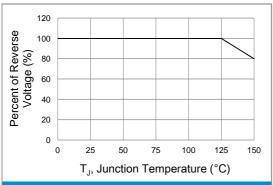
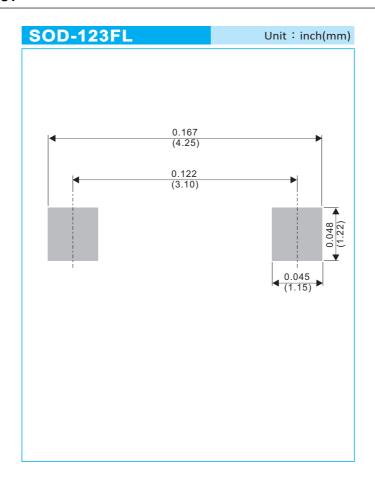


Fig.11 Operating Temperature Derating Curve





MOUNTING PAD LAYOUT



ORDER INFORMATION

Packing information

T/R - 10K per 13" plastic Reel

T/R - 3K per 7" plastic Reel





Part No_packing code_Version

SS1020FL_R1_00001 SS1020FL_R2_00001

For example:



| | Version Code XXXXX | | | | | |
|--------------------------------------|----------------------|-----------------------------------|----------------------|------------|----------------------|---------------------------------------|
| Packing type | 1 st Code | Packing size code | 2 nd Code | HF or RoHS | 1 st Code | 2 nd ~5 th Code |
| Tape and Ammunition Box (T/B) | Α | N/A | 0 | HF | 0 | serial number |
| Tape and Reel (T/R) | R | 7" | 1 | RoHS | 1 | serial number |
| Bulk Packing (B/P) | В | 13" | 2 | | | |
| Tube Packing (T/P) | Т | 26mm | X | | | |
| Tape and Reel (Right Oriented) (TRR) | S | 52mm | Y | | | |
| Tape and Reel (Left Oriented) (TRL) | L | PANASERT T/B CATHODE UP (PBCU) | U | | | |
| FORMING | F | PANASERT T/B CATHODE DOWN (PBCD) | D | | | |





Disclaimer

- Reproducing and modifying information of the document is prohibited without permission from Panjit International Inc..
- Panjit International Inc. reserves the rights to make changes of the content herein the document anytime without notification. Please refer to our website for the latest document.
- Panjit International Inc. disclaims any and all liability arising out of the application or use of any product including damages incidentally and consequentially occurred.
- Panjit International Inc. does not assume any and all implied warranties, including warranties
 of fitness for particular purpose, non-infringement and merchantability.
- Applications shown on the herein document are examples of standard use and operation.
 Customers are responsible in comprehending the suitable use in particular applications.
 Panjit International Inc. makes no representation or warranty that such applications will be suitable for the specified use without further testing or modification.
- The products shown herein are not designed and authorized for equipments requiring high level of reliability or relating to human life and for any applications concerning life-saving or life-sustaining, such as medical instruments, transportation equipment, aerospace machinery et cetera. Customers using or selling these products for use in such applications do so at their own risk and agree to fully indemnify Panjit International Inc. for any damages resulting from such improper use or sale.
- Since Panjit uses lot number as the tracking base, please provide the lot number for tracking when complaining.

X-ON Electronics

Largest Supplier of Electrical and Electronic Components

Click to view similar products for Schottky Diodes & Rectifiers category:

Click to view products by Panjit manufacturer:

Other Similar products are found below:

MA4E2039 MA4E2508M-1112 MBR10100CT-BP MBR1545CT MMBD301M3T5G GS1JE-TP RB160M-50TR BAS 3010S-02LRH E6327
BAT 54-02LRH E6327 NSR05F40QNXT5G NSVR05F40NXT5G NTE555 JANS1N6640 SB07-03C-TB-H SB1003M3-TL-W
SBAT54CWT1G SBM30-03-TR-E SK310-T SK33A-TP SK34B-TP SS3003CH-TL-E PDS3100Q-7 GA01SHT18 CRS10I30A(TE85L,QM MA4E2501L-1290 MBRB30H30CT-1G BAS 70-02L E6327 DMJ3940-000 SB007-03C-TB-E SB10015M-TL-E SB1003M3-TL-E SK32A-TP SK33B-TP SK35A-TP SK38B-TP NTE505 NTSB30U100CT-1G VS-6CWQ10FNHM3 CRG04(T5L,TEMQ)
ACDBA1100LR-HF ACDBA1200-HF ACDBA140-HF ACDBA2100-HF ACDBA240-HF ACDBA3100-HF CDBQC0530L-HF BAT54-13-F ACDBA340-HF ACDBA260LR-HF