

PARA LIGHT ELECTRONICS CO., LTD. 11F., No. 8, Jiankang Rd., Zhonghe Dist., New Taipei City 235, Taiwan

11F., No. 8, Jiankang Rd., Zhonghe Dist., New Taipei City 235, TaiwarTel: 886-2-2225-3733Fax: 886-2-2225-4800E-mail: para@para.com.twhttp:// www.paralighttaiwan.com

DATA SHEET

PART NO.: LT670KRCT-BKS

REV: <u>A/1</u>

CUSTOMER'S APPROVAL : _____ DRAWING NO. : DS-31P-19-0100 _____ DCC : ____ DATE : 2021-03-03 PAGE

1 of 9



Part No. : LT670KRCT-BKS

REV: A/1

Features

- PLCC-2 package.
- Fluorescence Type.
- High Luminous Intensity.
- High Efficiency.
- Pb-free.
- The product itself will remain within RoHS compliant version.

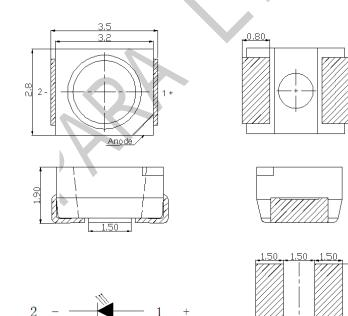
Descriptions

• Due to the package design, 3528 has wide viewing angle, low power consumption and white LEDs are devices which are materialized by combing Blue LEDs and special phosphors. This feature makes the LED ideal for light guide application.

Applications

- TV back lighting.
- Decorative and Entertainment Lighting.
- Illuminations.

• Package Outline Dimensions



Notes:

- 1. All dimensions are in millimeters (inches).
- 2. Tolerance is ± 0.254 mm (0.01") unless otherwise specified.
- 3. Lead spacing is measured where the leads emerge from the package.
- 4. Specifications are subject to change with notice.

DRAWING NO. : DS-31P-19-0100

DATE : 2021-03-03 PAGE 2 of 9

For Reflow Solding(Propose)



Part No. : LT670KRCT-BKS

REV: A/1

• CHIP MATERIALS

- * Dice Material : AlGaInP
- * Light Color : Ultra Red
- * Lens Color : Water Clear

► Absolute Maximum Ratings(Ta=25°C)

Symbol	Parameter	Rating	Unit	
Pd	Power Dissipation	60	mW	
Ipf	Peak Forward Current (1/10 Duty Cycle, 0.1ms Pulse Width)	80	mA	
IF	Continuous Forward Current	25	mA	
VR	Reverse Voltage	5	V	
ESD	Electrostatic Discharge Threshold(HBM)	2000	V	
Topr	Operating Temperature Range	-40 ~ + 85	°C	
Tstg	Storage Temperature Range	-40 ~ + 100	°C	
Tsld		Reflow Soldering:260°C (for 5seconds)		
	Soldering Temperature (One times MAX.)	Hand Soldering:300°C (for 3 seconds)		

• Electro-Optical Characteristics (Ta=25°C)

Parameter	Symbol	Min.	Тур.	Max.	Unit	Test Condition	
Luminous Intensity	IV	500		1200	mcd	IF =20mA	
Viewing Angle	201/2		120		deg	IF =20mA	
Dominant Wavelength	λd	620		630	nm	IF =20mA	
Peak Wavelength	λp		631		nm	IF =20mA	
Spectral Line Half-Width	Δλ		18		nm	IF =20mA	
Forward Voltage	VF	1.6		2.4	V	IF =20mA	
Reverse Current	IR			10	uA	VR=5V	

Notes: 1.. $\theta 1/2$ is the off-axis angle at which the luminous intensity is half the axial luminous intensity.

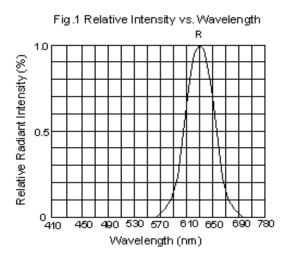
2. The dominant wavelength, λd is derived from the CIE chromaticity diagram and represents the single wavelength which defines the color of the device

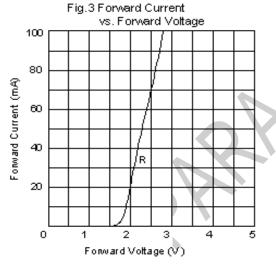


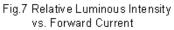
Part No. : LT670KRCT-BKS

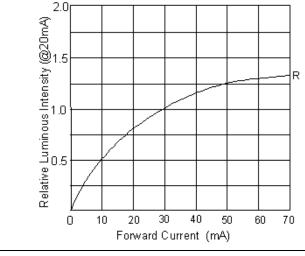
REV: A/1

• Typical Electro-Optical Characteristics Curves

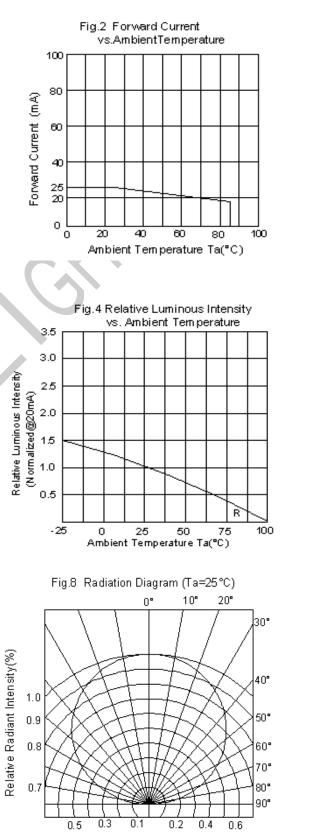








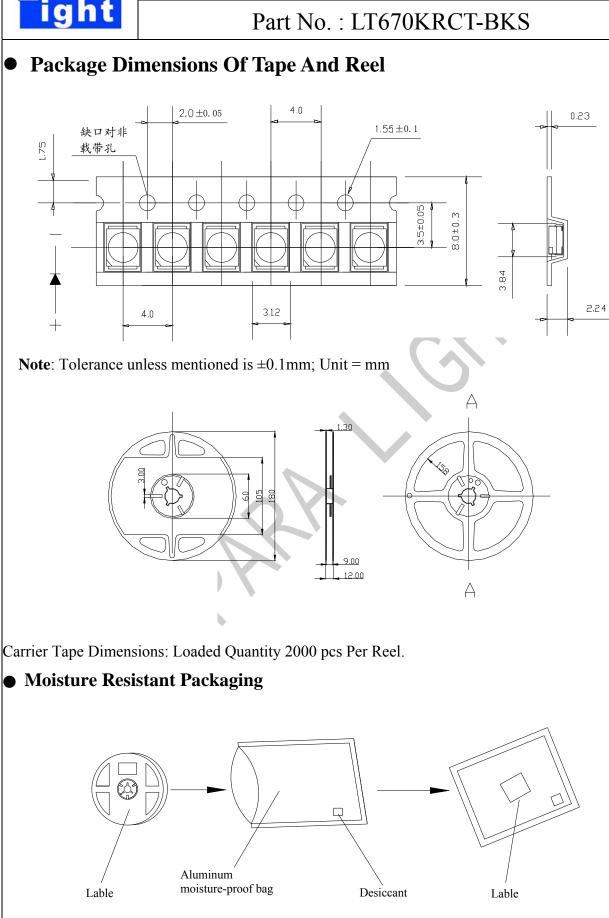




DATE : 2021-03-03 PAGE 4 of 9



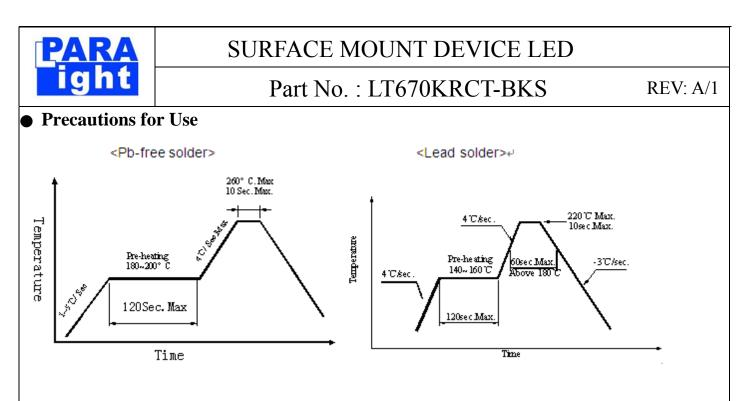
REV: A/1



DRAWING NO. : DS-31P-19-0100

DATE : 2021-03-03 PAGE

5 of 9



Reflow soldering should not be done more than two times
When soldering, do not put stress on the LEDs during heating

Application

1. A LED is a current-operated device. The slight shift of voltage will cause big change of current, which will damage LEDs. Customer should use resistors in series for the Over-Current-Proof.

2. In order to ensure intensity uniformity on multiple LEDs connected in parallel in an application, it is recommended to use individual resistor separately, as shown in Circuit A below. The brightness of each LED shown in Circuit B might appear difference due to the differences in the I-V characteristics of those LEDs.



Circuit model A

Circuit model B

3. High temperature may reduce LEDs' intensity and other performances, so keeping it away from hea source to get good performance is necessary.

Storage

1.Before opening original package, it is recommended to store them in the following environment: Temperature: 5°C~30°C/ Humidity: 85%RH max.



Part No. : LT670KRCT-BKS

REV: A/1

- 2. After opening original package, the storage ambient for the LEDs should be in 5~30°C temperature and 60% or less relative humidity.
- 3. In order to avoid moisture absorption, it is recommended that the LEDs that out of the original package should be stored in a sealed container with appropriate desiccant, or in desiccators with nitrogen ambient.
- 4. The LEDs should be used within 168hrs (7 days) after opening the package. Once been mounted, soldering should be quick.
- 5. If the moisture absorbent material (silica gel) has faded away or the LEDs stored out of original package for more than 168hrs (7 days), baking treatment should be performed using the conditions: 60°C at least 24 hours.

6.More than two months of the products must be disassembled for high temperature baking at 150° C/6 hours before they can be produced.

ESD (Electrostatic Discharge)-Protection

A LED (especially the Blue、 White and Green product) is an ESD sensitive component, and static electricity or power surge will damage the LED. ESD-damaged LEDs will exhibit abnormal characteristics such as high reverse leakage current, low forward voltage, or "no light-up" at low currents, etc.

Some advice as below should be noticed:

- 1. A conductive wrist strap or anti-electrostatic glove should be worn when handling these LEDs.
- 2. All devices, equipment, machinery, work tables and storage racks, etc. must be properly grounded.
- 3. Use anti-static package or boxes to carry and storage LEDs. And ordinary plastic package or boxes is forbidden to use.
- 4. Use ionizer to neutralize the static charge during handling or operating.
- 5. All surfaces and objects within 1 ft close to LEDs measure less than 100V.

Cleaning

Use alcohol-based cleaning solvents such as IPA (isopropyl alcohol) to clean LEDs if necessary.

Soldering

- 1. Soldering condition refer to the draft "Soldering Profile Suggested" on page 4.
- 2. Reflow soldering should not be done more than 2 times.

3. Manual soldering is only suggested on repair and rework. The maximum soldering temperature should not

exceed 300°C within 3 sec. And the maximum capacity of soldering iron is 30W in power.

4. During the soldering process, do not touch the lens at high temperature.

5. After soldering, any mechanical force on the lens or any excessive vibration shall not be accepted to apply,

also the circuit board shall not be bent as well.

DRAWING NO. : DS-31P-19-0100

DATE : 2021-03-03 PAGE



Part No. : LT670KRCT-BKS

REV: A/1

Others

- 1. The LEDs described here are intended to be used for ordinary electronic equipment (such as office equipment, communication equipment and household applications).Consult Gtlight's Sales in advance for the applications in which exceptional reliability is required, particularly when the failure or malfunction of the LEDs may directly jeopardize life or health. (such as in aviation, transportation, traffic control equipment, medical and life support systems and safety devices).
- 2. The light output from the high luminous intensity LEDs may cause injury to human eyes when viewed directly.

3. The appearance and specifications of the product may be modified for improvement without prior notice.

DRAWING NO. : DS-31P-19-0100



Part No. : LT670KRCT-BKS

REV: A/1

• Reliability Test Items and Conditions

The reliability of products shall be satisfied with items listed below.

Confidence level : 90%.

LTPD : 10%.

No.	Items	Test Condition Test Hou Cycles		Sample Size	Ac/Re
1	Reflow Soldering	Temp. : 260 °C±5 °C Min. 5sec.	6 Min.	22 PCS	0/1
2	Temperature Cycle	H : +85°C 15min ∫ 5 min 300 Cycles L : -40°C 15min		22PCS	0/1
3	Thermal Shock	H : +100°C 10min ∫ 10 sec L : -40°C 10min	150Cycles	22PCS	0/1
4	High Temperature Storage	Temp. : 100°C	500Hrs	22PCS	0/1
5	Low Temperature Storage	Temp. : -40°C	500Hrs	22PCS	0/1
6	Dc Life	IF =20mA	500Hrs	22PCS	0/1
7	High Temperature / High Humidity	85°C/85%RH	500Hrs	22PCS	0/1
8	Drop Test	75cm	3 Times	22PCS	0/1

X-ON Electronics

Largest Supplier of Electrical and Electronic Components

Click to view similar products for Standard LEDs - SMD category:

Click to view products by Para Light manufacturer:

Other Similar products are found below :

LTST-C190KYKT LTST-C19GD2WT LTST-N683GBEW LTW-170ZDC LTW-M140SZS40 LTW-M140ZVS 598-8110-100F 91-21SUBCS400-A6TR7 AAAF5060QBFSEEZGS APT1608QGW EAST2012YA0 99-213/R6C-AR2T1B/2C SML-LX0606SISUGC/A SML-LXR851SIUPGUBC LT1ED53A AM27ZGC03 APFA3010SURKCGKQBDC APHK1608VGCA APT2012QGW LTST-008BGEW LTW-010DCG LTW-020ZDCG LTW-21TS5 LTW-220DS5 LO T67F-V1AB-24-1 598-8330-117F CMDA20AYAA7D1S 95-21SURCS530-A3TR10 HSMQ-C177 598-8040-100F 598-8070-100F 598-8140-100F 598-8610-200F SML-LXL1209SYC/ATR CMD91-21VRC/TR7 SML-512PWT86A SMF-2432GYC-TR EASV3015RGYA0 LTST-C190KFKT-5A LTST-C194TBKT-5A CLX6E-FKC-CH1M1D1BB7C3D3 SML-LXL0805USBC-TR SML-LX2835SYSUGCTR LTW-M670ZVS-M5 APA2106ZGC/G CLMXB-FKA-CbcfghjnpACBB79463 VFA1101W-5AY3B2-TR LCB P473-P2R2-3J7L-1-Z HSMR-C197 LW A67C-S2U1-FK0KM0