

## PASS & SEYMOUR®


Industrial Spec Grade Turnlok<sup>®</sup> Locking Devices 3 Wire 15, 20 & 30A; 125 & 250V, 277VAC

## PSL515, CRL515, PSL615, PSL715, L520, CRL520, L620, CRL620, L720, L530, CRL530, L630, CRL630, L730

# Tough enough for industrial environments.

Every component of these durable Turnlok locking plugs and connectors are built to offer the lowest installed cost with maximum durability. Quick-thread assembly screws install four times faster than competitive product and backed-out screws come ready-to-wire. The rugged easy-to-grip nylon housing, clear thermoplastic terminal chambers as well as highstrength brass alloy blades and contacts combine to give Legrand the premium selection of P&S Turnlok plugs and connectors.





FEATURES & BENEFITS

SF1702R4 — Updated January 2016 — For latest specs visit www.legrand.us/passandseymour

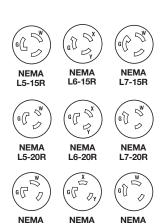
## 

### **PASS & SEYMOUR®**

Industrial Spec Grade Turnlok® Locking Devices 3 Wire 15, 20 & 30A; 125 & 250V, 277VAC

#### ORDERING INFORMATION


Catalog Number	Rating A. V.	Description/Color	Cord Diameter	NEMA Config. No.	
Connectors IP20 Suitability					
PSL515-C	15 125	Black Back, White Front Body	.230"720"	L5-15R	
CRL515-C	15 125	Corrosion-Resistant	.230"720"	L5-15R	
PSL615-C	15 250	Yellow Back, White Front Body Black Back, White Front Body	.230"720"	L6-15R	
PSL715-C	15 230	Black Back, White Front Body	.230"720"	L7-15R	
L520-C	20 125	Black Back, White Front Body	.750"-1.150"	L5-20R	
L520-CBK	20 125	Black Back, Black Front Body	.750"-1.150"	L5-20R	
CRL520-C	20 125	Corrosion-Resistant, Yellow Back, White Front Body	.750"-1.150"	L5-20R	
L620-C	20 250	Black Back, White Front Body	.750"-1.150"	L6-20R	
CRL620-C	20 250	Corrosion-Resistant, Yellow Back, White Front Body	.750"-1.150"	L6-20R	
L720-C	20 277*	Black Back, White Front Body	.750"-1.150"	L7-20R	
L530-C	30 125	Black Back, White Front Body	.750"-1.150"	L5-30R	
L530-CBK	30 125	Black Back, Black Front Body	.750"-1.150"	L5-30R	
CRL530-C	30 125	Corrosion-Resistant, Yellow Back, White Front Body	.750"-1.150"	L5-30R	
L630-C	30 250	Black Back, White Front Body	.750"-1.150"	L6-30R	
CRL630-C	30 250	Corrosion-Resistant, Yellow Back, White Front Body	.750"-1.150"	L6-30R	
L730-C	30 277*	Black Back, White Front Body	.750"-1.150"	L7-30R	
Plugs IP2	0 Suitat	pility			
PSL515-P	15 125	Black Back, White Front Body	.230"720"	L5-15P	
CRL515-P	15 125	Corrosion-Resistant, Yellow Back, White Front Body	.230"720"	L5-15P	
PSL615-P PSL715-P	15 250 15 277*	Black Back, White Front Body Black Back, White Front Body	.230"720" .230"720"	L6-15P L7-15P	
L520-P	20 125	Black Back, White Front Body	.225"-1.150"	L5-20P	
L520-PBK	20 125	Black Back, Black Front Body	.225"-1.150"	L5-20P	
CRL520-P	20 125	Corrosion-Resistant, Yellow Back, White Front Body	.225"-1.150"	L5-20P	
L620-P	20 250	Black Back, White Front Body	.225"-1.150"	L6-20P	
CRL620-P	20 250	Corrosion-Resistant, Yellow Back, White Front Body	.225"-1.150"	L6-20P	
L720-P	20 277*	Black Back, White Front Body	.225"-1.150"	L7-20P	
L530-P	30 125	Black Back, White Front Body	.225"-1.150"	L5-30P	
L530-PBK	30 125	Black Back, Black Front Body	.225"-1.150"	L5-30P	
CRL530-P	30 125	Corrosion-Resistant, Yellow Back, White Front Body	.225"-1.150"	L5-30P	
L630-P	30 250	Black Back, White Front Body	.225"-1.150"	L6-30P	
CRL630-P	30 250	Corrosion-Resistant, Yellow Back, White Front Body	.225"-1.150"	L6-30P	
L730-P	30 277*	Black Back, White Front Body	.225"-1.150"	L7-30P	



L6-30R

L7-30R

L5-30R



L6-30P L7-30P

\*AC only.

For more information on these and other P&S products refer to our Catalog or visit our web site.

## PASS & SEYMOUR®

Industrial Spec Grade Turnlok<sup>®</sup> Locking Devices 3 Wire 15, 20 & 30A; 125 & 250V, 277VAC

#### TECHNICAL SPECIFICATIONS

#### **3rd Party Compliance**

UL Listed, File Number E146159, Standard UL498, Attachment Plugs and Receptacles. Federal Specification WC596. CSA Certified, File Number LR1765, Standard CSA-C22.2 No. 42, General Use Receptacles and Attachment Plugs.

Conforms to NEMA WD-1.

#### Performance

Electrical				
Dielectric Withstand Voltage	15A = 1600V minimum, 20 & 30A = 2200V minimum			
Maximum Working Voltage	15A = 277VAC, 20 & 30A = 600VAC			
Current Interrupting	Certified for current interrupting at full-rated current			
Temperature Rise	30°C maximum after 50 cycles at 150% rated current			
Mechanical				
Cord Accommodations	Round portable service cords of diameters in accordance with the device rating as defined in UL62			
Cord Grip Accommodations	15A = .230"720" diameter, 20 & 30A = .225"-1.150" diameter			
Terminal Identification	15A = Green = Ground, White = Neutral, Brass = Hot 20 & 30A = "GR" and Green color = Ground, "WH" and White			
	color = Neutral, "X", "Y", "Z" = Hot			
Terminal Accommodation	15A = #18 AWG min. – #10 AWG max. 20A = #18 AWG min. – #8 AWG max.			
	30A = #18 AWG min. – #6 AWG max.			
Product Identification	Amperage, Voltage, 3rd Party Compliance, NEMA Configuration hot stamped onto device			
Environmental				
Flammability	UL94 V2			

Operating Temperature

#### Materials

	Standard	Corrosion-Resistant
Back Body	Nylon	Nylon
Front Body	Nylon	Nylon
Terminal Chamber	Polycarbonate	Polycarbonate
Cord Clamp	Nylon	Nylon
* Dust Cover	Kraton	Kraton
Plug Blades	15 & 20A = Brass 30A = Tin-Plated Brass	15 & 20A = Nickel-Plated Brass 30A = Tin-Plated Brass
Connector Contacts	15 & 20A = Brass 30A = Tin-Plated Brass	15 & 20A = Nickel-Plated Brass 30A = Tin-Plated Brass
Terminal Clamp	15A = Zinc-Plated Steel 20A = Nickel-Plated Steel 30A = Brass	15A = Nickel-Plated Steel 20A = Nickel-Plated Steel 30A = Nickel-Plated Brass
Terminal Screws	15A = Nickel- or Brass-Plated Steel 20 & 30A = Brass	15A = Nickel-Plated Steel 20 & 30A = Nickel-Plated Brass
Ground Screws	15A = Nickel-Plated Steel 20 & 30A = Brass	15A = Nickel-Plated Steel 20 & 30A = Nickel-Plated Brass
Cord Clamp Screws	Nickel-Plated Steel	Nickel-Plated Steel
Assembly Screws	Nickel-Plated Steel	Nickel-Plated Steel

\*Dust Cover available only in 20 & 30 Amp Plugs & Connectors.

#### Warranty

1 Year



Download this product's PEP ecopasport<sub>®</sub> environmental product declaration at www.legrand.us/resources-and-downloads. This declaration conforms with ISO 14025 and 14040 and is in alignment with EN 15804.



Dimensions for 15 Amp Plug



Dimensions for 15 Amp Connector



Dimensions for 20 & 30 Amp Plug



Dimensions for 20 & 30 Amp Connector

Maximum continuous +75°C, minimum -40°C without impact



#### ALSO AVAILABLE...

- USB Charging Devices
- Hospital Grade Devices
- PlugTail<sup>™</sup> Devices
- Switches

- Straight Blade Receptacles
- Lighting & Fan Controls
- Weatherproof Boxes & Covers
- Wall Plates

- Flexcor<sup>®</sup> Wire Mesh Grips
- Configurable Solutions
- GFCIs



#### **Electrical Wiring Systems**

P.O. Box 4822 Syracuse, NY 13221-4822 Phone: 1.800.776.4035 www.legrand.us/passandseymour

570 Applewood Crescent Vaughan, Ontario L4K 4B4 Phone:905.738.9195 www.legrand.ca

## **X-ON Electronics**

Largest Supplier of Electrical and Electronic Components

Click to view similar products for Legrand manufacturer:

Other Similar products are found below :

CTX3 3P 18A 1NO1NC 24V DC MPX3 32H 11-17A MPX3 32H 22-32A MPX3 32H 4-6A MPX3 32H 6-10A MPX3 63H 11-17A MPX3 63H 28-40A L 311 S 301 B10 TX S 302 C25 DX S 303 B20 TX S 303 B32 TX S 303 B40 TX LP 401 SM 340 230V 4NO M T1+T2 8/50 4P FR 302 16 FR 304 40 RC302 RC312 M 250 16 M 250 6.3 CTX3 3P 32A 2NO2NC 230V AC 416850 416855 LP 452 MPX3 32H 0.1-0.16A MPX3 32H 0.16-0.25A MPX3 32H 1.6-2.5A MPX3 32H 18-26A MPX3 32H 2.5-4.0A MPX3 32H 5-8A MPX3 32H 9-13A MPX3 63H 34-50A MPX3 63H 45-63A MPX3 63H 6-10A S 303 B6 TX S 301 B13 TX S 301 C13 TX S 301 C63 TX S 301 D4 TX FR 301 32 S 301 B16 DX LP 451