

Please be informed that the data shown in this PDF Document is generated from our Online Catalog. Please find the complete data in the user's documentation. Our General Terms of Use for Downloads are valid (http://phoenixcontact.com/download)



Circular connectors (device-side), Range of articles: PRC, Device connector, rear mounting, housing material: PPE, color: black, number of positions: 3, max. conductor cross section: 2.5 mm², nom. voltage: 690 V AC, rated current: 24 A, Connection method: Crimp connection, Type of contact: Pin, cable length: 150

#### Your advantages

- ☑ Up to 75% smaller in size than industrial connectors with the same rating
- ☑ Ideal for indoor and outdoor use due to weatherproof materials



### **Key Commercial Data**

Packing unit	10 pc
Minimum order quantity	10 pc
GTIN	4 046356 867726
GTIN	4046356867726

#### Technical data

#### General data

Number of positions	3
Protection class	II
Color	black
Locking type	Snap-in locking
Insertion/withdrawal cycles	100
Pull-out-force	150 N ± 50 N
Insertion force	30 N ±10 N
Degree of protection (not plugged in)	IP65 (Lengthwise waterproofing)
Degree of protection (when plugged in)	IP66 / IP68 (2m / 24h) / IP69K
Width	35 mm
Height	35 mm



### Technical data

#### General data

Length	29.5 mm
--------	---------

#### Connection data

24 A (With 2.5 mm² conductor cross section in accordance with IEC 61984)
20 A (With 2.5 mm² conductor cross section in accordance with IEC 61535)
14.1 A (With 2.5 mm² conductor cross section and 85 °C in accordance with 2 PfG 1915)
24 A (With 2.5 mm²/AWG 14, in accordance with UL 2238)
690 V AC (in accordance with IEC 61984)
500 V AC (in accordance with IEC 61535/2 PfG 1915)
600 V AC (In accordance with UL 2238)
690 V
2.5 Nm ±0.1 Nm (Tightening torque nut)
32 mm
Pin
2.5 mm²
Crimp connection
IP66 / IP68 (2m / 24h) / IP69K
150 mm
PVC
30 N ±10 N
2.5 mm²
IV
150 N ± 50 N

#### Material data

Contact material	Cu alloy
Contact surface material	Ag
Contact carrier material	PPE
Housing material	PPE
Seal material	EPDM
O-ring material	Silicon
Cable gland material	PPE
Color of the housing part	black

#### Conductor data

Fixed cable length	150 mm
Single wire, material	PVC
Single wire, color	black, blue, green/yellow
Wire diameter incl. insulation	3.65 mm ±0.15 mm
Fixed cable length	150 mm



### Technical data

#### Conductor data

Cable cross section	2.5 mm <sup>2</sup>
Single wire, material	PVC

### Standards and Regulations

_	
Standards/specifications	Shock, vibration DIN EN 60068-2-6 DIN EN 60068-2-27 ETSI EN 300 019-1-4 V2.2.1 (2014-04) DIN EN 60068-2-6: Vibration testing, sinusoidal in accordance with PXC test report #20400, DIN EN 60068-2-27: Shock testing in accordance with PXC test report #20400, ETSI EN 300 019-1-4 V2.2.1 (2014-04) in accordance with PXC test report #20400
Flammability rating according to UL 94	V0
Safety note	WARNING: Commission properly functioning products only. The products must be regularly inspected for damage. Decommission defective products immediately. Replace damaged products. Repairs are not possible.
	WARNING: Only electrically qualified personnel may install and operate the product. They must observe the following safety notes. The qualified personnel must be familiar with the basics of electrical engineering. They must be able to recognize and prevent danger. The relevant symbol on the packaging indicates that only personnel familiar with electrical engineering are allowed to install and operate the product.
	WARNING: The connectors may not be plugged in or disconnected under load. Ignoring the warning or improper use may damage persons and/or property.
	Assembled products may not be manipulated or improperly opened.
	Only use mating connectors that are specified in the technical data of the standards listed (e.g. the ones listed in the product accessories online at phoenixcontact.com/products).
	When using the product in direct connection with third-party manufacturers, the user is responsible.
	For operating voltages > 50 V AC, conductive connector housings must be grounded
	Ensure that the protective or functional ground has been properly connected.
	VDE 0100/1.97 § 411.1.3.2 and DIN EN 60 204/11.98 § 14.1.3 are applicable when combining several circuits in a cable and/or connector
	Observe the corresponding technical data. You will find information: o On the product o On the packing label o In the supplied documentation o Online at phoenixcontact.com/products under the product
	Only use tools recommended by Phoenix Contact
	The installation notes/Design In documents online on the download page at phoenixcontact.com/products must be observed for this product.
	Use a protective cap to protect connectors that are not in use. The suitable accessories are available online in the accessory section of the product at phoenixcontact.com/products
	Operate the connector only when it is fully plugged in.
	Operate the connector only when it is fully plugged in and interlocked.
	Ensure that when laying the cable, the tensile load on the connectors does not exceed the upper limit specified in the standards.



### Technical data

#### Standards and Regulations

Observe the minimum bending radius of the cable. Lay the cable without twisting it.
The connector warms up in normal operation. Depending on the ambient conditions, the surface of the connector can continue to warm up. In this case, the user is responsible for posting warnings (e.g. DIN EN ISO 13732-1:2008-12).

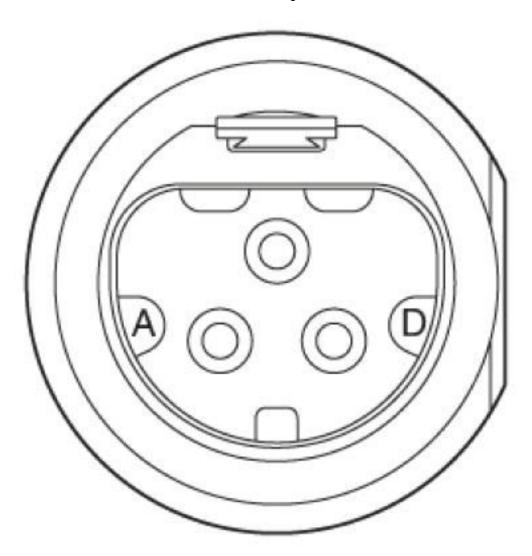
#### **Environmental Product Compliance**

REACh SVHC	Lead 7439-92-1
China RoHS	Environmentally Friendly Use Period = 50 years
	For details about hazardous substances go to tab "Downloads", Category "Manufacturer's declaration"

### Drawings



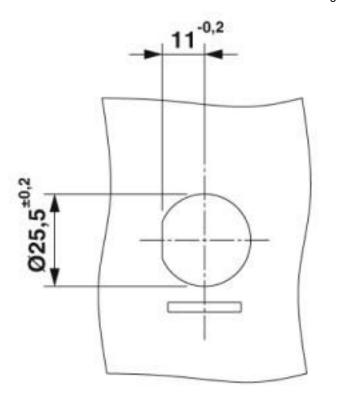
Schematic diagram

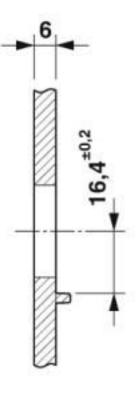


Connector pin assignment



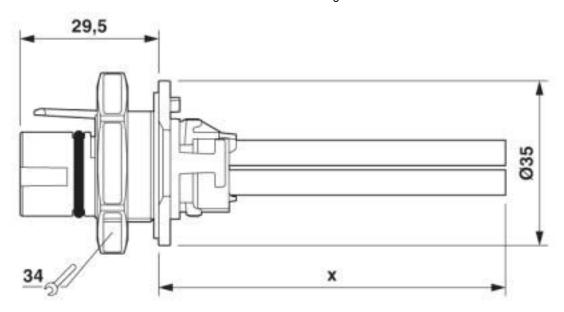
Dimensional drawing





Housing cutout

Dimensional drawing



Dimensional drawing



### Classifications

#### eCl@ss

eCl@ss 10.0.1	27440103
eCl@ss 4.0	27260700
eCl@ss 4.1	27260700
eCl@ss 5.0	27260700
eCl@ss 5.1	27260700
eCl@ss 6.0	27260700
eCl@ss 7.0	27440102
eCl@ss 8.0	27440102
eCl@ss 9.0	27440103

#### **ETIM**

ETIM 4.0	EC002061
ETIM 5.0	EC002061
ETIM 6.0	EC002061

#### UNSPSC

UNSPSC 6.01	30211923
UNSPSC 7.0901	39121522
UNSPSC 11	39121522
UNSPSC 12.01	39121522
UNSPSC 13.2	39121413
UNSPSC 18.0	39121413
UNSPSC 19.0	39121413
UNSPSC 20.0	39121413
UNSPSC 21.0	39121413

### Approvals

Approvals

Approvals

EAC / DNV GL / UL Listed / cUL Listed / TÜV Rheinland / TÜV Rheinland / UL Listed / cUL Listed

Ex Approvals

#### Approval details

EAC **[H**]



### Approvals

DNV GL	DNV-EL MARTINE	https://approvalfinder.dnvgl.com/	TAE00002KM
UL Listed	UL LISTED	http://database.ul.com/cgi-bin/XYV/template/LISEXT/1FRAME/index.htm	E221474-20150513
cUL Listed	C UL	http://database.ul.com/cgi-bin/XYV/template/LISEXT/1FRAME/index.htm	E221474-20150513
TÜV Rheinland	LOVINGE CONTROL	http://www.certipedia.com	R 60117904-0002
Nominal voltage UN		690 V	
Nominal current IN		35 A	
mm²/AWG/kcmil		6	
TÜV Rheinland	TOPmension	http://www.certipedia.com	R 60117904-0001
UL Listed	UL	http://database.ul.com/cgi-bin/XYV/template/LISEXT/1FRAME/index.htm	E221474-20150513
Nominal voltage UN		600 V	
Nominal current IN		35 A	
mm²/AWG/kcmil		2.5	
cUL Listed cUL Listed http://database.ul.com/cgi-bin/XYV/template/LISEXT/1FRAME/index.htm E221474-20150513			
Naminal coltage 1181		2007	
Nominal voltage UN		600 V	
Nominal current IN		35 A	
mm²/AWG/kcmil		2.5	



#### Accessories

Accessories

Protective cover

Protective cap - PRC COVER M - 1409237



Protective cover, Range of articles: PRC, Protective cap, housing material: PPE, color: black. Suitable for connectors (MS)

Phoenix Contact 2020 © - all rights reserved http://www.phoenixcontact.com

PHOENIX CONTACT GmbH & Co. KG Flachsmarktstr. 8 32825 Blomberg Germany Tel. +49 5235 300

Fax +49 5235 3 41200

http://www.phoenixcontact.com

### **X-ON Electronics**

Largest Supplier of Electrical and Electronic Components

Click to view similar products for Solar Connectors / Photovoltaic Connectors category:

Click to view products by Phoenix Contact manufacturer:

Other Similar products are found below:

1740699-7 1971861-4 1971131-4 1971858-3 1971861-3 PV-090508-F03 PV-090508-M10 PV-CM-S 2 5-6 (-) 2270184-3 2270154-2 2270226-4 PV-090508-M06-N 1987558-2 PV-090506-F03 UTXPM UTXPF UTXCMB6AM 1627092 1017635 1017636 1-2306314-1 1-2306314-2 1302440201 1303450000 PV-STICK+ VPE10 2-1971862-2 H4CMC6DM 1705996 1705995 1971858-2 5-2306317-2 1704926 H4CFC4DIS H4CFC4DC H4CFC4DM H4CFC6DM H4CFM2DI H4CFM6DI H4CMC2DI H4CMC8DM H4CMM6DI H4CMC4DMS H4CMC4DIS H4PF H4PM HGLUI PWJ-03BMMB-LL8001 UTXCFA0AM UTXCFA4BMH UTXCMA0AM UTXCMA4AM