

Please be informed that the data shown in this PDF Document is generated from our Online Catalog. Please find the complete data in the user's documentation. Our General Terms of Use for Downloads are valid (http://phoenixcontact.com/download)

D-SUB contact insert, with 10 signal contacts and 1 power contact, with solder cups, straight, plug, attachment via 3 mm bore hole



### Your advantages

- ☑ Various connection methods for every application
- ☑ UL-approved contact inserts
- Standard-compliant pin connector pattern



## Key Commercial Data

| Packing unit | 10 pc           |
|--------------|-----------------|
| GTIN         | 4 055626 150178 |
| GTIN         | 4055626150178   |

## Technical data

#### Mechanical characteristics

| Connection method                      | Solder cups |
|--|-------------|
| Degree of pollution                    | 1           |
| Weight                                 | 13.6 g      |
| Flammability rating according to UL 94 | V0          |

#### Ambient conditions

| Ambient temperature (operation) | -55 °C 130 °C |
|---------------------------------|---------------|

#### Material data

| Contact surface material | Gold over nickel  |
|--------------------------|-------------------|
| Contact material         | Copper alloy      |
| Contact carrier material | Polyester GF      |
| Housing material         | Steel, tin-plated |
| Width                    | 30.8 mm           |



## Technical data

### Material data

| Height        | 12.5 mm   |
|---------------|-----------|
| Depth         | 17.2 mm   |
| Mounting type | 3 mm hole |

#### Electrical characteristics

| Number of positions   | 11    |
|-----------------------|-------|
| Rated current         | 5 A   |
| Degree of pollution   | 1     |
| Rated voltage (III/3) | 400 V |

## Standards and Regulations

| Standards/specifications               | DIN 41652   |
|--|---|
| Flammability rating according to UL 94 | V0  |
| Safety note                            | WARNING: The connectors may not be plugged in or disconnected<br>under load. Ignoring the warning or improper use may damage persons<br>and/or property.  |
|  | WARNING: Commission properly functioning products only. The products must be regularly inspected for damage. Decommission defective products immediately. Replace damaged products. Repairs are not possible.   |
|  | WARNING: Only electrically qualified personnel may install and<br>operate the product. They must observe the following safety notes.<br>The qualified personnel must be familiar with the basics of electrical<br>engineering. They must be able to recognize and prevent danger. The<br>relevant symbol on the packaging indicates that only personnel familiar<br>with electrical engineering are allowed to install and operate the product. |
|  | The products are suitable for applications in plant, controller, and electrical device engineering.   |
|  | When operating the connectors in outdoor applications, they must be separately protected against environmental influences.  |
|  | Assembled products may not be manipulated or improperly opened.   |
|  | Only use mating connectors that are specified in the technical data of the standards listed (e.g. the ones listed in the product accessories online at phoenixcontact.com/products).  |
|  | When using the product in direct connection with third-party manufacturers, the user is responsible.  |
|  | For operating voltages > 50 V AC, conductive connector housings must<br>be grounded   |
|  | Only use tools recommended by Phoenix Contact   |
|  | The installation notes/Design In documents online on the download page at phoenixcontact.com/products must be observed for this product.  |
|  | Use a protective cap to protect connectors that are not in use. The suitable accessories are available online in the accessory section of the product at phoenixcontact.com/products  |
|  | Operate the connector only when it is fully plugged in and interlocked.   |
|  | Operate the connector only when it is fully plugged in.   |
|  | • Ensure that when laying the cable, the tensile load on the connectors does not exceed the upper limit specified in the standards.   |



## Technical data

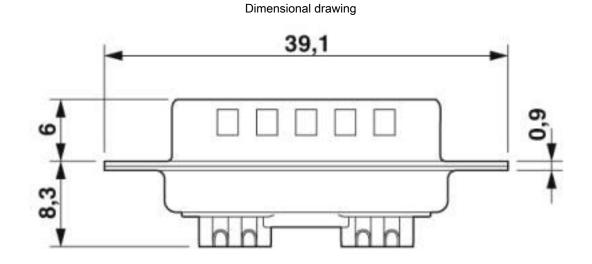
## Standards and Regulations

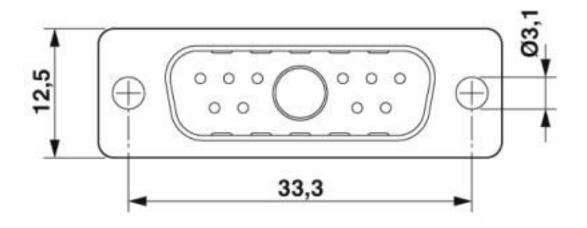
|                                    | • Observe the minimum bending radius of the cable. Lay the cable without twisting it.   |
|------------------------------------|---|
|                                    | VDE 0100/1.97 § 411.1.3.2 and DIN EN 60 204/11.98 § 14.1.3 are applicable when combining several circuits in a cable and/or connector |
| En inserventel Bredwet Consulience |   |

#### **Environmental Product Compliance**

| REACh SVHC | Lead 7439-92-1  |
|------------|---|
| China RoHS | Environmentally friendly use period: unlimited = EFUP-e |
|            | No hazardous substances above threshold values          |

## Drawings





09/11/2020 Page 3 / 8



## Classifications

## eCl@ss

| eCl@ss 10.0.1 | 27440302 |
|---------------|----------|
| eCl@ss 4.0    | 27260700 |
| eCl@ss 4.1    | 27260700 |
| eCl@ss 5.0    | 27260700 |
| eCl@ss 5.1    | 27260700 |
| eCl@ss 6.0    | 27260700 |
| eCl@ss 7.0    | 27440302 |
| eCl@ss 8.0    | 27440302 |
| eCl@ss 9.0    | 27440302 |

### ETIM

| ETIM 2.0 | EC000438 |
|----------|----------|
| ETIM 3.0 | EC000438 |
| ETIM 4.0 | EC000438 |
| ETIM 5.0 | EC001132 |
| ETIM 6.0 | EC001132 |
| ETIM 7.0 | EC001132 |

## UNSPSC

| UNSPSC 6.01   | 30211923 |
|---------------|----------|
| UNSPSC 7.0901 | 39121522 |
| UNSPSC 11     | 39121522 |
| UNSPSC 12.01  | 39121522 |
| UNSPSC 13.2   | 39121522 |
| UNSPSC 18.0   | 39121522 |
| UNSPSC 19.0   | 39121522 |
| UNSPSC 20.0   | 39121522 |
| UNSPSC 21.0   | 39121522 |

## Approvals

Approvals

#### Approvals

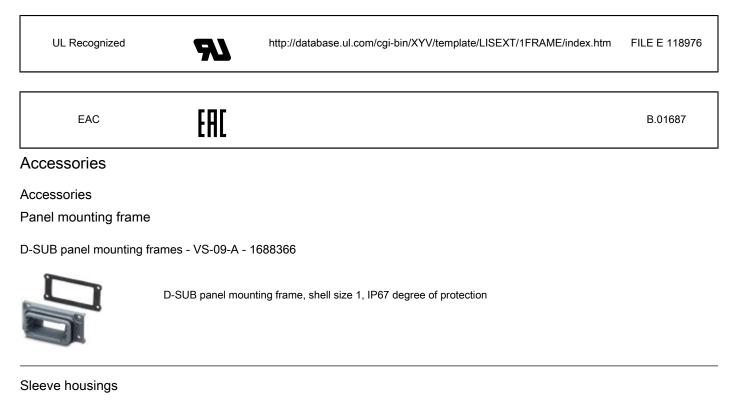
UL Recognized / EAC

#### Ex Approvals

Approval details



## Approvals



D-SUB sleeve housings - VS-15-T-20-1-S-A - 1655687



D-SUB sleeve housings, type: D-SUB 15, degree of protection: IP20, material: ABS, cable outlet: Angled, size of housing: 2, color: Bare metallic

D-SUB sleeve housings - VS-15-T-20-1-S-S - 1655674



D-SUB sleeve housings, type: D-SUB 15, degree of protection: IP20, material: ABS, cable outlet: straight, size of housing: 2, color: Bare metallic

D-SUB sleeve housings - VS-15-T-2PG11 - 1688052



D-SUB sleeve housing, shell size 2, IP67 degree of protection



### Accessories

D-SUB sleeve housings - CUC-DST-GPME-S/DSSC15 - 1419710



D-SUB sleeve housings, degree of protection: IP20, material: ABS, metal-plated, cable outlet: straight, size of housing: 2, color: Bare metallic

D-SUB sleeve housings - CUC-DST-GPME-A/DSSC15 - 1419718



D-SUB sleeve housings, degree of protection: IP20, material: ABS, metal-plated, cable outlet: angled, size of housing: 2, color: Bare metallic

D-SUB sleeve housings - CUC-DST-GZNI-S/DSSC15 - 1419724



D-SUB sleeve housings, degree of protection: IP20, material: Zinc die-cast, cable outlet: straight, size of housing: 2, color: Bare metallic

D-SUB sleeve housings - CUC-DST-GZNI-A/DSSC15 - 1419725



D-SUB sleeve housings, degree of protection: IP20, material: Zinc die-cast, cable outlet: angled, size of housing: 2, color: Bare metallic

D-SUB sleeve housings - CUC-DST-GPME-S/DSFL15 - 1419731



D-SUB sleeve housings, degree of protection: IP20, material: ABS, metal-plated, cable outlet: straight, size of housing: 2, color: Bare metallic



## Accessories

D-SUB sleeve housings - CUC-DST-GPME-A/DSFL15 - 1419732



D-SUB sleeve housings, degree of protection: IP20, material: ABS, metal-plated, cable outlet: angled, size of housing: 2, color: Bare metallic

D-SUB sleeve housings - CUC-DST-GZNI-S/DSFL15 - 1419756



D-SUB sleeve housings, degree of protection: IP20, material: Zinc die-cast, cable outlet: straight, size of housing: 2, color: Bare metallic

D-SUB sleeve housings - CUC-DST-GZNI-A/DSFL15 - 1419757



D-SUB sleeve housings, degree of protection: IP20, material: Zinc die-cast, cable outlet: angled, size of housing: 2, color: Bare metallic

#### Necessary add-on products

D-SUB power contact - VS-ST-LK-3,6/22,4/2,6 - 1688243



Power contacts, for D-SUB combination inserts, pin, solder cup, straight, rated current 20 A, gold-plated

D-SUB power contact - VS-ST-LK-3,6/22,4/4,6 - 1688269



Power contacts, for D-SUB combination inserts, pin, solder cup, straight, rated current 40 A, gold-plated



Phoenix Contact 2020 © - all rights reserved http://www.phoenixcontact.com

PHOENIX CONTACT GmbH & Co. KG Flachsmarktstr. 8 32825 Blomberg Germany Tel. +49 5235 300 Fax +49 5235 3 41200 http://www.phoenixcontact.com

## **X-ON Electronics**

Largest Supplier of Electrical and Electronic Components

Click to view similar products for D-Sub Mixed Contact Connectors category:

Click to view products by Phoenix Contact manufacturer:

Other Similar products are found below :

790-025SF-5P5NMN790-025SJ-7P7NMLDAM-7W2PCL717TWB5W5P3RL717TWB5W5PRM84L717TWP3W3P3003W3PXX56N40X3005W5PXX99E40X3005W5SXX99A30X3005W5SXX99E40X3013W6SCM99A10X3036W4PCM41A10X3036W4SCM99A10XFCE17-E2W2SS-2N0212522-7PII-468-13003W3PXX43A10X3003W3SXX56N40X3005W5PXX88N40X3008W8SXX57A30X3009W4PCT57P20X3011W1SXK99A10X3017W2SAR69C40X3024W7SCM99A10X321WA4PXK99A60X3F3SSC22S41A30XL717TWA7W2PP2SY3RDBM-17W2S-1A8N-A190-A197-1421WA4PCR50E20X09691009009096911000225000969300917609692009147096939090156017W2PCM41B30X790-061SH-36W2NMNA790-044SE-7P3MNPB790-043PE-11P2MPA790-043PB-2P2MPB790-029SB-2P2MEPA790-028PK-9P9MPA790-028PH-54P2MGA790-028PH-36P2MNA790-028PB-2P2MPA790-028PB-2P2MPA027SH-5W5MTEP790-026PH-54P2ZNUG790-026PH-54P2MP790-026PH-36P2ZNUG790-026PH-36P2MG790-026PD-3P3MP