

Please be informed that the data shown in this PDF Document is generated from our Online Catalog. Please find the complete data in the user's documentation. Our General Terms of Use for Downloads are valid (http://phoenixcontact.com/download)



Cable plug in molded plastic, length: 5 m, color of outer sheath: orange RAL 2003

#### Your advantages

- Simple and safe: 100% electrically tested and assembled ready for use
- ☑ Designs with pre-assembled cables on one or both sides
- High flexibility: customer-specific assemblies and cable lengths can be supplied



#### **Key Commercial Data**

| Packing unit           | 1 pc            |
|------------------------|-----------------|
| Minimum order quantity | 2 pc            |
| GTIN                   | 4 046356 831352 |
| GTIN                   | 4046356831352   |

#### Technical data

| Conductor length | 5 m  |
|------------------|------|
| Nominal current  | 26 A |

#### Standards and Regulations

| Safety note | WARNING: The connectors may not be plugged in or disconnected under load. Ignoring the warning or improper use may damage persons and/or property.   |
|-------------|--|
|             | WARNING: Commission properly functioning products only. The products must be regularly inspected for damage. Decommission defective products immediately. Replace damaged products. Repairs are not possible.  |
|             | WARNING: Only electrically qualified personnel may install and operate the product. They must observe the following safety notes. The qualified personnel must be familiar with the basics of electrical engineering. They must be able to recognize and prevent danger. The |



### Technical data

#### Standards and Regulations

| relevant symbol on the packaging indicates that only personnel familiar with electrical engineering are allowed to install and operate the product.  |
|--|
| The products are suitable for applications in plant, controller, and electrical device engineering.  |
| When operating the connectors in outdoor applications, they must be separately protected against environmental influences.   |
| Assembled products may not be manipulated or improperly opened.  |
| Only use mating connectors that are specified in the technical data of the standards listed (e.g. the ones listed in the product accessories online at phoenixcontact.com/products).   |
| When using the product in direct connection with third-party manufacturers, the user is responsible.   |
| • For operating voltages > 50 V AC, conductive connector housings must be grounded   |
| Ensure that the protective or functional ground has been properly connected.   |
| VDE 0100/1.97 § 411.1.3.2 and DIN EN 60 204/11.98 § 14.1.3 are applicable when combining several circuits in a cable and/or connector  |
| Only use tools recommended by Phoenix Contact  |
| The installation notes/Design In documents online on the download page at phoenixcontact.com/products must be observed for this product.   |
| Operate the connector only when it is fully plugged in and interlocked.  |
| Ensure that when laying the cable, the tensile load on the connectors does not exceed the upper limit specified in the standards.  |
| Observe the minimum bending radius of the cable. Lay the cable without twisting it.  |
| • The connector warms up in normal operation. Depending on the ambient conditions, the surface of the connector can continue to warm up. In this case, the user is responsible for posting warnings (e.g. DIN EN ISO 13732-1:2008-12). |

#### Connector specifications

| Туре                        | straight plastic-sheathed  |
|-----------------------------|----------------------------|
|                             |                            |
| Thread type                 | M23                        |
| Locking type                | Screw locking              |
| Degree of protection        | IP67, when in locked state |
| Number of positions         | 5+PE                       |
| Direction of rotation       | Standard                   |
| Type of contact             | Socket                     |
| Insertion/withdrawal cycles | 50                         |
| Contact resistance          | $< 0.3 \text{ m}\Omega$    |
| Max. current                | 30 A                       |
| Voltage                     | 630 V                      |
| Overvoltage category        | III                        |
| Degree of pollution         | 3                          |
| Rated surge voltage         | 6 kV                       |



#### Technical data

#### Connector specifications

| Ambient temperature (operation) | -40 °C 105 °C |
|---------------------------------|---------------|
|---------------------------------|---------------|

#### Cable specifications

| Type of cable                                 | PSLC11Y-J                 |
|---|---------------------------|
| Shielded                                      | yes                       |
| Cable structure                               | 4 x 2.5 mm² + 2 x 1.5 mm² |
| Cable structure (AWG)                         | 14 AWG/4c + 16 AWG/1pr    |
| External cable diameter                       | 13.8 mm                   |
| Outer sheath, material                        | TPU                       |
| Material wire insulation                      | TPM                       |
| External sheath, color                        | orange RAL 2003           |
| Nominal voltage, cable                        | 1000 V                    |
| Test voltage                                  | 4 kV (2 kV signal)        |
| Rated current                                 | 26 A                      |
| Smallest bending radius, movable installation | 138 mm                    |
| Ambient temperature for fixed installation    | -50 °C 80 °C              |
| Ambient temperature for flexible installation | -20 °C 70 °C              |

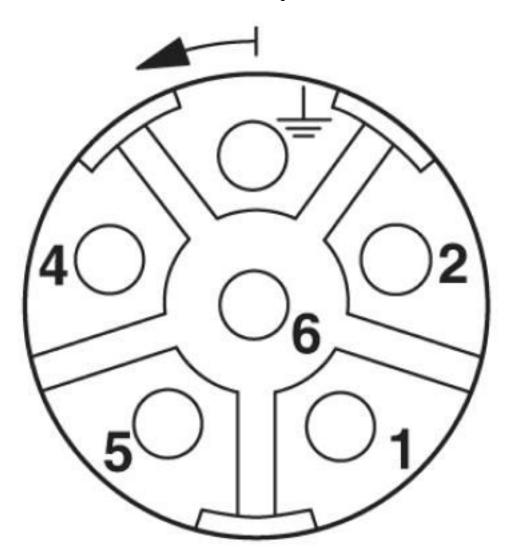
### **Environmental Product Compliance**

| REACh SVHC | Lead 7439-92-1   |
|------------|--|
| China RoHS | Environmentally Friendly Use Period = 50 years   |
|            | For details about hazardous substances go to tab "Downloads",<br>Category "Manufacturer's declaration" |

### **Drawings**

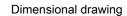


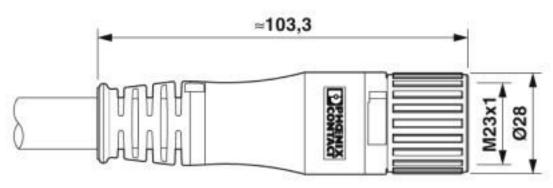
Schematic diagram



Connector pin assignment

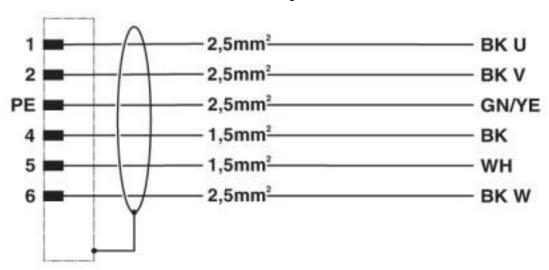






Dimensional drawing

Circuit diagram



Contact assignment of M23 plugs/sockets

#### Classifications

#### eCl@ss

| eCl@ss 10.0.1 | 27060106 |
|---------------|----------|
| eCl@ss 4.0    | 27060300 |
| eCl@ss 4.1    | 27060300 |
| eCl@ss 5.0    | 27061800 |
| eCl@ss 5.1    | 27061800 |
| eCl@ss 6.0    | 27062000 |
| eCl@ss 7.0    | 27062011 |
| eCl@ss 8.0    | 27062011 |
| eCl@ss 9.0    | 27062011 |



#### Classifications

#### **ETIM**

| ETIM 3.0 | EC001121 |
|----------|----------|
| ETIM 4.0 | EC001855 |
| ETIM 5.0 | EC001578 |
| ETIM 6.0 | EC001578 |
| ETIM 7.0 | EC003250 |

#### **UNSPSC**

| UNSPSC 6.01   | 26121604 |
|---------------|----------|
| UNSPSC 7.0901 | 26121604 |
| UNSPSC 11     | 26121604 |
| UNSPSC 12.01  | 26121604 |
| UNSPSC 13.2   | 26121604 |
| UNSPSC 18.0   | 39121465 |
| UNSPSC 19.0   | 39121465 |
| UNSPSC 20.0   | 39121465 |
| UNSPSC 21.0   | 39121465 |

### Approvals

Approvals

Approvals

EAC

Ex Approvals

Approval details

EAC EHI B.00286/19

#### Accessories

Accessories

Conductor marking



#### Accessories

Insert label - PABA WH/15 - 1013151



Insert label, Strip, white, unlabeled, can be labeled with: CMS-P1-PLOTTER, mounting type: thread on, cable diameter range: 0.6 ... 50 mm, lettering field size: 15 x 4 mm, Number of individual labels: 20

Insert label - PABA YE/15 - 1013698



Insert label, Strip, yellow, unlabeled, can be labeled with: CMS-P1-PLOTTER, mounting type: thread on, cable diameter range: 0.6 ... 50 mm, lettering field size: 15 x 4 mm, Number of individual labels: 20

Insert label - PABA RD/15 - 1013944



Insert label, Strip, red, unlabeled, can be labeled with: CMS-P1-PLOTTER, mounting type: thread on, cable diameter range: 0.6 ... 50 mm, lettering field size: 15 x 4 mm, Number of individual labels: 20

#### **Cutting tools**

Diagonal cutter - CUTFOX-S VDE - 1212207



Diagonal cutter for hard (piano wire) and soft wires, VDE 1000 V AC/1500 V DC tested

#### Marker carrier cable

Conductor marker carrier - PATG 5/23 - 0808024



Conductor marker carrier, transparent, unlabeled, mounting type: slide-on, cable diameter range: 10 ... 14 mm, lettering field size: 23 x 4 mm

Marker pen



#### Accessories

Marker pen - B-STIFT - 1051993



Marker pen, for manual labeling of unprinted Zack strips, smear-proof and waterproof, line thickness 0.5 mm

#### Stripping tool

Stripping tool - WIREFOX 10 - 1212150



Stripping tool, for cables and conductors from 0.02 - 10 mm<sup>2</sup>, self-adjusting, stripping length of up to 18 mm, cutting capacity of up to 10 mm² stranded/1.5 mm² solid, replaceable stripping blade

Phoenix Contact 2020 @ - all rights reserved http://www.phoenixcontact.com

PHOENIX CONTACT GmbH & Co. KG Flachsmarktstr. 8 32825 Blomberg Germany Tel. +49 5235 300

Fax +49 5235 3 41200

http://www.phoenixcontact.com

## **X-ON Electronics**

Largest Supplier of Electrical and Electronic Components

Click to view similar products for Sensor Cables / Actuator Cables category:

Click to view products by Phoenix Contact manufacturer:

Other Similar products are found below:

```
60963 60964 703000D02F2002 703001D02F0602 703001D02F300 704000D02F120 773032K02F030 802027107404-1 802027213811-1 804001A09M150 805001A09M0502 84914-0235 84914-0237 885030A09M020 8R4J30E03C3003 1200651332 1200651713 1200660844 1200660845 1200661173 1200680071 1200720053 1200720081 1200720099 1200720217 1200800231 1200860125 1200870123 1200980102 1200650267 1200650298 1200660183 1200660782 1200660849 1200661295 1200661297 1200661342 1200661343 1200670080 1200670020 1200670220 1200680331 1200720252 1200730184 1200860344 1200870359 1200870643 1200980008 1200980031 1210502211 1210400542
```