

Please be informed that the data shown in this PDF Document is generated from our Online Catalog. Please find the complete data in the user's documentation. Our General Terms of Use for Downloads are valid (http://phoenixcontact.com/download)



Cable connector, M23 PRO, straight, shielded: yes, Screw locking, M23, No. of pos.: 12, type of contact: Socket, Crimp connection, cable diameter range: 3 mm ... 15 mm

Your advantages

- Solutions with cross-manufacturer compatibility for standard and fast locking systems
- Reliable under the harshest conditions: cable connectors with vibration brake
- Modern, consistent design for highly convenient operation



Key Commercial Data

| Packing unit | 1 pc |
|--------------|-----------------|
| GTIN | 4 055626 618456 |
| GTIN | 4055626618456 |

Technical data

Temperature range

| Ambient temperature | -40 °C 125 °C |
|---------------------|---------------|

Standards and Regulations

| Safety note | WARNING: The connectors may not be plugged in or disconnected under load. Ignoring the warning or improper use may damage persons and/or property. |
|-------------|--|
| | WARNING: Commission properly functioning products only. The products must be regularly inspected for damage. Decommission defective products immediately. Replace damaged products. Repairs are not possible. |
| | WARNING: Only electrically qualified personnel may install and operate the product. They must observe the following safety notes. The qualified personnel must be familiar with the basics of electrical engineering. They must be able to recognize and prevent danger. The relevant symbol on the packaging indicates that only personnel familiar with electrical engineering are allowed to install and operate the product. |



Technical data

Standards and Regulations

| The products are suitable for applications in plant, controller, and electrical device engineering. |
|--|
| When operating the connectors in outdoor applications, they must be separately protected against environmental influences. |
| Assembled products may not be manipulated or improperly opened. |
| Only use mating connectors that are specified in the technical data of the standards listed (e.g. the ones listed in the product accessories online at phoenixcontact.com/products). |
| When using the product in direct connection with third-party manufacturers, the user is responsible. |
| • For operating voltages > 50 V AC, conductive connector housings must be grounded |
| Ensure that the protective or functional ground has been properly connected. |
| VDE 0100/1.97 § 411.1.3.2 and DIN EN 60 204/11.98 § 14.1.3 are applicable when combining several circuits in a cable and/or connector |
| Only use tools recommended by Phoenix Contact |
| The installation notes/Design In documents online on the download page at phoenixcontact.com/products must be observed for this product. |
| Operate the connector only when it is fully plugged in and interlocked. |
| Ensure that when laying the cable, the tensile load on the connectors does not exceed the upper limit specified in the standards. |
| Observe the minimum bending radius of the cable. Lay the cable without twisting it. |
| • The connector warms up in normal operation. Depending on the ambient conditions, the surface of the connector can continue to warm up. In this case, the user is responsible for posting warnings (e.g. DIN EN ISO 13732-1:2008-12). |

Data of the insulating body

| Note | Order information: Order crimp contacts Ø 1 mm separately |
|---|---|
| Coding | N |
| Insulator material | PA 6.6 |
| Contact connection method | Crimp connection |
| Type of contacts | Socket |
| Application | Signal |
| Number of positions | 12 |
| Direction of rotation | Standard |
| Contact diameter of signal contacts | 1 mm |
| Litz wire cross section of signal contacts min. | 0.08 mm² |
| Litz wire cross section of signal contacts max. | 1 mm² |
| Nominal current per signal contact | 8 A |
| Note | for max. connection cross section |
| Rated voltage of signal contact | 150 V |
| Rated surge voltage | 2.5 kV |
| Overvoltage category | III |



Technical data

Data of the insulating body

| Degree of pollution | 3 |
|---------------------|-----------------------------------|
| Note | for max. connection cross section |

Housing data

| Housing material | GD-Zn |
|--|--------------------------|
| Type of locking | Screw locking |
| Degree of protection (when plugged in) | IP66 / IP68 (2 m / 24 h) |
| Thread type | M23 |

Cable seal data

| Cable diameter | 3 mm 15 mm (Universal gasket) |
|------------------|-------------------------------|
| Sealing material | FKM |

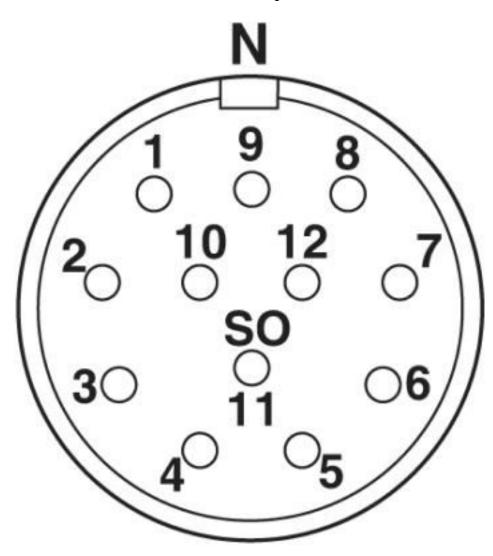
Environmental Product Compliance

| China RoHS | Environmentally Friendly Use Period = 50 years |
|------------|---|
| | For details about hazardous substances go to tab "Downloads", Category "Manufacturer's declaration" |

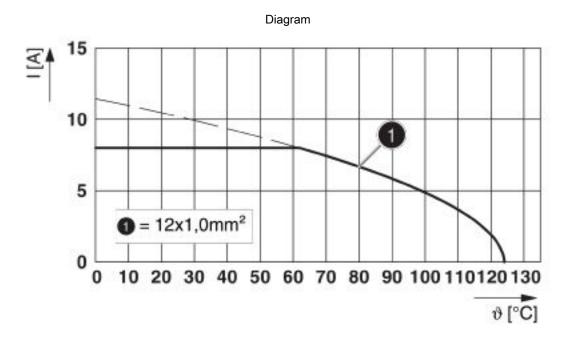
Drawings



Schematic diagram

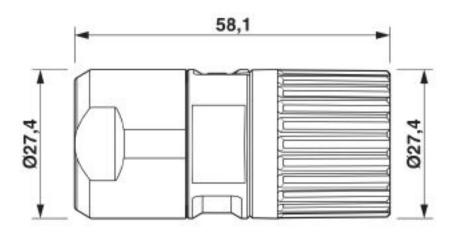






I = current strength, θ = ambient temperature, 12x 8 A

Dimensional drawing



Technical drawings can be found under Downloads

Classifications

eCl@ss

| eCl@ss 10.0.1 | 27440102 |
|---------------|----------|
| eCl@ss 8.0 | 27440102 |



Classifications

eCl@ss

| eCl@ss 9.0 | 27440102 |
|------------|----------|
|------------|----------|

ETIM

| ETIM 5.0 | EC002635 |
|----------|----------|
| ETIM 6.0 | EC002061 |

Approvals

Approvals

Approvals

UL Recognized / cUL Recognized

Ex Approvals

Approval details

| UL Recognized http: | http://database.ul.com/cgi-bin/XYV/template/LISEXT/1FRAME/index.htm E335019-20141210 | |
|---------------------|--|--|
| | | |
| Nominal voltage UN | 150 V | |
| Nominal current IN | 4 A | |
| mm²/AWG/kcmil | 20 | |

| cUL Recognized | .7 | http://database.ul.com/cgi-bin/XYV/template/LISEXT/1FRAME/index.htm E335019-20141210 | |
|--------------------|-----------|--|-------|
| | | | |
| Nominal voltage UN | | | 150 V |
| Nominal current IN | | | 3 A |
| mm²/AWG/kcmil | | | 20 |

Accessories

Accessories

Circular connectors (device side)



Accessories

Hook wrench - SF-Z0027 - 1607455



Hook wrench

Crimp contact

Crimp contact - RC-12S2000 - 1599600



Crimp contact, turned, Single contact, contact diameter: 1 mm, crimp range: 0.14 mm² ... 0.56 mm²

Crimp contact - RC-11S2000 - 1596772



Crimp contact, turned, Single contact, contact diameter: 1 mm, crimp range: 0.08 mm² ... 0.22 mm²

Crimp contact - RC-1KS2000 - 1602998



Crimp contact, turned, Single contact, contact diameter: 1 mm, crimp range: $0.5\ mm^2\dots 1\ mm^2$

Crimp contact - RC-22S2000 - 1603327



Crimp contact, rolled, Single contact, contact diameter: 1 mm, crimp range: 0.22 mm² ... 0.56 mm²



Accessories

Crimp contact - RC-22S2300 - 1603330



Crimp contact, rolled, Taped articles, number of pieces per reel: 500, contact diameter: 1 mm, crimp range: 0.22 mm² ... 0.56 mm²

Crimp contact - RC-22S2400 - 1603332



Crimp contact, rolled, number of pieces per reel: 10000, contact diameter: 1 mm, crimp range: 0.22 mm² ... 0.56 mm²

Mounting material

Torque screwdriver - SF-Z0028 - 1607456



Torque screwdriver

Special wrench - RF-Z0007 - 1614347



Special wrench

Phoenix Contact 2020 © - all rights reserved http://www.phoenixcontact.com

PHOENIX CONTACT GmbH & Co. KG Flachsmarktstr. 8 32825 Blomberg Germany

Tel. +49 5235 300 Fax +49 5235 3 41200

http://www.phoenixcontact.com

X-ON Electronics

Largest Supplier of Electrical and Electronic Components

Click to view similar products for Circular Metric Connectors category:

Click to view products by Phoenix Contact manufacturer:

Other Similar products are found below:

600X518037X 6STD15PCR99B70A 8R4000A16M020 8R5000A16M005 1200910002 1203580030 1200910008 1200910011 1300140094 130203-0054 1300140026 1300150099 RF-12S1N8A90DU 1-3637-600-5205 1612618 21036836414 8R4006A16M010 1604232 1R3006A20M005 RF-12P1N8A90DU 41-40011 42-00006 42-01015 4-22279-4 4-22281-1 4-22284-9 43-00113 43-01088 43-01203 41-40013 42-00008 43-00343 43-01026 43-01162 43-01173 43-10000 XS3P-M421-2 600X518050X SACC-DSI-FS-5P-PG9-L180 SC 8R5006A16M020 8R5006A16M005 8R4000A16M010 6-22279-3 1605332 N03FA03144 1300140077 43-16213 43-01338 XS2RD4265 XS2R-D426-1