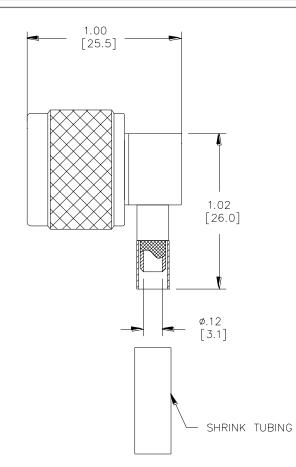


Model 73049

N Type Right-Angle Plug, 50 Ohm, Crimp Type, RG 55, 142



Model 73049 N Type Right-Angle Plug, 50 Ohm, Crimp Type, RG 55, 142



Features

- DC 6GHz bandwidth.
- Connectors are precision machined.
- Meets interface requirements MIL-C-39012.
- Connector accepts cable types RG/U: 55, 142

Materials

Center Conductor, Male: Brass, Gold Plated Connector Body: Brass, Nickel Plated Crimp Ferrule: Copper, Nickel Plated Insulators: PTFE Gasket: Silicone Rubber

Specifications

Impedance:	50Ω	
Frequency Range:	DC – 6GHz	
Contact Resistance:		
Center Conductor:	≤1.0 mΩ	
Outer Conductor:	≤0.2 mΩ	
Insulation Reistance:	≥ 5000 MΩ	
Dielectric Withstand Voltage:	1500V	
For CE compliance, do not hold in hand when		
voltages exceed 33 Vrms / 70 Vdc.		
VSWR:	≤1.5	
Number of Insertions:	500 cycles minimum	

Ordering Information

Model: 73049

All dimensions are in inches. Tolerances (except noted): $.xx = \pm .02$ " (,51 mm), $.xxx = \pm .005$ " (,127 mm). All specifications are to the latest revisions. Specifications are subject to change without notice. Registered trademarks are the property of their respective companies.

USA: Sales: 800-490-2361 Technical Support: technicalsupport@pomonatest.com Fax: 425-446-5844 Europe: 31-(0) 40 2675 150 International: 425-446-5500 Where to Buy: www.pomonaelectronics.com



Model 73049

N Type Right-Angle Plug, 50 Ohm, Crimp Type, RG 55, 142

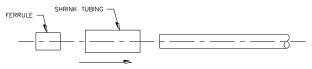
Cable Types and Crimp Die Information			
Connector	r Model #	Cable Groups	Crimp Die Cavity Size for Outer Ferrule
730	49	RG 55, 142	.230 (5.9)

Cable Assembly Instructions

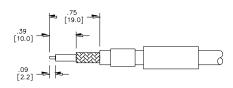
1. CUT CABLE END EVENLY AND PERPENDICULAR

EVEN CUT

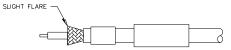




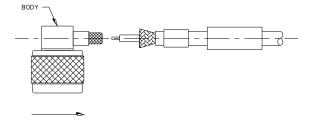
3. STRIP CABLE JACKET, BRAID AND DIELECTRIC TO SPECIFICATION LENGTHS.



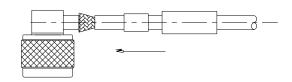
4. FLARE BRAD END SLIGHTLY.



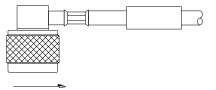
5. SLIDE CONNECTOR BODY OVER CENTER CONDUCTOR.

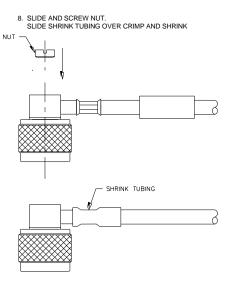


6. SLIDE OUTER FERRULE OVER BRAID AND UP AGAINST BODY ASSEMBLY



7. CRIMP OPUTER FERRULE WITH APPRORIATE CRIMP TOOL.





USA: Sales: 800-490-2361 Technical Support: technicalsupport@pomonatest.com Fax: 425-446-5844 Europe: 31-(0) 40 2675 150 International: 425-446-5500 Where to Buy: www.pomonaelectronics.com

All dimensions are in inches. Tolerances (except noted): $.xx = \pm .02$ " (,51 mm), $.xxx = \pm .005$ " (,127 mm). All specifications are to the latest revisions. Specifications are subject to change without notice. Registered trademarks are the property of their respective companies.

X-ON Electronics

Largest Supplier of Electrical and Electronic Components

Click to view similar products for RF Connectors / Coaxial Connectors category:

Click to view products by Pomona manufacturer:

Other Similar products are found below :

 8915-1511-000
 89674-0827
 6001-7071-019
 6002-7051-003
 6002-7551-202
 6059674-1
 619550-1
 630059-000
 M39030/3-01N
 M3933/25

 36N
 6500-7071-046
 6769
 CX050L2AQ
 7002-1542-011
 7004-1512-000
 7009-1511-004
 7010-1511-000
 7029-1511-060
 7101-1541-010

 7101-1571-002
 7105-1521-002
 7145-1521-002
 7203-1571-003
 7209-1511-011
 7210-1511-015
 7210-1511-019
 73137-5015
 73216-2241

 7325-1512-000
 73404-2300
 7405-1521-005
 7405-1521-005
 7406-1521-005
 8527
 8547
 FS11V
 8808-1511-001
 9049-9513-000
 9074-9513

 000
 9101-9573-002
 910A205F
 9130-9573-002
 PL11SC-026
 PL375-33
 PL40-5
 PL71-9
 PL74C-221
 PL75MC-217
 PL803-7
 980-8666-005