POSB12300A series

Pos

12V / 3A Wall mounted type AC/DC adaptor



• Universal AC input / Full range

• ErP step II / CEC level VI compliance

• No load power consumption P < 0.075W

• Protections: Overload / Short circuit / Over Voltage











MODEL	POSB 12300A
OUTPUT	
Rated Voltage	12V
Rated Current	3A
Current Range	0 ÷ 3A
Rated Power	36W
Line Regulation	± 2%
Load Regulation	± 5%
Tolerance	± 8%
Ripple & Noise (max.)	150mV _{P-P}
Setup, RiseTime	1000ms, 20ms / 230VAC at full load
Hold up Time (typ.)	10ms / 230VAC at full load

INPUT	
Voltage Range	90 ÷ 264VAC
Frequency Range	47 ÷ 63Hz
Efficiency (typ.)	80.73%
AC Current (typ.)	0.2A / 230VAC
No load Power Consumption (max.)	0.075W

PROTECTIONS	
Overload	Range: 140-180%
	Type: fold forward mode(current rises, voltage drops) to 3V next hiccup mode, auto-recovery.
Short Circuit	Type: hiccup mode, auto-recovery.
Over Voltage	Type: auto-recovery.
OverTemperature	140°C±10°C(detect on main control IC)

POSB12300A series



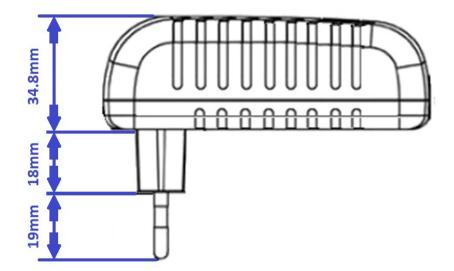
12V / 3A Wall mounted type AC/DC adaptor

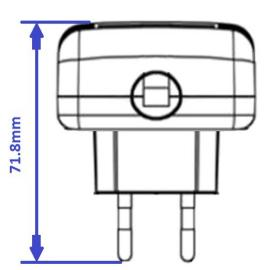
WORKING ENVIRONMENT		
Working Temperature	-10°C ÷ 45°C	
Working Humidity	5 ÷ 90% RH non-condensing	
Storage Temperature and Humidity	-20°C ÷ 85°C, 5 ÷ 90% RH non-condensing	

SAFETY and EMC REGULATIONS			
Safety Standards	Compliance to EN 62368		
Withstand Voltage	IN/OUT: 3.6kVAC		
Isolation Resistance	IN/OUT: 50MΩ/500VDC/25°C/70%		
EMC Emission	Compliance to EN55032		
EMC Immunity	Compliance to EN61000-4-2, -3, -4, -5		
Harmonic Current	Compliance to EN61000-3-3; EN61000-3-2		

OTHERS		
DC wire and plug	Wire: 20AWG*2C, length = 1200mm	Plug: 2.1/5.5, positive inside
Net Weight / Dimensions	155g / 108 x 50 x 71.8mm (L x W x H)	

MECHANICAL SPECIFICATION





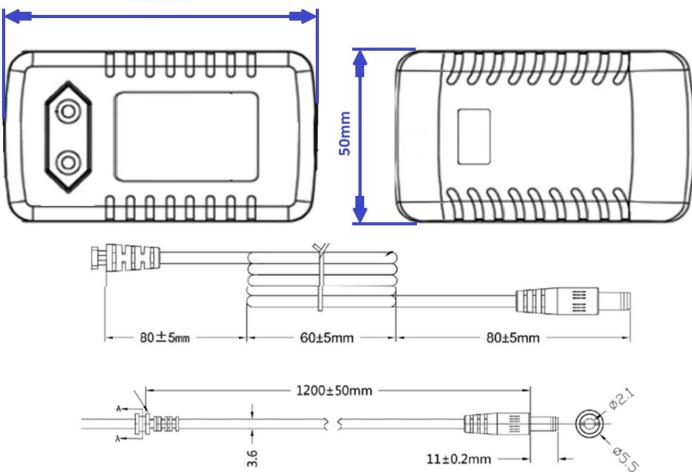
POSB12300A series



12V / 3A Wall mounted type AC/DC adaptor

MECHANICAL SPECIFICATION: DC wire and plug

108mm



*MODEL	DC PLUG	X [mm}	Y [mm]	Polarity	
POSB12300A	5.5x2.1mm	5.5	2.1	center positive	_10mm_
POSB12300A-25	5.5x2.5mm	5.5	2.5	center positive	Tomm
POSB12300A-13	3.5x1.3mm	3.5	1.3	center positive	
POSB12300A-40	4.0x1.7mm	4.0	1.7	center positive	$\overline{}$
POSB12300A-48	4.8x1.7mm	4.8	1.7	center positive	
POSB12300A-CN	5.5x2.1mm	5.5	2.1	center negative	(x (C) Y
POSB12300A-25-CN	5.5x2.5mm	5.5	2.5	center negative	•
POSB12300A-13-CN	3.5x1.3mm	3.5	1.3	center negative	
POSB12300A-40-CN	4.0x1.7mm	4.0	1.7	center negative	
POSB12300A-48-CN	4.8x1.7mm	4.8	1.7	center negative	

- 1. All parameters NOT specially mentioned are measured at 230VAC input, rated load and 25 °C of ambient temperature.
- $2. \textit{ Ripple \& noise are measured at 20MHz of bandwidth by using a 12" twisted pair-wire terminated with a 0.1 \mu F i 47 \mu F parallel capacitor.}$
- 3. Tolerance includes set up tolerance, line regulation and load regulation.
- 4. Setup and rise time is measured from 0 to 90% rated output voltage.
- 5. Power supply is considered as component not indented to apply by end-user. Power supply meets safety and EMC standards however the final equipment with power supply must be re-quality to comply with EMC Directives.

X-ON Electronics

Largest Supplier of Electrical and Electronic Components

Click to view similar products for POS manufacturer:

Other Similar products are found below:

POSB12200A POS05200A-WH POS15200D POSC09100A-25 POS15100D POSB05310A-2USB POSC24100A-25 POSB12200A-WH25
POSB09100A-WH POSB12300D-2555 POSC12500D-C8-25 POS05300A-USB-C POSB12150A POSC12333D-C14-25 POSC24150A-H2555 POSC12300D-C8-25 POSB12500D-2555 POS12200A-25 POSB06100A POSB12100D-2555 POS12150A-WH POSB24050A
POSB12200D-2555 POSC12200A-25 POS24100A-25 POSB12200D POSC18333D-C14 POSB05200A-USBC POS05200A-2555
POS05200A-WH13 POSC24150A-H POS05200A-2555L POSB12300D POSB24100A POSB12200A-WH POSB12200A-25 POSB12300A-WH POSC12100D-C14 POSC09100A POSC24100A-H POSC12100A-25 POSC12500D-C14 POSC20600D-2555-C14 POSC07100A
POSC17100A POSB12050A-WH POSB12150A-WH POSC12125A-25 POS06100A-WH POSB05400A-USBC