## POSC12200A-H-2555-WH series

12V / 2A Wall mounted type AC/DC adaptor



#### **■** Features:

- Universal AC input / Full range
- ErP step II / CEC level VI compliance
  - MTBF >100.000 h
- Protections: Overload / Short circuit / Over Voltage











### **ELECTRICAL SPECIFICATION**

MODEL	POSC12200A-H-2555-WH				
OUTPUT					
Rated Voltage	12V				
Rated Current	2A				
Current Range	0 ÷ 2A				
Rated Power	24W				
Line Regulation	± 5%				
Load Regulation	± 5%				
Tolerance [3]	± 8%				
Ripple & Noise (max.) [2]	200mV <sub>P-P</sub>				
Rise Time [4]	100ms / 230VAC at 10% to 90% load				
Hold up Time (typ.)	3ms / 230VAC at full load				

INPUT	
Voltage Range	90 ÷ 264VAC
Frequency Range	47 ÷ 63Hz
Efficiency (typ.)	86.20% - Input115/230Vac / Average (25%+50%+75%+100%) /4
AC Current (typ.)	0.6A / 230VAC
No load Power Consumption (max.)	<0.10W

PROTECTIONS	
Overload	2.2A-4A
	Auto-recovery.
Short Circuit	Type: hiccup mode, auto-recovery.
Over Voltage	Type: auto-recovery.

# POSC12200A-H-2555-WH series



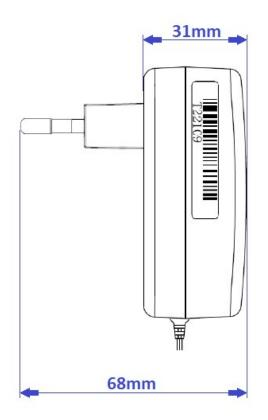
12V / 2A Wall mounted type AC/DC adaptor

WORKING ENVIRONMENT		
Working Temperature	-5°C ÷ 40°C	
Working Humidity	5 ÷ 95% RH non-condensing	
Storage Temperature and Humidity	-40°C ÷ 85°C, 5 ÷ 90% RH non-condensing	

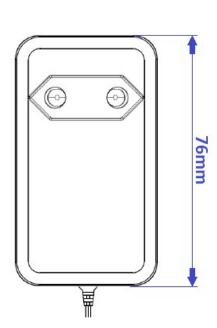
SAFETY and EMC REGULATIONS			
Safety Standards	Compliance to EN 62368		
Withstand Voltage	IN/OUT: 3.6kVAC		
Isolation Resistance	IN/OUT: 50MΩ/500VDC/25°C/70%		
EMC Emission	Compliance to EN55032		
EMC Immunity	Compliance to EN61000-4-2, -3, -4, -5		
Harmonic Current	Compliance to EN61000-3-3; EN61000-3-2		

OTHERS		
DC wire and plug	Wire: 20AWG*2C, length = 1500mm	DC Plug: 2.5/5.5mm, center positive
Net Weight / Dimensions	103g / 69.4x 30.0 x 64.1mm (L x W x H)	

#### MECHANICAL SPECIFICATION





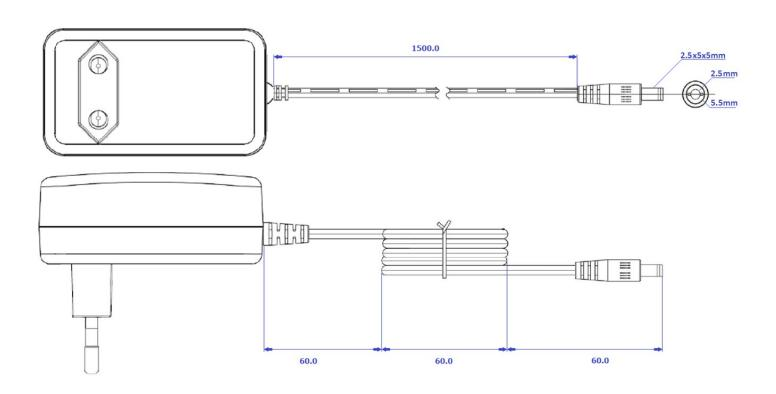


### POSC12200A-H-2555-WH series



12V / 2A Wall mounted type AC/DC adaptor

#### MECHANICAL SPECIFICATION: DC wire and plug



MODEL	DC PLUG	X [mm}	Y [mm]	Polarity	
POSC12200A-H-WH	5.5x2.1mm	5.5	2.1	center positive	10mm
POSC12200A-H-2555-WH	5.5x2.5mm	5.5	2.5	center positive	
POSC12200A-H-1335-WH	3.5x1.3mm	3.5	1.3	center positive	
POSC12200A-H-1740-WH	4.0x1.7mm	4.0	1.7	center positive	
POSC12200A-H-1748-WH	4.8x1.7mm	4.8	1.7	center positive	
POSC12200A-H-CN-WH	5.5x2.1mm	5.5	2.1	center negative	xi
POSC12200A-H-2555-CN-WH	5.5x2.5mm	5.5	2.5	center negative	
POSC12200A-H-1335-CN-WH	3.5x1.3mm	3.5	1.3	center negative	
POSC12200A-H-1740-CN-WH	4.0x1.7mm	4.0	1.7	center negative	
POSC12200A-H-1748-CN-WH	4.8x1.7mm	4.8	1.7	center negative	

- $1. \ All \ parameters \ NOT \ specially \ mentioned \ are \ measured \ at \ 230VAC \ input, \ rated \ load \ and \ 25^{\circ}C \ of \ ambient \ temperature.$
- 2. Ripple & noise are measured at 20MHz of bandwidth by using a 12" twisted pair-wire terminated with a  $0.1\mu F$  i  $47\mu F$  parallel capacitor.
- 3. Tolerance includes set up tolerance, line regulation and load regulation.
- 4. Setup and rise time is measured from 0 to 90% rated output voltage.
- 5.Power supply is considered as component not indented to apply by end-user. Power supply meets safety and EMC standards however the final equipment with power supply must be re-quality to comply with EMC Directives.

### **X-ON Electronics**

Largest Supplier of Electrical and Electronic Components

Click to view similar products for Wall Mount AC Adapters category:

Click to view products by POS manufacturer:

Other Similar products are found below:

ADP-163 E ADP-167 J ADP-159 A PSAC05A-050L6 DA10-050US WSU075-1000-R13 WSU120-2000-R13 WSU180-1330-13 WSU120-2000-R13 WSU150-0800-13 WSU075-3200-13 WSU090-2500-13 WSU050-2000-R13 WSU240-1000-13 WSU150-0560-13 WSU240-0500-R13 WSU075-1500-13 WSU050-3000-13 WSU120-1500-R13 WSU120-1500-R13 WSU240-0750-13 WSU090-2500-R13 WSU240-1500-R13 WSU180-0660-R13 WSU090-R13 WS