## **DIN60W15**

15V/60W Din Rail Power Supply



#### ■ Features:

- Constant voltage design
- European AC input range
- Protections: Short circuit / Overload / Over voltage / Over temperature
  - Cooling by free air convection
    - Isolation class II
  - Can be installed on DIN Rail TS-35/7 or 15
    - MTBF 200.000 h



### **ELECTRICAL SPECIFICATION**



MODEL	DIN60W15
OUTPUT	
Rated Voltage	15V
Rated Current	4A
Current Range	0 ÷ 4A
Rated Power	60W
No Output Voltage (max)	16V
Voltage Adjustment Range [6]	13.5-17V
Line Regulation	± 1%
Load Regulation	± 2%
Tolerance [3]	± 5%
Ripple & Noise (max.) [2]	150mV <sub>P-P</sub>
Setup,Rise Time [4]	max. 460ms, max. 30ms / 230VAC at full load
Hold up Time (typ.)	110ms at full load and 230VAC nominal line

INPUT						
Voltage Range	180 ÷ 264VAC					
Frequency Range	47 ÷ 63Hz					
Inrush current (max.)	40A at 230	VAC cold start at	25°C			
Efficiency (typ.)	83.23% - A	verage (25%+50%	%+75%+100%)/4			
AC Current (typ.)	0.7A / 230	VAC				
Leakage current	<1.5mA at 50/60Hz 240VAC INPUT					
Max. No. Of PSU on Circuit Breaker	B10	B16	C10	C16	D10	D16
	8	13	8	13	17	27
No load Power Consumption (max.)	<0.5W					

# **DIN60W15**



15V/60W Din Rail Power Supply

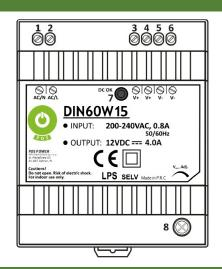
PROTECTIONS	
Over Current	Range 120 ÷ 200%
	Type: hiccup mode. Recovers automatically after fault condition is removed.
Short Circuit	Type: hiccup mode. Recovers automatically after fault condition is removed.
Over Voltage	22-30V
	Type: hiccup mode. Recovers automatically after fault condition is removed.
OverTemperature	Range: NTC detect
	Type: shut down output voltage. Re-power on to recovery.

WORKING ENVIRONMENT	
Working Temperature	-20°C $\div$ +50°C, ambient derate each output at 4.0% per degree from 50°C to 60°C
Operating humidity	5 ÷ 95% RH non-condensing
Storage Temperature and Humidity	-40°C ÷ +85°C, 5 ÷ 95% RH (non-condensing)

SAFETY and EMC REGULATIONS	
Safety Standards	Compliance to EN 62368-1
Withstand Voltage	IN/OUT: 3kVAC, IN/GND: 2kVAC, OUT/GND: 0.5kVAC
EMC Emission	Compliance to EN55032
EMC Immunity	Compliance to EN55035
Harmonic Current	Compliance to EN61000-3-2; EN61000-3-3

OTHERS	
Dimensions	78 x 93 x 56mm (L x W x H)
Weight and Packing	241g; 50pcs./box; weight box and dimensions: 13kg; 45.6 x 22 x 34 cm
MECHANICAL SPECIFICATION	

	PIN ASSIGNMENT
NO.	Assignment
1	Input: AC/N
2	Input: AC/L
3,4	Output: Uоυт +
5,6	Output: Uоит -
7	LED indication for power on
8	Uоит adjustment

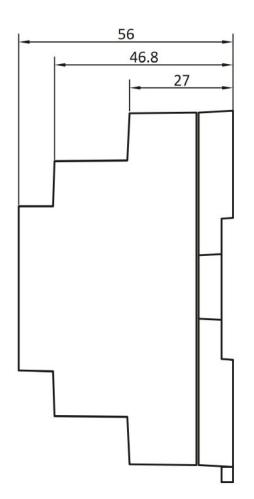


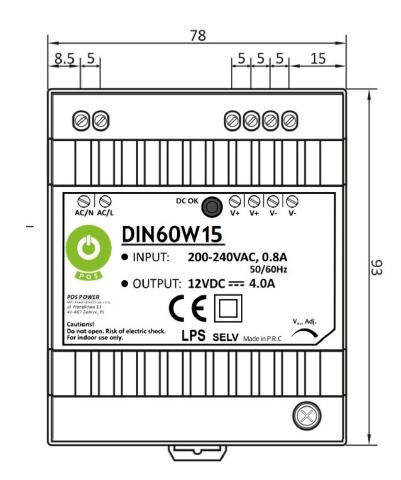
## **DIN60W15**

15V/60W Din Rail Power Supply



#### **MECHANICAL SPECIFICATION:**





- 1. All parameters NOT specially mentioned are measured at 230VAC input, rated load and 25°C of ambient temperature.
- 2. Ripple & noise are measured at 20MHz of bandwidth by using a 12" twisted pair-wire terminated with a 0.1µF i 47µF parallel capacitor.
- 3. Tolerance includes set up tolerance, line regulation and load regulation.
- 4. Setup and rise time is measured from 0 to 90% rated output voltage.
- 5. Power supply is considered as component not indented to apply by end-user. Power supply meets safety and EMC standards however the final equipment with power supply must be re-quality to comply with EMC Directives.
- 6. By built-in potentiometer.

### **X-ON Electronics**

Largest Supplier of Electrical and Electronic Components

Click to view similar products for DIN Rail Power Supplies category:

Click to view products by POS manufacturer:

Other Similar products are found below:

PS-3015 DVP01PU-S PS-C24024 ADNB040-24-1PM-C SS14011524 PSW-12024 PSC-6024 S8T-BUS03 PS-S4024 PS-10024 PS-C12024 PSC-2024 PSC-4048 PSC-15124 PSC-48148 TRIO-PS-2G/1AC/12DC/5/C2LP PSS18/24/0.75 PSD-A120W12 NDR-7524 NDR-12024 787-1200. AMED75-48SJZ 787-1007 1SVR427043R1200 50995 50903 50997 EL50-D 18924-9989 50996 HDN-3024 ISEDR-120-24 1335699 1335698 POS DIN30W24 SPB-015-12 EL50-B 50905 DRB240-48-1 CFM50S360-SD DRS-480-48 POS DIN30W15 POS MDIN60W12 18924-9988 CFM70S480-SD HDN-3012 DRB480-48-3-A1 CFM50S240-SD DRB480-24-3-A0 DRB240-24-3-A0