# HS/HSL Supercapacitors Hybrid cylindrical cells





## Description

Eaton hybrid supercapacitors are high reliability, high power, ultra-high capacitance energy storage devices utilizing proprietary materials and processes. This combination of advanced technologies allows Eaton to offer a wide variety of capacitor solutions tailored to applications for backup power, pulse power and hybrid power systems.

They can be applied as the sole energy storage or in combination with batteries to optimize cost, life time and run time. System requirements can range from a few microwatts to hundreds of watts.

All products feature low ESR for high power density with environmentally friendly materials for a green power solution. Eaton supercapacitors are maintenance-free with design lifetimes up to 20 years\* and operating temperatures down to -25 °C (HSL) and up to +85 °C (HS)

## Features and benefits

- 3.8 V operating voltage for high energy
- Low ESR for high power density
- Up to 8 times energy density compared to standard supercapacitors
- · Low self discharge ideal for use with batteries
- UL recognized

## Applications

- Industrial backup/ride through
- Backup for storage servers
- · Water and gas smart meters
- IoT energy storage
- Medical backup power/alarm
- Commercial trucks/containers asset tracking

\*Supercapacitor lifetimes vary based on charge voltage and temperature. See Eaton's application guidelines or contact your local Eaton sales representative for more information on lifetime estimates



## Technical Data 11043 Effective April 2020

## Ratings

Capacitance	30 F to 220 F
Working voltage	3.8 V
Minimum working voltage	2.2 V
Surge voltage	4.0 V
Capacitance tolerance	-20% to +20% (+20 °C)
Operating temperature range	HSL: -25 °C to +60 °C HS: -15 °C to +70 °C
Extended operating temperature range	HS: -15 °C to +85 °C (with linear voltage derating to 3.5 V @ +85 °C)

## Specifications

Capacitance <sup>1</sup> (F)	Part number	Maximum initial ESR¹ (mΩ)	Continuous current <sup>6</sup> (A)	Peak current⁵ (A)	Nominal leakage current <sup>2</sup> (uA) HS/HSL	Peak power⁴ (W)	Stored energy <sup>3</sup> (mWh)	Short circuit current**7 (A)
30	HS/HSL1016-3R8306-R	550	0.15	2.7	3.0/4.0	6.6	40	7.0
50	HS/HSL1020-3R8506-R	450	0.25	3.4	4.0/5.0	8.0	67	9.0
70	HS/HSL1025-3R8706-R	250	0.35	6.1	5.0/8.0	14	93	15
120	HS/HSL1225-3R8127-R	200	0.6	7.7	7.0/12	18	160	19
220	HS/HSL1625-3R8227-R	100	1.1	15.3	12/25	36	293	38

\*\* Repeated short circuit current will permanently damage the leads.

## Performance

Parameter	Capacitance change (% of initial value)	ESR (% of maximum initial value)
Lifetime: (1000 hours, rated voltage, maximimum operating temperature)	≤ 30%	≤ 200%
Charge/discharge cycles <sup>8</sup> : HS: (500,000 at +20 °C), HSL: (250,000 at +20 °C)	≤ 30%	≤ 200%
Storage: (3 years, uncharged, <+35 °C)	≤ 5%	≤ 10%

Capacitance, Equivalent series resistance (ESR) and Leakage current are measured according to IEC62391-1
Leakage current at +20 °C after 72 hour charge and hold.
Stored energy (mWh) = 0.5 x (V<sup>2</sup><sub>rated</sub> -V<sup>2</sup><sub>min</sub>) x C x1000 x1000

— x1000 3600

4. Peak power (W) =  $\frac{V^2}{4 \text{ x ESR}}$ 

```
5. Pulse current for 1 second from full rate voltage to minimum rated voltage.(A) = (V_{rated} - V_{min}) \times C
                                                                                        (1 + ESR x C)
```

6. Continuous current with a 15 °C temperature rise. Continuous current (A) =  $\sqrt{\frac{M}{ESR \times REA}}$ 7. Short circuit current is for safety information only. Do not use as operating current

8. Cycling between rated voltage and 2.5 V, 3 second rest at +20 °C.

Note: Do not discharge supercapacitors below minimimum working voltage.

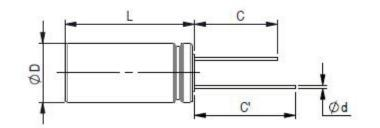
## **Safety and Certifications**

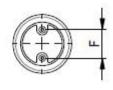
Agency information	UL810a
Shock and vibration	MIL-STD 202G
Environmental compliance	RoHS, REACH, lead free, halogen free
Warnings	Do not overvoltage, do not reverse polarity
Shipping	No restrictions, per UN 3508 with all cells <0.3 watt-hours

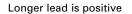
## HS/HSL Supercapacitors Hybrid cylindrical cells

## Dimensions (mm) )

Part number	ØD maximum	L maximum	F ±0.5	Ød ±0.05	C minimum	C' minimum
HS/HSL1016-3R8306-R	10.5	18	5	0.6	22	27
HS/HSL1020-3R8506-R	10.5	22	5	0.6	22	27
HS/HSL1025-3R8706-R	10.5	27	5	0.6	22	27
HS/HSL1225-3R8127-R	12.9	27	5	0.6	22	27
HS/HSL1625-3R8227-R	16.5	27	7.5	0.8	22	27







## Part numbering system

HS	1020		-3R8	50	6	-R
Family code	Size reference (mm)		Voltage (V) R = decimal	Capacitance (µF) Value	Multiplier	Standard product
HS/HSL = Hybrid supercapacitor	Diameter = 10	Length = 20	3R8 = 3.8 V	Example 506= 50 x 10 <sup>6</sup> $\mu F$ or 50 F		Stanuaru product

## **Packaging information**

Bulk

## Part marking

- Manufacturer
- Capacitance value (F)
- Max working voltage (V)
- · Family code or part number
- Polarity

## Manual solder only (Wave and reflow soldering not recommended)

+350 °C (4-5 seconds by soldering iron)

## **Cleaning/Washing**

No clean soldering recommended. Do not wash the supercapacitors..

Life Support Policy: Eaton does not authorize the use of any of its products for use in life support devices or systems without the express written approval of an officer of the Company. Life support systems are devices which support or sustain life, and whose failure to perform, when properly used in accordance with instructions for use provided in the labeling, can be reasonably expected to result in significant injury to the user.

Eaton reserves the right, without notice, to change design or construction of any products and to discontinue or limit distribution of any products. Eaton also reserves the right to change or update, without notice, any technical information contained in this bulletin.

## Eaton

Electronics Division 1000 Eaton Boulevard Cleveland, OH 44122 United States Eaton.com/electronics

Powering Business Worldwide

© 2020 Eaton All Rights Reserved Printed in USA Publication No. 11043 BU-MC20019 April 2020

Eaton is a registered trademark.

All other trademarks are property of their respective owners.

Follow us on social media to get the latest product and support information



## **X-ON Electronics**

Largest Supplier of Electrical and Electronic Components

Click to view similar products for Supercapacitors / Ultracapacitors category:

Click to view products by PowerStor manufacturer:

Other Similar products are found below :

C-TEC1225 P SCCY73B407SLBLE MAL223551014E3 MAL223551007E3 CPM3225A-2K iMOD054V062P3L-11A SCCS30B126SRB HSL0814-3R8106-R HS0814-3R8106-R DRE10/2.5 DRL106S0TI25RRDAP DRL226S0TK25RR 106DCN2R7M SCCR20B335SRB SCCS30B106SRB SCCT30B156SRB SCCU30B306MRB SCMR14C474MRBA0 SCMR14C474MSBA0 SCMR22C155MSBA0 SCMS22C255MRBA0 SCMT22C505MRBA0 SCMT32C755MRBA0 DRL475S0TG20RRDAP FCS0H224ZFTBR24 FR0H473ZF SCCV40B506MRB GW209F TV1020-3R0605-R TV1245-3R0346-R PAS0815LS2R5105 MAL222091008E3 PAS0815LN2R7205 SCCY62B307VSB SCMR18C105MSBA0 EEC-HL0E107 EEC-HL0E506 SCMR18D105MRBB0 MAL219691154E3 HVZ0E107NF-LT HVZ0E106NF MAL219691126E3 MAL219691125E3 MAL219691225E3 TV1840-3R0606-R HVZ0E275NF HVZ0E207NF-LT HVZ0E106NF HVZ0E105NF TV1245-3R0346-R