

# PESDNC2XD5VB

**ESD** Protector

2

#### Description

The PESDNC2XD5VB protects sensitive semiconductor components from damage or upset due to electrostatic discharge (ESD) and other voltage induced transient events. They feature large cross-sectional area junctions for conducting high transient currents, offer desirable electrical characteristics for board level protection, such as fast response time, low operating voltage. It gives designer the flexibility to protect one unidirectional line in applications where arrays are not practical.

# not

1

#### Feature

- DFN0603-2L package
- Replacement for MLV(0201)
- Bidirectional configurations
- Response time is typically < 1 ns</p>
- Low clamping voltage
- RoHS compliant
- Transient protection for data lines to IEC 61000-4-2(ESD)
  ±30KV(air), ±30KV(contact); IEC 61000-4-4 (EFT) 40A (5/50ns)

#### **Mechanical Characteristics**

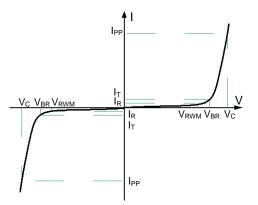
- Lead finish:100% matte Sn(Tin)
- Mounting position: Any
- Qualified max reflow temperature:260°C
- > Device meets MSL 2 requirements
- Pure tin plating: 7 ~ 17 um
- ➢ Pin flatness:≤3mil

#### **Electronics Parameter**

Symbol	Parameter	
V <sub>RWM</sub>	Peak Reverse Working Voltage	
I <sub>R</sub>	Reverse Leakage Current @ V <sub>RWM</sub>	
V <sub>BR</sub>	Breakdown Voltage @ I <sub>T</sub>	
IT	Test Current	
I <sub>PP</sub>	Maximum Reverse Peak Pulse Current	
Vc	Clamping Voltage @ IPP	
P <sub>PP</sub>	Peak Pulse Power	
CJ	Junction Capacitance	
١ <sub>F</sub>	Forward Current	
VF	Forward Voltage @ I <sub>F</sub>	

### Applications

- Cellular phones
- Portable devices
- Digital cameras
- Power supplies



## PESDNC2XD5VB

## Electrical characteristics per line@25°C( unless otherwise specified)

Parameter	Symbol	Conditions	Min.	Тур.	Max.	Units
Peak Reverse Working Voltage	V <sub>RWM</sub>				5.0	V
Breakdown Voltage	V <sub>BR</sub>	$I_t = 1mA$	5.6			V
Reverse Leakage Current	I <sub>R</sub>	V <sub>RWM</sub> = 5V T=25℃			1	μA
Clamping Voltage	Vc	I <sub>PP</sub> = 1Α t <sub>P</sub> = 8/20μs		5.5	7.5	V
Clamping Voltage	Vc	I <sub>PP</sub> = 5Α t <sub>P</sub> = 8/20μs		7.5	9.5	V
Junction Capacitance	Cj	$V_R=0V$ f = 1MHz		10	15	pF

## Absolute maximum rating@25°C

Rating	Symbol	Value	Units
Operating Temperature	TJ	-55 to +150	°C
Storage Temperature	T <sub>STG</sub>	-55 to +150	°C
Peak pulse power(t <sub>p</sub> =8/20us)	Р <sub>РК</sub>	40	W
Peak pulse current(t <sub>p</sub> =8/20us)	I <sub>PP</sub>	5	А

### **Typical Characteristics**

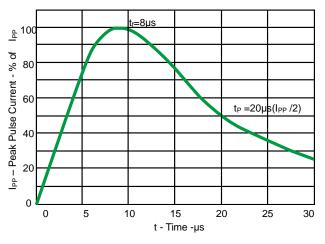


Fig 1.Pulse Waveform

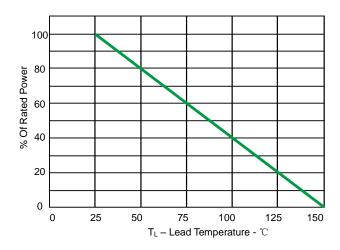
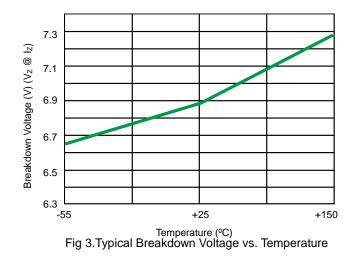


Fig 2.Power Derating Curve

#### PESDNC2XD5VB



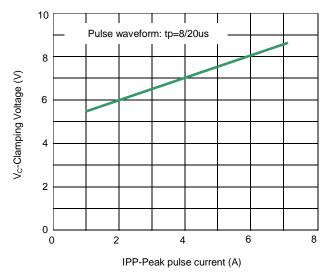
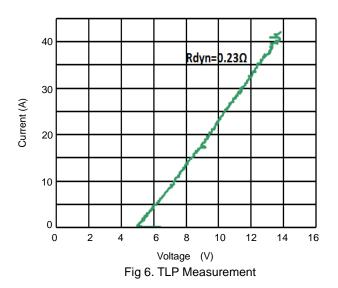
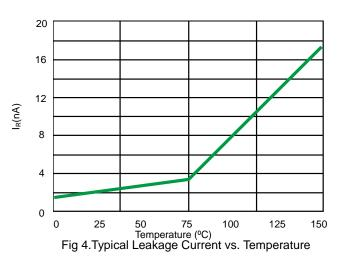


Fig 5. Clamping voltage vs. Peak pulse current





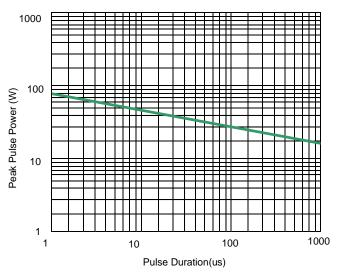
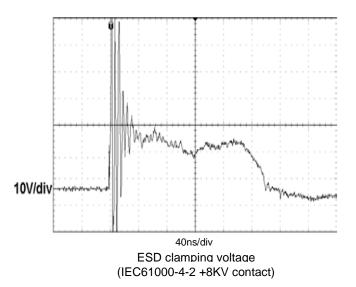
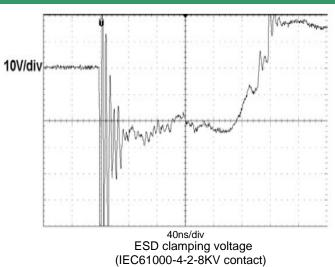
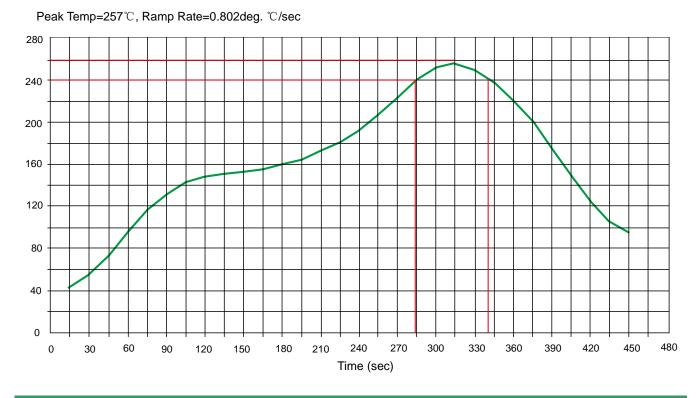


Fig 6. Non-Repetitive Peak Pulse Power vs. Pulse time





#### **Solder Reflow Recommendation**



#### **PCB** Design

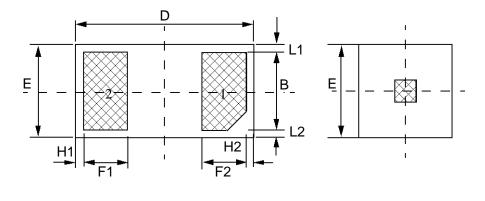
For TVS diodes a low-ohmic and low-inductive path to chassis earth is absolutely mandatory in order to achieve good ESD protection. Novices in the area of ESD protection should take following suggestions to heart:

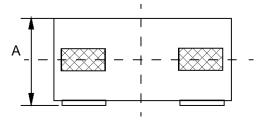
- > Do not use stubs, but place the cathode of the TVS diode directly on the signal trace.
- > Do not make false economies and save copper for the ground connection.
- > Place via holes to ground as close as possible to the anode of the TVS diode.
- Use as many via holes as possible for the ground connection.
- > Keep the length of via holes in mind! The longer the more inductance they will have.

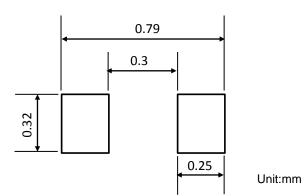
#### **PESDNC2XD5VB**

## PESDNC2XD5VB

## Product dimension (DFN0603-2L)







Dim	Millimeters			
DIM	MIN	Тур.	МАХ	
А	0.290	0.300	0.325	
В	0.210	0.240	0.270	
D	0.570	0.600	0.630	
E	0.270	0.300	0.330	
F1	0.140	0.170	0.200	
F2	0.140	0.170	0.200	
L1	0.015	0.030	0.045	
L2	0.015	0.030	0.045	
H1	0.030	0.045	0.060	
H2	0.030	0.045	0.060	

## **Ordering information**

Device	Package	Shipping
PESDNC2XD5VB	DFN0603-2L (Pb-Free)	10000 / Tape & Reel

#### **IMPORTANT NOTICE**

*Q* and **Prisemi** are registered trademarks of **Prisemi Electronics Co., Ltd (P**risemi), Prisemi reserves the right to make changes without further notice to any products herein. Prisemi makes no warranty, representation or guarantee regarding the suitability of its products for any particular purpose, nor does Prisemi assume any liability arising out of the application or use of any product or circuit, and specifically disclaims any and all liability, including without limitation special, consequential or incidental damages. "Typical" parameters which may be provided in Prisemi data sheets and/or specifications can and do vary in different applications and actual performance may vary over time. All operating parameters, including "Typicals" must be validated for each customer application by customer's technical experts. Prisemi does not convey any license under its patent rights nor the rights of others. The products listed in this document are designed to be used with ordinary electronic equipment or devices, Should you intend to use these products with equipment or devices which require an extremely high level of reliability and the malfunction of with would directly endanger human life (such as medical instruments, aerospace machinery, nuclear-reactor controllers, fuel controllers and other safety devices), please be sure to consult with our sales representative in advance.

Website: http://www.prisemi.com For additional information, please contact your local Sales Representative. ©Copyright 2009, Prisemi Electronics Prisemi° is a registered trademark of Prisemi Electronics.

All rights are reserved.

# **X-ON Electronics**

Largest Supplier of Electrical and Electronic Components

Click to view similar products for ESD Suppressors / TVS Diodes category:

Click to view products by Prisemi manufacturer:

Other Similar products are found below :

60KS200C D18V0L1B2LP-7B D5V0F4U5P5-7 DESD5V0U1BB-7 NTE4902 P4KE27CA P6KE11CA P6KE39CA-TP P6KE8.2A SA110CA SA60CA SA64CA SMBJ12CATR SMBJ33CATR SMBJ8.0A ESD101-B1-02ELS E6327 ESD105-B1-02EL E6327 ESD112-B1-02EL E6327 ESD119B1W01005E6327XTSA1 ESD5V0L1B02VH6327XTSA1 ESD7451N2T5G 19180-510 CPDT-5V0USP-HF 3.0SMCJ33CA-F 3.0SMCJ36A-F HSPC16701B02TP D3V3Q1B2DLP3-7 D55V0M1B2WS-7 DESD5V0U1BL-7B DRTR5V0U4SL-7 SCM1293A-04SO ESD200-B1-CSP0201 E6327 SM12-7 SMF8.0A-TP SMLJ45CA-TP CEN955 W/DATA 82350120560 VESD12A1A-HD1-GS08 CPDUR5V0R-HF CPDQC5V0U-HF CPDQC5V0USP-HF CPDQC5V0-HF D1213A-01LP4-7B D1213A-02WL-7 MMAD1108/TR13 5KP100A 5KP15A 5KP18A 5KP48A 5KP90A