

Description

2410FA Series SMD fuse for the small size and good electrical performance, reliability and quality.

Electrical Characteristics

CurrentRating	% of Ampere Rating	OpeningTime	
500mA-15A	100%	4 hours Min	
500mA-1.5A	200%	120 sec Max	
2A-15A	200%	5 sec Max	



Features

- Designed to UL 248-14
- Small size
- Compatible with reflow and wave soldering
- RoHS compliant and Halogen Free
- One time positive disconnect

Applications

- Notebook PC
- Backlight inverter
- Power supply
- Storage system
- Telecom system
- Battery charging circuit protection
- Industrial equipment

Specification					c 🔁 us 🖡	ROHS Lead free 2002/95/EC
Product Code	Current Rating	Voltage Rating	Interrupting Rating	Resistance (ohms) Typ.	Typical Melting I²t(A²Sec)	Typical Voltage Drop(mV)
2410FA-R500	500mA	125VAC 125VDC	50A@125VAC 50A@125VDC	0.600	0.053	410
2410FA-R800	800mA			0.306	0.51	370
2410FA-1A	1A			0.256	0.85	360
2410FA-1.5A	1.5A			0.188	0.83	300
2410FA-2A	2A			0.028	1	96
2410FA-3A	3A			0.018	3	86
2410FA-4A	4A			0.013	5	85
2410FA-5A	5A			0.010	7	81
2410FA-6.3A	6.3A			0.008	12	80
2410FA-7A	7A			0.007	19	80
2410FA-8A	8A			0.006	23	78
2410FA-10A	10A			0.005	35	77
2410FA-12A	12A			0.004	55	76
2410FA-15A	15A			0.003	98	75

• AC Interrupting Rating - Measured at designated voltage, 100% power factor random closing.

• DC Interrupting Rating - Measured at designated voltage, time constant of less than 50 microseconds, battery source.

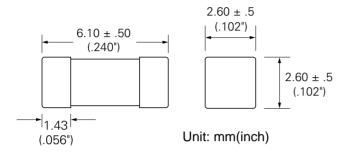
 \circ DC Cold Resistance are measured at <10% of rated current in ambient temperature of 25 $^\circ C$

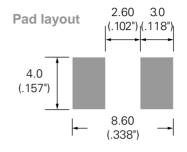
• Typical Melting I²t - Measured with a battery bank at Rated DC voltage, 10In-rated current, but not exceeding the interrupting rating,

time constant of calibrated circuit less than 50 microseconds.



Dimension





Packaging

500mA~15A 1000pcs/Tape and Reel

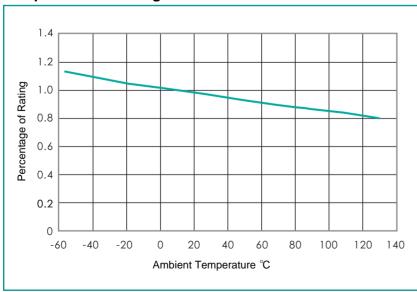
Soldering Characteristics

Wave Immersion

- Reservoir Temperature: 260° C
- Time in Reservoir : 10 Seconds Maximum
- Infrared Reflow
 - Temperature: 260° C
 - Time: 30 Seconds Maximum

Hand Soldering

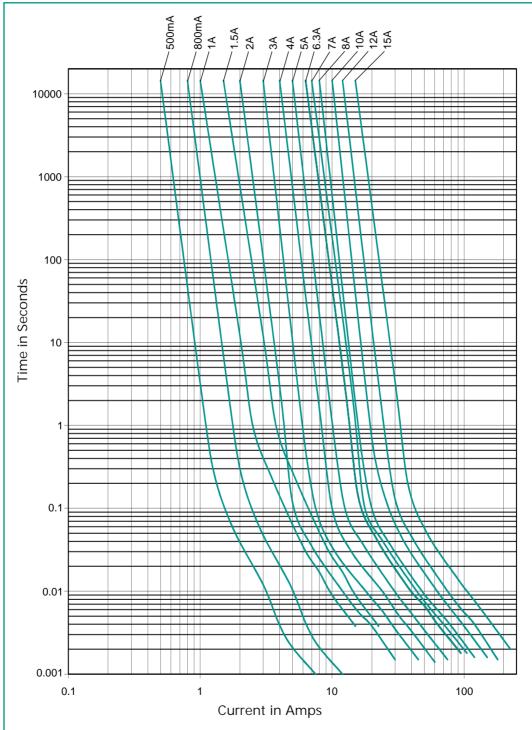
- Maximum tip temperature: 350°C
- Maximum soldering time: 5 seconds max



Temperature Re-rating Curve

- Normal Operating Temperature: 25°C± 2°C
- Operating Temperature: -55°C to 125°C with proper correction factor applied.
- Chart of correction factor





Time Current Curves

X-ON Electronics

Largest Supplier of Electrical and Electronic Components

Click to view similar products for Surface Mount Fuses category:

Click to view products by **PROSEMI** manufacturer:

Other Similar products are found below :

 FHC20402ADTP
 NFVC6125S0R50TRF
 SFT-125MA
 TF16SN2.00TTD
 FCC16501ABTP
 FCC16102ABTP
 FHC16322ADTP
 0308.250UR

 0308.375UR
 0308.500UR
 0308.750UR
 0308001.UR
 030801.5UR
 F0603G0R03FNTR
 SKY87604-12
 SKY87604-11
 SKY87604-13

 R451003.L
 R451.500L
 R451001.L
 3-103-119
 3-103-123
 SGB401
 SGB075
 0154002.DRL
 0154.008.DRL
 0154.500DRL
 189140.1,25

 189140.0,8
 189140.0,4
 189140.0,25
 0402FA-R200
 0402SFF150F/24-2
 0435.250KRHFS
 0468003.WR
 0494001.NRHF

 0494002.NRHF
 0494003.NRHF
 049402.5NRHF
 049403.5NRHF
 0494.250NRHF
 0494.375NRHF
 0494.500NRHF
 CF06V3T1R60

 CF06V3T2R50
 06H1300D
 JFC0603-1200FS
 CP06V3T2R0
 06F-0200L1
 0494.375NRHF
 0494.500NRHF
 CF06V3T1R60