

## Surface-Mount Devices | 1812 Size

## **SRF1812 Series**

### **PTC Resettable Fuses**

#### **Features**

- Compact design saves board space
- · Fast response to fault currents
- Compatible with high temperature solders
- Low resistance
- Low-profile
- RoHS compliant, lead-free and halogen-free








## **Applications**

- Computer
- Portable electronics
- Multimedia
- Game machines
- Telephony and broadband
- Mobile phones
- Automotive
- Industrial controls



### **Electrical Characteristics**

<b>5</b> . N . 1	$I_{H}$	$I_{T}$	$V_{\text{max}}$	$I_{\text{max}}$	Time	to Trip	$Pd_{typ}$	$R_{min}$	$R1_{\text{max}}$
Part Number	(A)	(A)	(V)	(A)	(A)	(Sec.)	(W)	$(\Omega)$	$(\Omega)$
SRF1812P200/30	2.00	4.00	30	40	8.0	2.00	0.8	0.020	0.120

 $I_{\text{M}}$  = Hold current: maximum current at which the device will not trip at 25  $^{\circ}$  still air reflow soldering of 260  $^{\circ}$  for 20 sec.

Value specified is determined by using the PWB with 0.030" \*1.5oz copper traces.

Caution: Operation beyond the specified rating may result in damage and possible arcing and flame.

# Thermal Derating Chart Hold Current (A)

Dart Number				Ambien	t Operatin	g Temperat	ure		
Part Number	<b>-40</b> °C	<b>-20</b> °C	<b>0</b> °C	<b>25</b> °C	<b>40</b> °C	<b>50</b> °C	<b>60</b> °C	<b>70</b> °C	<b>85</b> °C
SRF1812P200/30	2.88	2.61	2.25	2.00	1.80	1.66	1.45	1.09	0.80

 $l_{T}$  = Trip current: minimum current at which the device will always trip at 25  $^{\circ}$  still air reflow soldering of 260  $^{\circ}$  for 20 sec.

 $V_{\text{max}}$  = Maximum continuous voltage device can withstand without damage at rated current

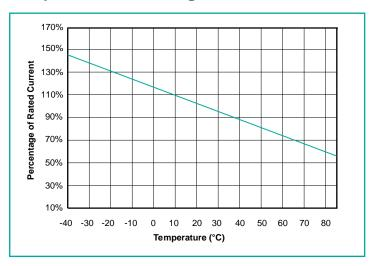
 $l_{max}$  = Maximum fault current device can withstand without damage at rated voltage.  $T_{ttp}$  = Maximum time to trip(s) at assigned current reflow soldering of 260  $^{\circ}$  C for 20 sec.

Potyp = Typical power dissipation: typical amount of power dissipated by the device when in state air environment

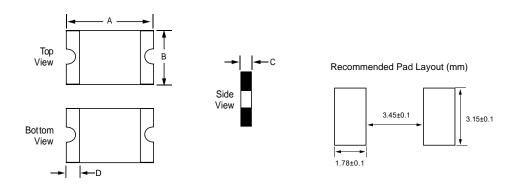
 $<sup>\</sup>mathbf{R}_{\min}$  = Minimum resistance of device in initial (un-soldered) state.

 $R1_{max}$  = Maximum resistance of device at 25  $^{\circ}$  measured one hour after reflow soldering of 260  $^{\circ}$  for 20 sec.

## **Temperature Rerating Curve**



### **Dimensions**



D. (Nl.)	А		E	3	С		D
Part Number	Min	Max	Min	Max	Min	Max	Min
SRF1812P200/30	4.37	4.73	3.07	3.41	0.60	1.50	0.30

## **Packaging Options**

hold(A)	Quantity
2.0A	1,500pcs

Reel packaging per EIA-481-1 standard

© 2021 PROSEMI Inc. All Rights Reserved. Specifications and features are subject to change without notice. www.prosemitech.com

The PROSEMI logo, and all other PROSEMI trademarks are the property of PROSEMI Inc. All other trademarks are the property of their respective owners.

## **X-ON Electronics**

Largest Supplier of Electrical and Electronic Components

Click to view similar products for Resettable Fuses - PPTC category:

Click to view products by PROSEMI manufacturer:

Other Similar products are found below:

RF0077-000 RF2534-000 RF3256-000 RF3281-000 RF3301-000 RF3344-000 RF3382-000 SMD125-2 RF2171-000 RF2531-000 RF2873-000 RF3060-000 TR600-150Q-B-0.5-0.130 RXE090 5E4795/04-1502 TRF250-080T-B-1.0-0.125 SMD100-2 NIS5452MT1TXG

NIS5431MT1TXG SMD250-2 0ZCM00001FF2G 0ZCM0003FF2G 0ZCM0004FF2G BK60-017-DZ-E0.6 F95456-000 LVR100S RS30-090 RS30-600 RS30-700 RS30-800 RS30-900 RS60RB-005 RS60RB-010 RS60RB-020 RS60RB-025 RS60RB-050 RS60RB-075 RS60RB-160 SB250-145 SB250-030 SB250-040 SB250-200 SB250-600 SMD0805-005-24V SMD0805-050-16V SMD1210-005-60V SMD0805-005 R60-375 SMD0805K110SF6V SMD1206K012SF60V