ULTRA LOW CAPACITANCE TVS ARRAY



DESCRIPTION

The PLR0521 is an ultra low capacitance transient voltage suppressor array, designed to protect computing applications from the damaging effects of Electrostatic Discharge and Electrical Fast Transients.

The PLR0521 meets IEC 61000-4-2 (ESD) and IEC 61000-4-4 (EFT) requirements. At higher operating frequencies or faster edge rates, insertion loss and signal integrity are a major concern. This device offers an ultra low capacitance and low leakage current in a miniature DFN-2-0402 package.

FEATURES

- Meets or Exceeds IEC 61000-4-2 (ESD): Air 15kV, Contact 8kV
- Compatible with IEC 61000-4-4 (EFT)
- Compatible with IEC 61000-4-5 (Surge)
- 80 Watts Peak Pulse Power per Line (tp = 8/20μs)
- ESD Protection
- Low Clamping Voltage
- Protects One Bidirectional Line
- Ultra Low Capacitance: 0.4 pF (Typical)
- RoHS Compliant
- REACH Compliant

MECHANICAL CHARACTERISTICS

- Molded JEDEC DFN-2-0402 Package
- Approximate Weight: 2 milligrams
- Lead-Free Ni/Pd/Au Plating
- Solder Reflow Temperature:
 - Pure-Tin Sn, 100: 260-270°C
- 8mm Tape and Reel Per EIA Standard 481
- Flammability Rating UL 94V-0

APPLICATIONS

- Ethernet 10/100/1000 Base T
- FireWire
- Wireless Communications
- USB 1.0, USB 2.0 & USB 3.0
- HDMI 1.4 & 2.0 Interfaces

PIN CONFIGURATION

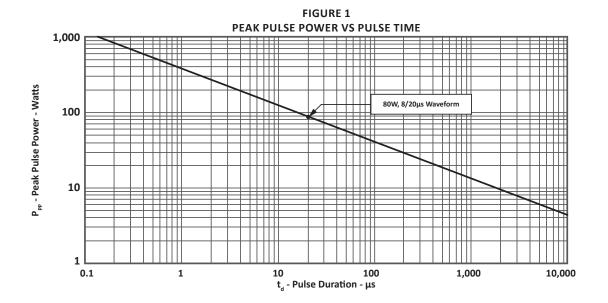


TYPICAL DEVICE CHARACTERISTICS

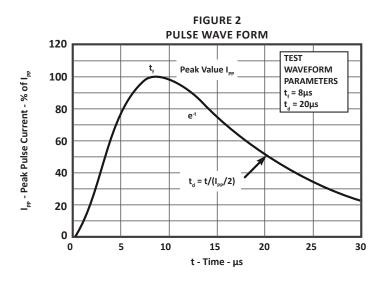
05338

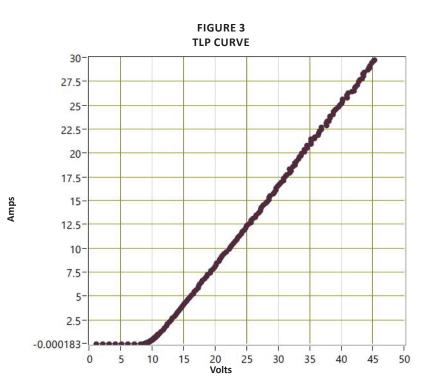
MAXIMUM RATINGS @ 25°C Unless Otherwise Specified							
PARAMETER	SYMBOL	VALUE	UNITS				
Peak Pulse Power (tp = 8/20µs) - See Figure 1	P _{PP}	80	Watts				
Operating Temperature	T _A	-55 to 150	°C				
Storage Temperature	Т _{stg}	-55 to 150	°C				
IEC 61000-4-2 ESD Level 4 Rating - Contact		25.0	kV				
IEC 61000-4-2 ESD Level 4 Rating - Air	-	30.0	kV				

ELECTRICAL CHARACTERISTICS PER LINE @ 25°C Unless Otherwise Specified								
PART NUMBER	DEVICE MARKING	RATED STAND-OFF VOLTAGE	MINIMUM BREAKDOWN VOLTAGE	MAXIMUM CLAMPING VOLTAGE (Fig. 2)	MAXIMUM CLAMPING VOLTAGE (Fig. 2)	MAXIMUM LEAKAGE CURRENT	TYPICAL CAPACITANCE	
		V _{WM} VOLTS	@ 1mA V _(BR) VOLTS	@I _p = 1A V _c VOLTS	@ 8/20μS V _c @ Ι _{pp}	@V _{wM} Ι _D μΑ	@0V, 1MHz C _j pF	
PLR0521	Н	5.0	6.0	14.0	20.0V @ 4.0A	1	0.4	



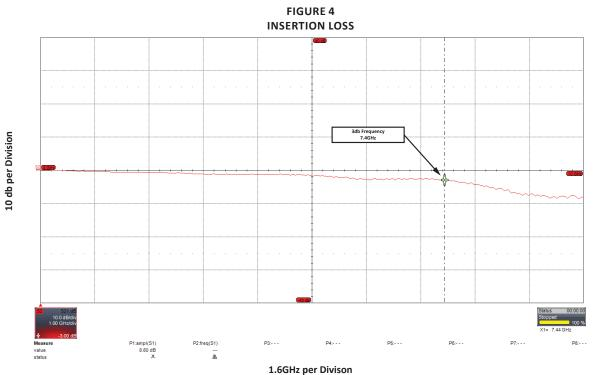
TYPICAL DEVICE CHARACTERISTICS





TYPICAL DEVICE CHARACTERISTICS

05338



Indicative Representation of Insertion Loss

PACKAGE INFORMATION

OUTLINE DIMENSIONS								
DIM	MILLIN	IETERS	INCHES					
DIN	MIN	MAX	MIN	MAX				
А	0.90	1.05	0.035	0.041				
В	0.51	0.65	0.02	0.024				
С	0.435	0.565	0.017	0.022				
н	0~0.10	0~0.10	0~0.004	0~0.004				
L1	0.45	0.55	0.018	0.022				
L2	0.18 0.30		0.007	0.012				
L4	L4 0.65 BSC 0.026 BSC							

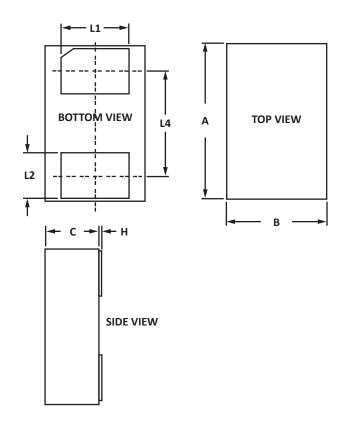
NOTES

05338

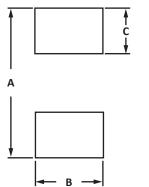
1. Dimensioning and tolerances per ANSI Y14.M, 1985.

2. Controlling dimension: inches.

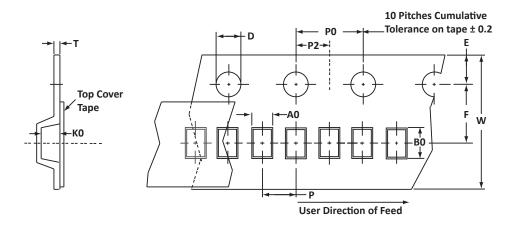
3. Dimensions are exclusive of mold flash and metal burrs.



PAD LAYOUT DIMENSIONS								
DIM	MILLIN	IETERS	INCHES					
DIM	MIN	MAX	MIN MAX					
А	1.30	1.50	0.051	0.059				
В	0.60	0.70	0.024	0.028				
C 0.40 0.55 0.016 0.022								
NOTES 1. Controlling dimension: inches.								



TAPE AND REEL



SPECIFICATIONS												
REEL DIA.	TAPE WIDTH	A0	В0	ко	D	E	F	W	PO	P2	Р	tmax
178mm (7")	8mm	0.70 ± 0.05	1.15 ± 0.10	0.56 ± 0.05	1.55 ± 0.10	1.75 ± 0.10	3.50 ± 0.05	8.00 ± 0.30	4.00 ± 0.10	2.00 ± 0.05	2.00 ± 0.05	0.25
NOTES 1. Dimensions are in millimeters. 2. Surface mount product is taned and reeled in accordance with FIA-481												

Surface mount product is taped and reeled in accordance with EIA-481.
 Suffix - T710 = 7" Reel - 10,000 pieces per 8mm tape.

4. Marking on Part - marking code (see page 2).

ORDERING INFORMATION							
BASE PART NUMBER LEADFREE SUFFIX TAPE SUFFIX QTY/REEL REEL SIZE TUBE QTY							
PLR0521	n/a	-T710	10,000	7″	n/a		
This device is only available in a Lead-Free configuration.							

COMPANY INFORMATION

COMPANY PROFILE

In business more than 25 years, ProTek Devices[™] is a privately held semiconductor company. The company offers a product line of overvoltage protection and overcurrent protection components. These include transient voltage suppressor array (TVS arrays) avalanche breakdown diode, steering diode TVS array and electronics SMD chip fuses. These components deliver circuit protection in electronic systems from numerous overvoltage and overcurrent events. They include lightning; electrostatic discharge (ESD); nuclear electromagnetic pulses (NEMP); inductive switching; and electromagnetic interference (EMI) / radio frequency interference (RFI). ProTek Devices also offers LED wafer die for ESD protection and related high frequency products. ProTek Devices is ISO 9001:2015 certified.

CONTACT US

Corporate Headquarters

2929 South Fair Lane Tempe, Arizona 85282 USA

By Telephone

General: 602-431-8101 Sales: & Marketing: 602-414-5109 Customer Service: 602-414-5114 Product Technical Support: 602-414-5107

By Fax

General: 602-431-2288

By E-mail:

Asia Sales: <u>asiasales@protekdevices.com</u> Europe Sales: <u>europesales@protekdevices.com</u> U.S. Sales: <u>ussales@protekdevices.com</u> Distributor Sales: <u>distysales@protekdevices.com</u> Customer Service: <u>service@protekdevices.com</u> Technical Support: <u>support@protekdevices.com</u>

ProTek Devices (Asia Pacific) Pte. Ltd.

8 Ubi Road 2, #06-19 Zervex Singapore - 408538 Tel: +65-67488312 Fax: +65-67488313

Web

www.protekdevices.com

COPYRIGHT © ProTek Devices 2011 - This literature is subject to all applicable copyright laws and is not for resale in any manner.

SPECIFICATIONS: ProTek reserves the right to change the electrical and or mechanical characteristics described herein without notice.

DESIGN CHANGES: ProTek reserves the right to discontinue product lines without notice and that the final judgement concerning selection and specifications is the buyer's and that in furnishing engineering and technical assistance. ProTek assumes no responsibility with respect to the selection or specifications of such products. ProTek makes no warranty, representation or guarantee regarding the suitability of its products for any particular purpose, nor does ProTek assume any liability arising out of the application or use of any product or circuit and specifically disclaims any and all liability without limitation special, consequential or incidental damages.

LIFE SUPPORT POLICY: ProTek Devices products are not authorized for use in life support systems without written consent from the factory.

X-ON Electronics

Largest Supplier of Electrical and Electronic Components

Click to view similar products for ESD Suppressors / TVS Diodes category:

Click to view products by ProTek Devices manufacturer:

Other Similar products are found below :

60KS200C D18V0L1B2LP-7B D5V0F4U5P5-7 DESD5V0U1BB-7 NTE4902 P4KE27CA P6KE11CA P6KE39CA-TP P6KE8.2A SA110CA SA60CA SA64CA SMBJ12CATR SMBJ33CATR SMBJ8.0A ESD101-B1-02ELS E6327 ESD105-B1-02EL E6327 ESD112-B1-02EL E6327 ESD119B1W01005E6327XTSA1 ESD5V0L1B02VH6327XTSA1 ESD7451N2T5G 19180-510 CPDT-5V0USP-HF 3.0SMCJ33CA-F 3.0SMCJ36A-F HSPC16701B02TP D3V3Q1B2DLP3-7 D55V0M1B2WS-7 DESD5V0U1BL-7B DRTR5V0U4SL-7 SCM1293A-04SO ESD200-B1-CSP0201 E6327 SM12-7 SMF8.0A-TP SMLJ45CA-TP CEN955 W/DATA 82350120560 VESD12A1A-HD1-GS08 CPDUR5V0R-HF CPDQC5V0U-HF CPDQC5V0USP-HF CPDQC5V0-HF D1213A-01LP4-7B D1213A-02WL-7 ISMB33CAT3G-XYZ MMAD1108/TR13 5KP100A 5KP15A 5KP18A 5KP48A