## LOW CAPACITANCE TVS ARRAY



#### DESCRIPTION

The RSB6.8S is a low capacitance, transient voltage suppressor designed to protect applications such as wireless telecommunication devices, PCMCIA cards and portable electronics. This device is available in a bidirectional configuration with a working voltage of 4.7V and a minimum breakdown voltage of 5.7V. The RSB6.8S is rated at 10W peak pulse power  $(10/1000\mu s)$ , which is sufficient protection for ESD threats at key interface locations.

The RSB6.8S is ideally suited to protect 5V DC lines and data I/O ports against ESD and EFT. This device meets the requirements of IEC 61000-2 and IEC 61000-4-4. Packaged in a SC-79 configuration, this device can be substituted for similar 0803 outlines.

#### **FEATURES**

- Compatible with IEC 61000-4-2 (ESD): Air 15kV, Contact 8kV
- Compatible with IEC 61000-4-4 (EFT): 40A 5/50ns
- 10 Watts Peak Pulse Power per Line (tp = 10/1000μs)
- Bidirectional Configuration
- Replacement for MLV (0803)
- Low Clamping Voltage
- Low Capacitance
- RoHS Compliant
- REACH Compliant

### **MECHANICAL CHARACTERISTICS**

- Molded JEDEC SC-79 Package
- Approximate Weight: 2 milligrams
- Lead-Free Pure-Tin Plating (Annealed)
- Solder Reflow Temperature:


Pure-Tin - Sn, 100: 260-270°C

- 8mm Tape and Reel Per EIA Standard 481
- Flammability Rating UL 94V-0

#### **APPLICATIONS**

- Noise Suppression for Data/Audio Lines
- SMART Phones
- Digital Cameras
- Laptop Computers

## **PIN CONFIGURATION**



# **TYPICAL DEVICE CHARACTERISTICS**

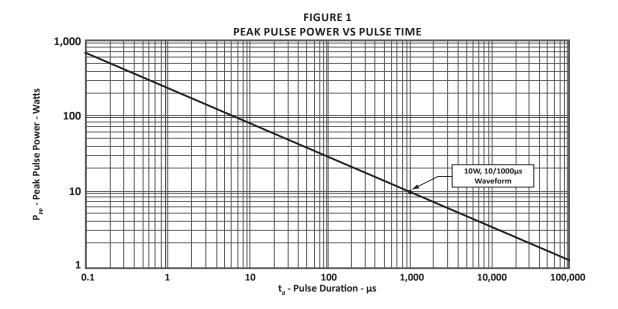
MAXIMUM RATINGS @ 25°C Unless Otherwise Specified						
PARAMETER	SYMBOL	VALUE	UNITS			
Peak Pulse Power (tp = 10/1000μs) - See Figure 1	P <sub>pp</sub>	10	Watts			
Power Dissipation	P <sub>D</sub>	150	mW			
Operating Temperature	T <sub>A</sub>	-55 to 150	°C			
Storage Temperature	T <sub>stg</sub>	-55 to 150	°C			
Junction Temperature	T <sub>L</sub>	150	°C			

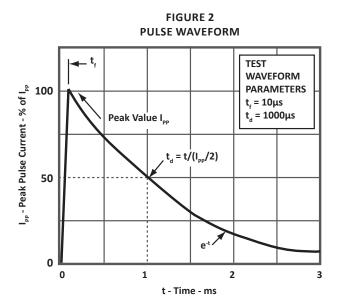
ELECTRICAL CHARACTERISTICS PER LINE @ 25°C Unless Otherwise Specified							
PART NUMBER (Note 1)	DEVICE MARKING	RATED STAND-OFF VOLTAGE V <sub>WM</sub>	MINIMUM BREAKDOWN VOLTAGE @ 1mA V <sub>(pp)</sub>	MAXIMUM LEAKAGE CURRENT @3.5V I	MAXIMUM CAPACITANCE @0V, 1MHz C		
		volts	V <sub>(BR)</sub> VOLTS	μÅ	pF		
RSB6.8S	C5	4.7	5.7	0.5	30		

## NOTE

<sup>1.</sup> Bidirectional device. Test both polarities.

# **TYPICAL DEVICE CHARACTERISTICS**





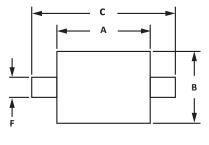


# **SC-79 PACKAGE INFORMATION**

OUTLINE DIMENSIONS							
DIM	MILLIN	1ETERS	INCHES				
	MIN	MAX	MIN	MAX			
А	1.10	1.30	0.043	0.049			
В	0.70	0.90	0.028	0.035			
С	1.50	1.70	0.059	0.066			
D	0.50	0.70	0.020	0.028			
E	0.08	0.20	0.003	0.008			
F	0.30	BSE	0.012	2 BSE			

## NOTES

- 1. Dimensioning and tolerances per ANSI Y14.M, 1985.
- 2. Controlling dimension: millimeters.
- 3. Dimensions are exclusive of mold flash and metal burrs.

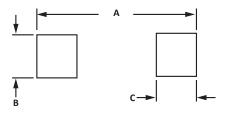




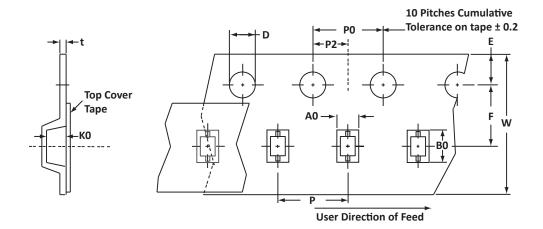
PAD LAYOUT DIMENSIONS							
DINA	MILLIN	IETERS	INCHES				
DIM MIN M		MAX	MIN	MAX			
А	1.85	2.03	0.070	0.080			
В	0.38	0.64	0.015	0.025			
С	0.25	0.51	0.010	0.020			

## **NOTES**

1. Controlling dimension: millimeters



# **TAPE AND REEL**



SPECIFICATIONS												
REEL DIA.	TAPE WIDTH	A0	В0	ко	D	E	F	W	P0	P2	Р	tmax
178mm (7")	8mm	1.00 ± 0.10	1.95 ± 0.05	0.075 ± 0.05	1.50 ± 0.10	1.75 ± 0.10	3.50 ± 0.05	8.00 ± 0.30	4.00 ± 0.10	2.00 ± 0.05	4.00 ± 0.10	0.25

## NOTES

- 1. Dimensions are in millimeters.
- 2. Surface mount product is taped and reeled in accordance with EIA-481.
- 3. Empty pocket between sprocket holes.
- 4. Suffix T7 = 7" Reel 3,000 pieces per 8mm tape.
- 5. Marking on Part marking code (see page 2) and date code.

Package outline, pad layout and tape specifications per document number 06037.R3 8/10.

ORDERING INFORMATION							
BASE PART NUMBER LEADFREE SUFFIX TAPE SUFFIX QTY/REEL REEL SIZE T							
RSB6.8S	n/a	-T7	3,000	7"	n/a		
This device is only available in a Lead-Free configuration.							

05176.R9 4/13 Page 5 <u>www.protekdevices.com</u>



## **COMPANY INFORMATION**

#### **COMPANY PROFILE**

In business more than 20 years, ProTek Devices™ is a privately-held company located in Tempe, Arizona, that offers a product line of transient voltage suppressors (TVS); avalanche breakdown diodes; steering diode TVS arrays and other surge suppressor component products. These TVS devices protect electronic systems from the effects of lightning, electrostatic discharge (ESD), nuclear electromagnetic pulses (NEMP), inductive switching and EMI / RFI. ProTek Devices also offers high performance interface and linear products that include analog switches; multiplexers; LED drivers; audio control ICs; RF and related high frequency products. The analog devices work in a host of consumer; industrial; automotive and other applications.

# **CONTACT US**

#### **Corporate Headquarters**

2929 South Fair Lane Tempe, Arizona 85282 USA

## By Telephone

General: 602-431-8101

Sales: & Marketing: 602-414-5109 Customer Service: 602-414-5114

Product Technical Support: 602-414-5107

#### By Fax

General: 602-431-2288

### By E-mail:

Sales: sales@protekdevices.com

Customer Service: <a href="mailto:service@protekdevices.com">service@protekdevices.com</a>
Technical Support: <a href="mailto:support@protekdevices.com">support@protekdevices.com</a>

## ProTek Devices (Asia Pacific) Pte. Ltd.

8 Ubi Road 2, #06-19

Zervex

Singapore - 408538 Tel: +65-67488312 Fax: +65-67488313

## Web

www.protekdevices.com

COPYRIGHT © ProTek Devices 2007 - This literature is subject to all applicable copyright laws and is not for resale in any manner.

SPECIFICATIONS: ProTek reserves the right to change the electrical and or mechanical characteristics described herein without notice

DESIGN CHANGES: ProTek reserves the right to discontinue product lines without notice and that the final judgement concerning selection and specifications is the buyer's and that in furnishing engineering and technical assistance. ProTek assumes no responsibility with respect to the selection or specifications of such products. ProTek makes no warranty, representation or guarantee regarding the suitability of its products for any particular purpose, nor does ProTek assume any liability arising out of the application or use of any product or circuit and specifically disclaims any and all liability without limitation special, consequential or incidental damages.

LIFE SUPPORT POLICY: ProTek Devices products are not authorized for use in life support systems without written consent from the factory.

# **X-ON Electronics**

Largest Supplier of Electrical and Electronic Components

Click to view similar products for ESD Suppressors / TVS Diodes category:

Click to view products by ProTek Devices manufacturer:

Other Similar products are found below:

60KS200C D18V0L1B2LP-7B D5V0F4U5P5-7 DESD5V0U1BB-7 NTE4902 P4KE27CA P6KE11CA P6KE39CA-TP P6KE8.2A

SA110CA SA60CA SA64CA SMBJ12CATR SMBJ33CATR SMBJ8.0A ESD101-B1-02ELS E6327 ESD105-B1-02EL E6327 ESD112-B1-02EL E6327 ESD119B1W01005E6327XTSA1 ESD5V0L1B02VH6327XTSA1 ESD7451N2T5G 19180-510 CPDT-5V0USP-HF

3.0SMCJ33CA-F 3.0SMCJ36A-F HSPC16701B02TP D3V3Q1B2DLP3-7 D55V0M1B2WS-7 DESD5V0U1BL-7B DRTR5V0U4SL-7

SCM1293A-04SO ESD200-B1-CSP0201 E6327 SM12-7 SMF8.0A-TP SMLJ45CA-TP CEN955 W/DATA 82350120560 VESD12A1A-HD1-GS08 CPDUR5V0R-HF CPDQC5V0U-HF CPDQC5V0USP-HF CPDQC5V0-HF D1213A-01LP4-7B D1213A-02WL-7

MMAD1108/TR13 5KP100A 5KP15A 5KP18A 5KP48A 5KP90A