

Customer

Specification For Approval

Description	Standard Enclosed Type Air Ultrasonic Transducer			
Part Number	400E08S			
Issued Date	May 25 2015			
Quantity				
Version				
Customer Ref. No.				
С	Customer Approval Signature/Chop			
Approved By	Checked By	Prepared By		



1 Scope

Model 400E08S is a miniature air ultrasonic transducer housed in a one piece of stainless steel of SUS316, which is highly resist to corrosive environment. This transducer has a feature of broad beam angle of around 120° and free of side lobes.

2 Part Number

400E08S Standard Enclosed Type Air Ultrasonic Transducer

3 Dimension

As per Figure 1

4 Specification

(rated at temperature 25±3°C, 45 to 60% RH, unless otherwise noted)

	Items	Specification	Remarks
4-1	Center Frequency (Fc)	40.0±2.0KHz	
4-2	Sound Pressure Level	102dB (min)	At Frequency of max SPL 0dB re 0.0002µbar Measured at 30cm 10Vrms Sine Wave input Detail see attached Figure 2
4-3	Sensitivity	-78dB (min)	At Frequency of max SEN 0dB=1Volt/µbar Detail see attached Figure 3
4-4	Figure Of Merit (SPL+SEN)	15dB (min)	At Fc
4-5	Bandwidth (FOM)	3.0KHz (min)	-6dB
4-6	Capacitance	1900±20%pF	Measured at 1KHz
4-7	Max. Driving Voltage	15Vrms	Cont.
4-8	Total Beam Angle	120°±10°	-6dB
4-9	Operation Temperature	-30° to +70°C	
4-10	Storage Temperature	-40° to +80°C	



5 Environmental Characteristics

- 5-1 Overall echo sensitivity shall not change by more than ±3dB in the temperature range of -30°C to 70°C, at a relative humidity of ±50%
- 5-2 Overall echo sensitivity shall not change by more than ±3dB in the humidity range of 10% to 90% at the temperature of 25℃
- 5-3 Overall echo sensitivity shall be within ±3dB of the specified values after the device is subjected to any or all of the belows
- **5-3-1** Operation at 90% relative humidity and 40°C for 100 hours, followed by a normalization period of 24 hours at 30% and 25°C
- **5-3-2** Storage at -40°C to + 80°C for 24 hours followed by a normalization period of an hour at 25°C
- **5-3-3** Vibration at 10 to 55Hz, 1.5mm amplitude. 1 minute sweep. X, Y, Z, 3 each axis for 3 hours.
- **5-3-4** Shock: After impact of 50G is applied following. X, Y, Z, 3 axis /3 cycle / each direction.
- **5-3-5** Drop: After free drop from 1 meter height onto concrete floor, 3 times

6 Mechanical Characteristics

Lead strength

To pull longitudinally 1.0 kgf min.

To push longitudinally 1.0 kgf min.

7 Warranty

- **7-1** Warranty period is one year after delivery
- **7-2** Defective transducers attributable to manufacturer's responsibility shall be replaced for free, during the warranty period. However, following cases are out of the this replacement.
- **7-2-1** Unsuitable handling or misuse by user.
- **7-2-2** Modification or repair by user.
- **7-2-3** Any other cases not responsible for manufacturer such as natural calamity, accident, etc.

This warranty covers only replacement. Any loss derived from failure or malfunction of the transducer, or cost to replace is excluded from this warranty.



Dimensions: unit mm

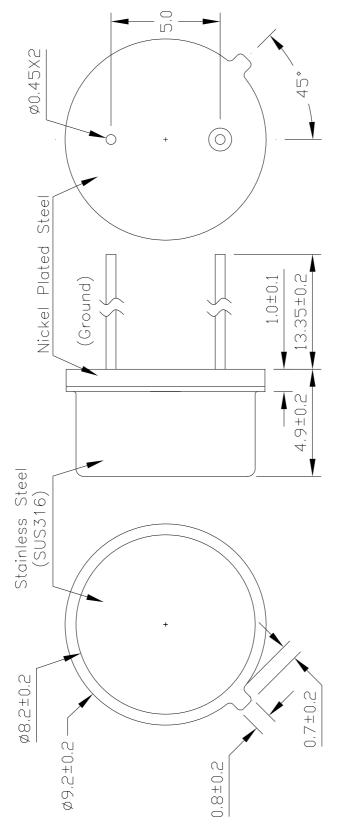
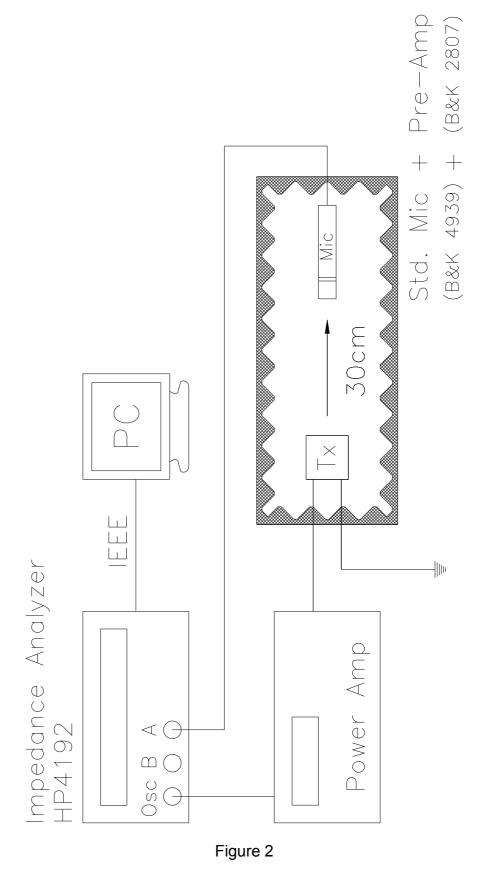


Figure 1





5



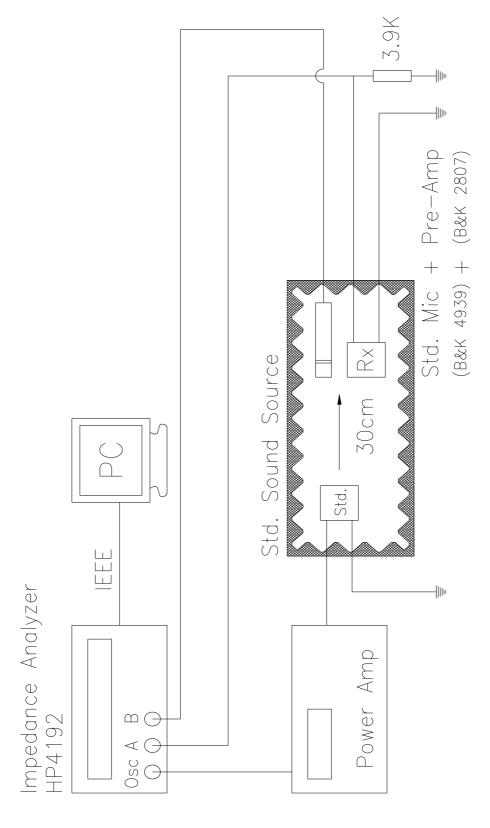


Figure 3

X-ON Electronics

Largest Supplier of Electrical and Electronic Components

Click to view similar products for Proximity Sensors category:

Click to view products by Pro-Wave Electronics manufacturer:

Other Similar products are found below:

01.001.5653.1 70.340.1028.0 70.360.2428.0 70.364.4828.0 70.810.1053.0 72.360.1628.0 73.363.6428.0 8027AL20NL2CPXX FYCC8E1-2 9221350022 922AA2W-A9P-L PLS2 GL-12F-C2.5X10(LOT3) 972AB2XM-A3N-L 972AB3XM-A3P-L PS3251 980659-1 QT-12 E2E2-X5M41-M4 E2E-X14MD1-G E2E-X2D1-G E2EX2ME2N E2EX3D1SM1N E2E-X4MD1-G E2E-X5E1-5M-N E2E-X5Y2-N E2E-X7D1-M1J-T-0.3M-N E2FMX1R5D12M E2K-F10MC1 5M EH-302 EI3010TBOP EI5515NPAP MS605AU EP175-32000 IFRM04N35B1/L IFRM04P1513/S35L IFRM06P1703/S35L IFRM08P1501/S35L IFRM12N17G3/L IFRM12P17G3/L IFRM12P3502/L IFRM12P37G1/S14L ILFK12E9189/I02 ILFK12E9193/I02 IMM2582C OISN-013 25.161.3253.0 25.332.0653.1 25.352.0653.0 25.352.0753.0