High Current Molded Power Inductor - PA5402 & PM5402 Series



P875. A (09/20)

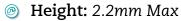












Footprint: 4.7mm x 4.31mm Max

© Current Rating: up to 12A

@ Inductance Range: 0.1 to 22uH

Migh current, low DCR, and high efficiency

Shielded construction and compact design

Minimized acoustic noise and minimized leakage flux noise

200 Vdc Isolation Between Terminal and Core

Available in Commercial (PA) and Automotive (PM) grades



Electrical Specifications @ 25°C – Operating Temperature –55°C to +125°C								
Commercial <sup>6,7</sup>	Automotive <sup>6,7</sup>	Inductance <sup>5</sup>	Rated³ Current	DC Resistance		Saturation² Current		
		100KHz, 1.0V	TYP.	TYP.	MAX.	TYP.		
		uH±20%	A	mΩ	$\mathbf{m}$ Ω	A		
PA5402.101NLT	PM5402.101NLT	0.10*	12	3.2	4	35		
PA5402.181NLT	PM5402.181NLT	0.18*	13.5	4.6	5.4	28		
PA5402.221NLT	PM5402.221NLT	0.22*	13	6.6	7.3	24		
PA5402.331NLT	PM5402.331NLT	0.33	10	7.8	8.6	18		
PA5402.471NLT	PM5402.471NLT	0.47	8	11.2	14	12		
PA5402.561NLT	PM5402.561NLT	0.56	7.3	13.5	16	10		
PA5402.681NLT	PM5402.681NLT	0.68	7	16	19	10		
PA5402.102NLT	PM5402.102NLT	1.0	5	22	27	8.5		
PA5402.122NLT	PM5402.122NLT	1.2	4.8	25	30	7.8		
PA5402.152NLT	PM5402.152NLT	1.5	4.5	34.8	42	7		
PA5402.222NLT	PM5402.222NLT	2.2	4	51	61	6		
PA5402.332NLT	PM5402.332NLT	3.3	3.5	69	76	4		
PA5402.472NLT	PM5402.472NLT	4.7	2.6	95	105	3.5		
PA5402.562NLT	PM5402.562NLT	5.6	2.2	112	125	3		
PA5402.682NLT	PM5402.682NLT	6.8	2.1	150	172	2.8		
PA5402.822NLT	PM5402.822NLT	8.2	2	158	180	2.5		
PA5402.103NLT	PM5402.103NLT	10	1.8	215	243	2.3		
PA5402.153NLT	PM5402.153NLT	15	1.5	325	374	1.9		
PA5402.223NLT	PM5402.223NLT	22	1.2	470	500	1.4		

Power.PulseElectronics.com

High Current Molded Power Inductor - PA5402 & PM5402 Series



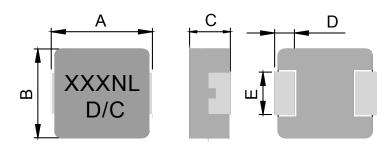
#### Notes:

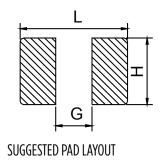
- 1. Actual temperature of the component during system operation (ambient plus temperature rise) must be within the standard operating range.
- 2. The saturation current is the current at which the initial inductance drops approximately 30% at the stated ambient temperature. This current is determined by placing the compnent in the specified ambient environment and applying a short duration pulse current (to eliminate self-heating effect) to the component.
- The rated current is the DC current required to raise the component temperature by approximately 40°C. Take note that the components' performance varies depending on the system condition. It is suggested that the component be tested at the system level, to verify the temperature rise of the component during system operation.
- The part temperature (ambient+temp rise) should not exceed 125°C under worst case operating conditions. Circuit design, PCB trace size and thickness, airflow and other cooling provisions all affect the part temperature. Part temperature should be verified in the end application.

- Please note that the inductance tolerance of all parts are ±20%, except those indicated by an \* which are +/- 30%.
- Parts shown in bold are standard catalog parts and are available through sample stock and distribution. Parts in lighter font are available but are not necessarily held in sample stock or distribution and lead times may be longer. Please contact Pulse for availablity.
- The PM prefix parts are AEC-Q200 qualified and has full automotive IATF16949 certification. The mechanical dimensions are 100% tested in production but do not necessarily meet a product capability index (Cpk) 1.33 and therefore may not strictly conform to PPAP.
- Special characteristics

#### **Mechanical**

## PA5402/PM5402





Sorios	٨	R	ſ	n	T

FINAL LAYOUT

Series	A	В	C	D	E	1	G	Н
PA5402/PM5402	4.45+/-0.25	4.06+/-0.25	1.8+/-0.2	0.76+/-0.3	2.0+/-0.2	5.2	2.2	2.4

All Dimensions in mm.

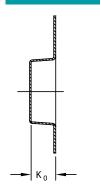
2

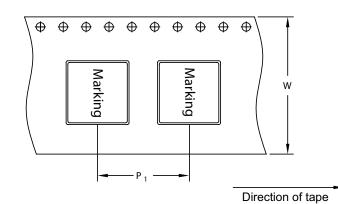
Power.PulseElectronics.com P875. A (09/20)

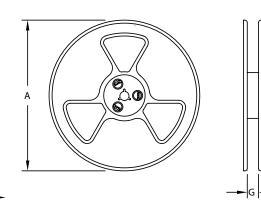
High Current Molded Power Inductor - PA5402 & PM5402 Series



## **TAPE & REEL INFO**



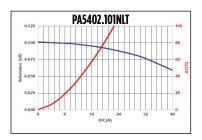




SURFACE MOUNTING TYPE, REEL/TAPE LIST							
	REEL SIZ	<u>/</u> E (mm)	TA	QTY			
	A	G	P <sub>1</sub>	W	K <sub>o</sub>	PCS/REEL	
PA5402/PM5402	Ø330	12.4	8	12	2.3	3000	

## **Typical Performace Curves**

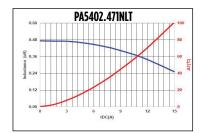
## PA5402/PM5402

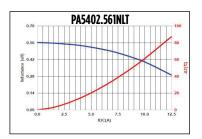








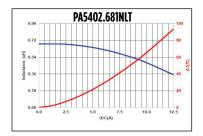


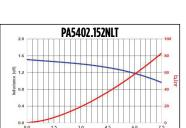


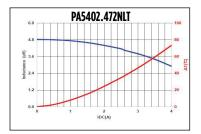
Power.PulseElectronics.com

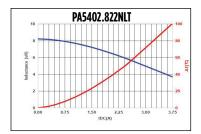
P875. A (09/20)

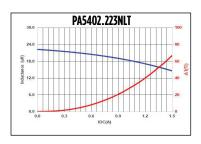
High Current Molded Power Inductor - PA5402 & PM5402 Series



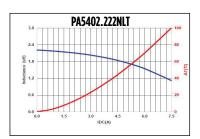


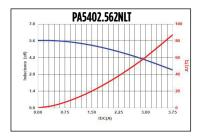


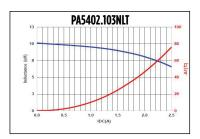


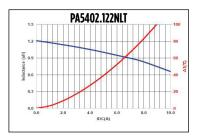


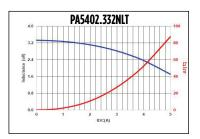




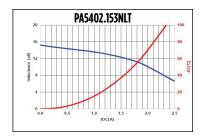












### **For More Information:**

Americas - prodinfo\_power@pulseelectronics.com | Europe - power-apps-europe@pulseelectronics.com | Asia - power-apps-asia@pulseelectronics.com

Performance warranty of products offered on this data sheet is limited to the parameters specified. Data is subject to change without notice. Other brand and product names mentioned herein may be trademarks or registered trademarks of their respective owners. © Copyright, 2020. Pulse Electronics, Inc. All rights reserved.



# **X-ON Electronics**

Largest Supplier of Electrical and Electronic Components

Click to view similar products for Fixed Inductors category:

Click to view products by Pulse manufacturer:

Other Similar products are found below:

CR43NP-680KC CR54NP-820KC CR54NP-8R5MC CTX32CT-100 70F224AI MGDQ4-00004-P MHL1ECTTP18NJ MHL1JCTTD12NJ PE-51506NL PE-53601NL PE-53602NL PE-53630NL PE-53824SNLT PE-62892NL PE-92100NL PG0434.801NLT PG0936.113NLT 9310-16 PM06-2N7 PM06-39NJ A01TK 1206CS-471XJ HC2-2R2TR HC2LP-R47-R HC3-2R2-R 1206CS-151XG RCH664NP-140L RCH664NP-4R7M RCH8011NP-221L RCP1317NP-332L RCP1317NP-391L RCR1010NP-470M RCR110DNP-331L DH2280-4R7M DS1608C-106 ASPI-4020HI-R10M-T B10TJ B82477P4333M B82498B3101J000 B82498B3680J000 ELJ-RE27NJF2 1812CS-153XJ 1812CS-183XJ 1812CS-223XJ 1812LS-104XJ 1812LS-105XJ 1812LS-124XJ 1812LS-154XJ 1812LS-223XJ 1812LS-224XJ