SMT Power Inductors

Power Beads - PG1712.XXXHLT Series











@ Current Rating: Over 100Apk

@ Inductance Range: 100nH to 220nH

Height: 9.3mm Max

Footprint: 9.6mm x 6.4mm Max

Electrical Specifications @ 25°C — Operating Temperature - 40°C to +130°C ⁷								
Part Number	Inductance ¹ @ OA _{DC}	Inductance ² @Irated (nH TYP)	Irated 3 (ADC)	$\begin{array}{c} \operatorname{\textbf{DCR}}^{4} \\ (\mathrm{m}\Omega \ \mathrm{nominal}) \end{array}$	Saturation Current ⁵ (A TYP)		Heating Current ⁶	Width (W)
	(nH +/- 10%)				25°C	100°C	(A TYP)	
PG1712.101HLT	100	100	65	0.17+/-5%	112 ⁺	98	- 65	6.5
PG1712.121HLT	115	115	65		97	80		
PG1712.151HLT	150	150	65		75	63		6.4
PG1712.331HLT	220	175	50		44	39		

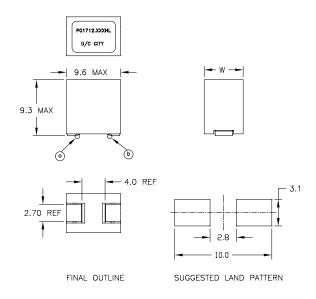
NOTES:

- 1. Inductance measured at 100kHz, 100mVrms.
- 2. Inductance at Irated is the value of the inductance at 25°C at the listed rated current.
- The rated current as listed is either the saturation current (25°C or 100°C) or the heating current depending on which value is lower.
- 4. The nominal DCR is measured from point (a) to point (b), as shown below on the mechanical drawing.
- 5. The saturation current is the typical current which causes the inductance to drop by 20% at the stated ambient temperatures (25°C, 100°C). This current is determined by placing the component in the specified ambient environment and applying a short duration pulse current (to eliminate self-heating effects) to the component.
- 6. The heating current is the DC current which causes the part temperature to increase by approximately 40°C when used in a typical application.

- 7. In high volt*time applications, additional heating in the component can occur due to core losses in the inductor which may necessitate derating the current in order to limit the temperature rise of the component. To determine the approximate total losses (or temperature rise) for a given application, the coreloss and temperature rise curves can be used.
- Parts with the HLT suffix are sold in tape and reel packaging. Pulse complies to industry standard tape and reel specification EIA-481.
 - The tape and reel for this product has a width (W=24mm), pitch (Po=16mm) and depth (Ko=10.3mm). Samples of these parts can be ordered by removing the HLT suffix and replacing with HL.
- 9. The temperature of the component (ambient plus temperature rise) must be within the stated operating temperature range.

Mechanical Schematic

PG1712.XXXHLT





Weight 2.60/ grams

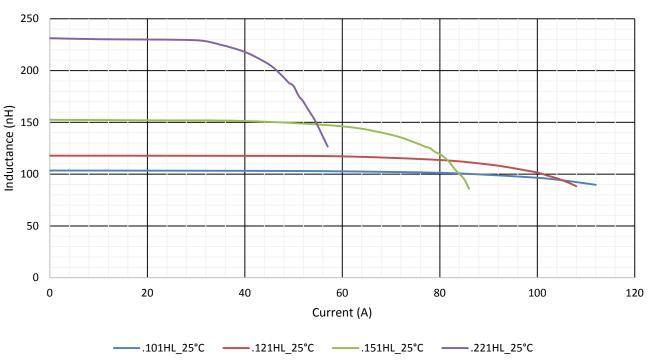
Tape & Reel 300/ reel

Dimensions: mr

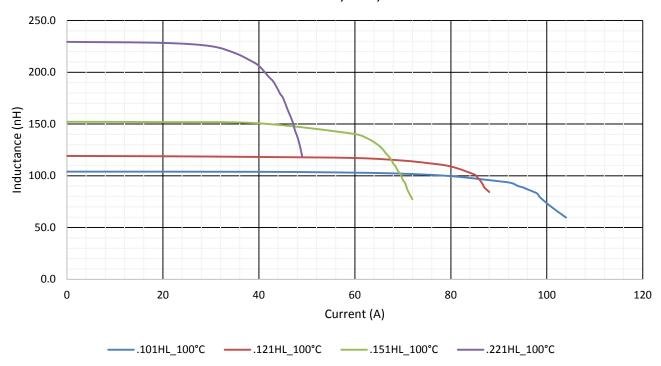
Unless otherwise specified, all tolerance are ±0.25.



PG1712.XXXHL, LvsI, 25°C

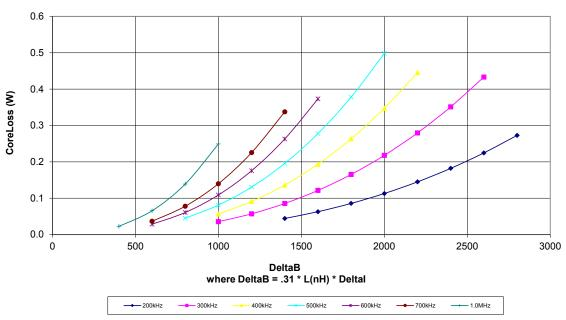


PG1712.XXXHL, LvsI, 100°C

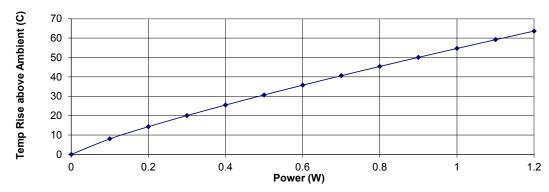








PG1712.XXXHL Temp Rise vs Power Dissipation



Total Power Dissipation (W) = CopperLoss + CoreLoss CopperLoss = Irms^2 * Rdc(mOhms) / 1000...



X-ON Electronics

Largest Supplier of Electrical and Electronic Components

Click to view similar products for Fixed Inductors category:

Click to view products by Pulse manufacturer:

Other Similar products are found below:

CR43NP-680KC CR54NP-820KC CR54NP-8R5MC CTX32CT-100 70F224AI MGDQ4-00004-P MHL1ECTTP18NJ MHL1JCTTD12NJ PE-51506NL PE-53601NL PE-53602NL PE-53630NL PE-53824SNLT PE-62892NL PE-92100NL PG0434.801NLT PG0936.113NLT 9310-16 PM06-2N7 PM06-39NJ A01TK 1206CS-471XJ HC2-2R2TR HC2LP-R47-R HC3-2R2-R 1206CS-151XG RCH664NP-140L RCH664NP-4R7M RCH8011NP-221L RCP1317NP-332L RCP1317NP-391L RCR1010NP-470M RCR110DNP-331L DH2280-4R7M DS1608C-106 ASPI-4020HI-R10M-T B10TJ B82477P4333M B82498B3101J000 B82498B3680J000 ELJ-RE27NJF2 1812CS-153XJ 1812CS-183XJ 1812CS-223XJ 1812LS-104XJ 1812LS-105XJ 1812LS-124XJ 1812LS-154XJ 1812LS-223XJ 1812LS-224XJ