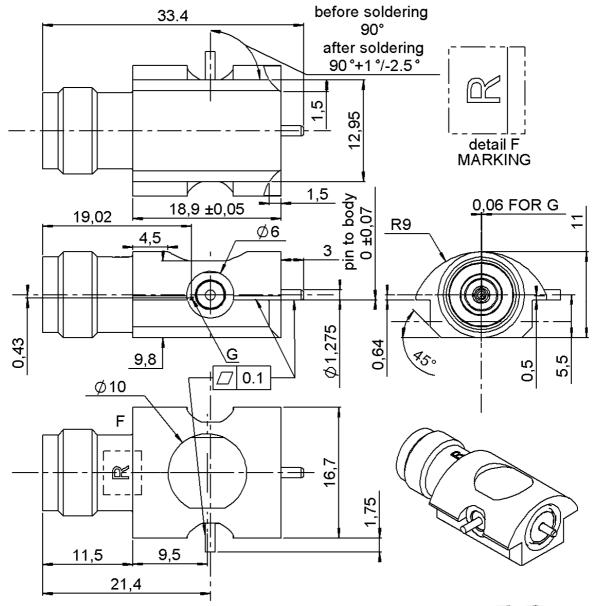
R143.422.957

Series: TNC



All dimensions are in mm.

COMPONENTS	MATERIALS	PLATING (μm)
BODY CENTER CONTACT OUTER CONTACT INSULATOR GASKET OTHERS PARTS -	BRASS BERYLLIUM COPPER BRASS PEEK - BRASS -	NPGR NPGR NPGR -

Issue: 0823 D

In the effort to improve our products, we reserve the right to make changes judged to be necessary.



PACKAGING IN REEL 110

50 O

R143.422.957

Series: TNC

PACKAGING

Standard	Unit	Other	
110	'W' option	Contact us	

SPECIFICATION

1301-RNT 408 4010 UEN rev C

ELECTRICAL CHARACTERISTICS

impedance		50	52
Frequency		DC-3	GHz
VSWR	1.1 +	0,1000	x F(GHz) Maxi
Isolation at DC to 1 Ghz		-47	DB Typical
Isolation at 1 to 2 Ghz		-43	DB Typical
Isolation at 2 to 3 Ghz		-40	DB Typical
Insertion loss DC to 1 Ghz		0.1	√F(GHz) dB Maxi
Insertion loss 1 to 2 Ghz		0.15	dB Maxi
Insertion loss 2 to 3 Ghz		0.2	dB Maxi
RF leakage		NA	- F(GHz)) dB Maxi

RF leakage Voltage rating 300 Veff Maxi
Dielectric withstanding voltage Insulation resistance Power withstanding 80 W at 0.9 Ghz

80 W at 0.9 Ghz
50 W at 1.9 Ghz

ENVIRONMENTAL

Operating temperature
Hermetic seal
Panel leakage

-40/+85 ° C

NA Atm.cm3/s

NA

OTHERS CHARACTERISTICS

Assembly instruction

Others:

Action Mating force:

20 N MAX

15 N min

MECHANICAL CHARACTERISTICS

Center contact retention

Axial force – Mating end
Axial force – Opposite end
Torque

NA N mini
NA N mini
NA N.cm mini

Axial force side pin (1)

Recommended torque

Impedance

Mating 22 N.cm Panel nut NA N.cm

Mating life 100 Cycles mini

Weight **20,9800** g

(1) Do not apply force on the center contac before Mounting the switch on PCB

Issue: 0823 D

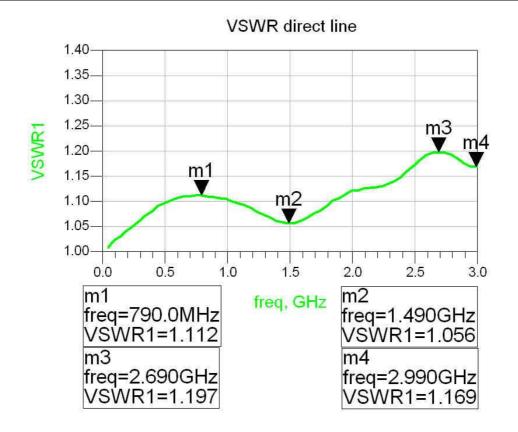
In the effort to improve our products, we reserve the right to make changes judged to be



Series: TNC

R143.422.957

PACKAGING IN REEL 110



1.40 1.35 1.30 m41.25 1.20 m3 1.15 m1 1.10 m2 1.05 1.00 0.0 0.5 1.0 1.5 2.0 2.5 3.0 m1m2 freq, GHz freg=1.040GHz freg=1.640GHz VSWR2=1.084 VSWR2=1.021 m3 m4

VSWR switched line

Issue: 0823 D In the effort to improve our products, we reserve the right to make changes judged to be necessary.

freq=2.240GHz

VSWR2=1.126



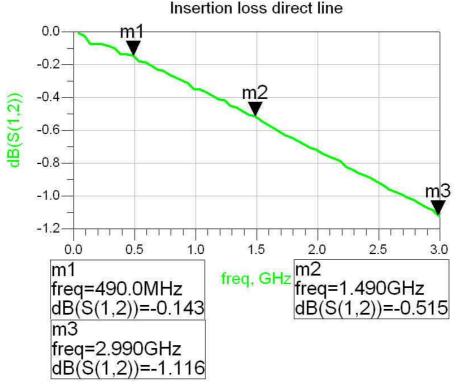
freq=3.000GHz

VSWR2=1.236

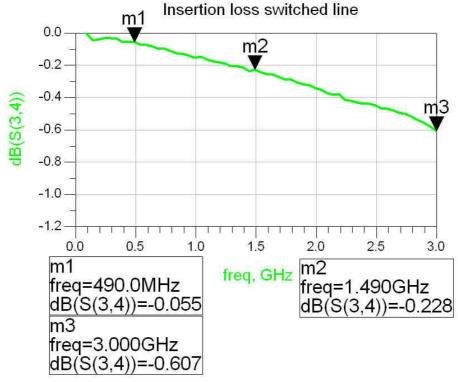
Series: TNC

R143.422.957

PACKAGING IN REEL 110



the measurement includes the insertion loss due to the test board and connectors



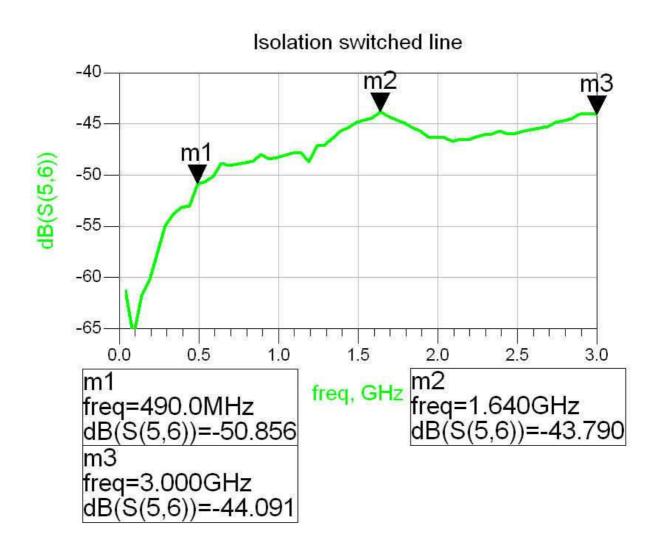
the measurement includes the insertion loss due to the test board and connectors

Issue: 0823 D In the effort to improve our products, we reserve the right to make changes judged to be



R143.422.957

Series: TNC



Issue: 0823 D

In the effort to improve our products, we reserve the right to make changes judged to be



R143.422.957

PACKAGING IN REEL 110

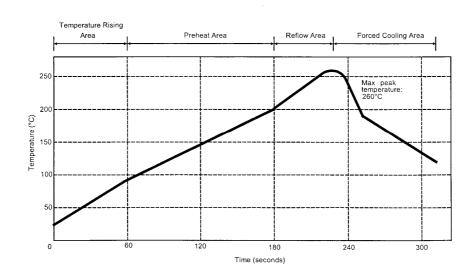
Series: TNC

SOLDER PROCEDURE

- 1. Deposit solder paste 'Sn Ag4 Cu0.5' on mounting zone by screen printing application. We recommend a low residue flux.
 - We advise a thickness of $150\ microm$ ($5.850\ microinch$). Verify that the edges of the zone are clean.
- 2. Placement of the receptacle on the mounting zone with an automatic machine of 'pick and place' type. A video camera is recommended for positioning of the component. Adhesive agents must not be used on the receptacle.
- 3. This process of soldering has been tested with convection oven .Below please find ,the typical profile to use.
- 4. The cleaning of printed circuit boards is not obliged .
- 5. Verification of solder joints and position of the component by visual inspection.

NOTE: The receptacle and the plug must not be mated before completion of this procedure

TEMPERATURE PROFILE



Parameter	Value	Unit
Temperature rising Area	1 - 4	°C/sec
Max Peak Temperature	260	°C
Max dwell time @260°C	10	sec
Min dwell time @235°C	20	sec
Max dwell time @235°C	60	sec
Temperature drop in cooling Area	-1 to -4	°C/sec
Max dwell time above 100°C	420	sec

Issue: 0823 D

In the effort to improve our products, we reserve the right to make changes judged to be

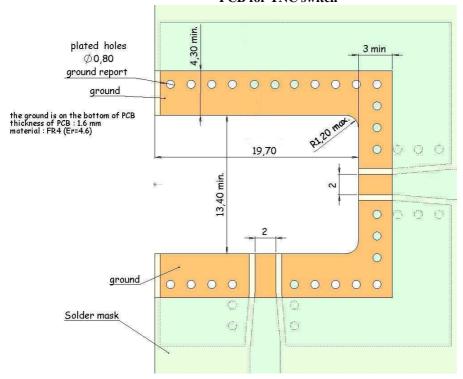


Series : TNC

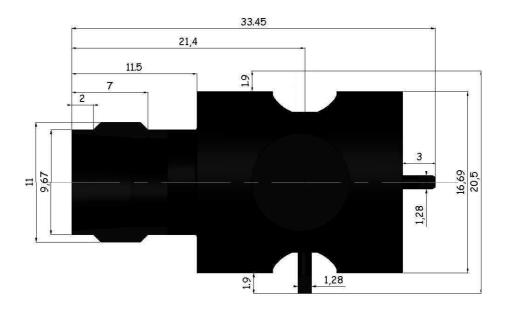
R143.422.957

Series:

PCB for TNC switch



Shadow of TNC switch for video camera



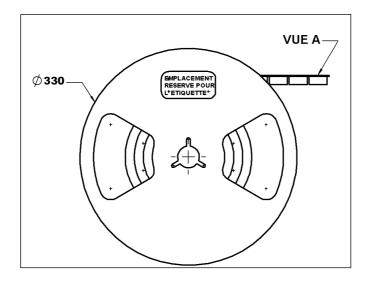
Issue: 0823 D

In the effort to improve our products, we reserve the right to make changes judged to be necessary.

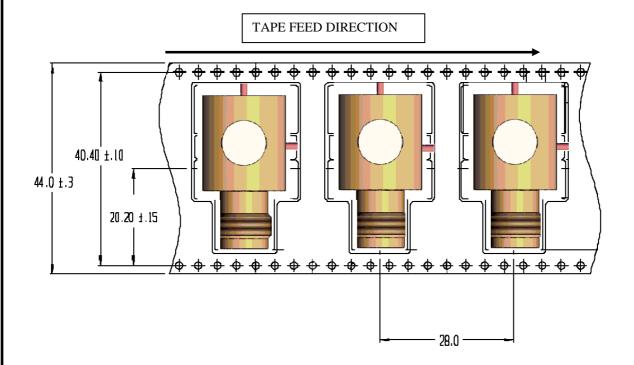


R143.422.957

Series: TNC



bobine Ech: 0.7



Issue: 0823 D
In the effort to improve our products, we reserve the right to make changes judged to be



X-ON Electronics

Largest Supplier of Electrical and Electronic Components

Click to view similar products for RF Connectors / Coaxial Connectors category:

Click to view products by Radiall manufacturer:

Other Similar products are found below:

8915-1511-000 89674-0827 6001-7071-019 6002-7051-003 6002-7551-202 6059674-1 619550-1 630059-000 M39030/3-01N 6500-7071-046 6769 CX050L2AQ 7002-1541-010 7002-1542-011 7004-1512-000 7009-1511-004 7010-1511-000 7029-1511-060 7101-1541-010 7101-1571-002 7105-1521-002 7145-1521-002 7203-1571-003 7209-1511-011 7210-1511-015 7210-1511-019 73137-5015 73216-2241 73404-2300 7405-1521-005 7405-1521-802 8527 8547 FS11V 877931 8808-1511-001 9074-9513-000 9101-9573-002 910A205F 9130-9573-002 PL11SC-026 PL375-33 PL40-5 PL74C-221 PL75MC-217 PL803-7 1200690078 1-201144-1 R107003010W R110A172100