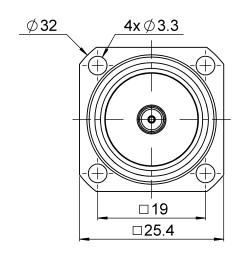
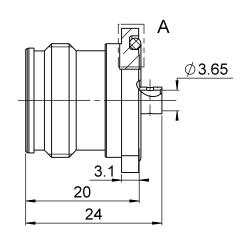


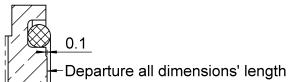


STRAIGHT SQUARE FLANGE JACK SOLDER TYPE CABLE .141

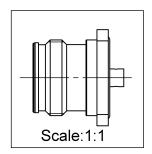
PAGE 1/3 ISSUE 10-03-16B SERIES 4.3-10 PART NUMBER R183252007

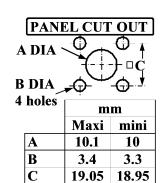


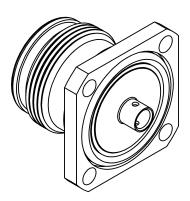




# DETAIL A SCALE 3 : 1







All dimensions are in mm.



COMPONENTS	MATERIALS	PLATING (μm)
Body	BRASS	BBR
Center contact	BRONZE	SILVER
Outer contact	BRONZE	SILVER
Insulator	PTFE	
Gasket	SILICONE RUBBER	
Others parts		
-	-	-
-	-	-



# **Technical Data Sheet**

STRAIGHT SQUARE FLANGE JACK SOLDER TYPE CABLE .141

PAGE <b>2/3</b>	ISSUE <b>10-03-16B</b>	SERIES <b>4.3-10</b>	PART NUMBER <b>R183252007</b>
-----------------	------------------------	----------------------	-------------------------------

#### **PACKAGING**

Standard	Unit	Other
50	Contact us	Contact us

### **ELECTRICAL CHARACTERISTICS**

50 Impedance Ω Frequency 0-6 GHz **VSWR** 1.02 0.0100 x F(GHz) Maxi Insertion loss 0.05 √F(GHz) dB Maxi RF leakage NA - F(GHz)) dB Maxi - ( Veff Maxi Voltage rating 500 Dielectric withstanding voltage 1500 Veff mini Insulation resistance 5000  $M\Omega$  mini

### **MECHANICAL CHARACTERISTICS**

Center contact retention

Axial force – Mating End
Axial force – Opposite end
Torque

30 N mini
N mini
N mini
N.cm mini

Recommended torque

 Mating
 NA
 N.cm

 Panel nut
 NA
 N.cm

 Clamp nut
 NA
 N.cm

 A/F clamp nut
 0.0000
 mm

Mating life 100 Cycles mini

Weight **35.4430** g

### **ENVIRONMENTAL**

Operating temperature -55~+90 °C
Hermetic seal NA Atm.cm3/s
Panel leakage IP67

#### **SPECIFICATION**

## **CABLE ASSEMBLY**

Stripping	а	b	С	d	е	f
mm	2.17	0	0	0	0	0

Assembly instruction: NA

Recommended cable(s)

BELDEN 1673A Flexiform 402 MB

Characteristics indicated on this data sheet are those that can be achieved with the highest performance cable. Intrinsic limitations of the cable may diminish the performance of the assembly

Cable retention

## **TOOLING**

Part Number	Description	Hexagon
R282053000	STRIPPING TOOL	
R282066000	POINTER GAUGE	
R282740000	SOLDERING MOUNTING	

### **OTHER CHARACTERISTICS**

PIM3<=-123 dBm, 2 carriers of +43dBm



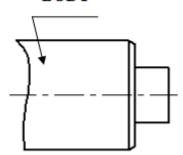


STRAIGHT SQUARE FLANGE JACK SOLDER TYPE CABLE .141

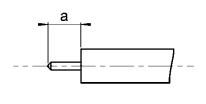
PAGE 3/3 ISSUE 10-03-16B SERIES 4.3-10 PART NUMBER R183252007

## COMPONENTS

## BODY



## STRIPPING DIMENSION



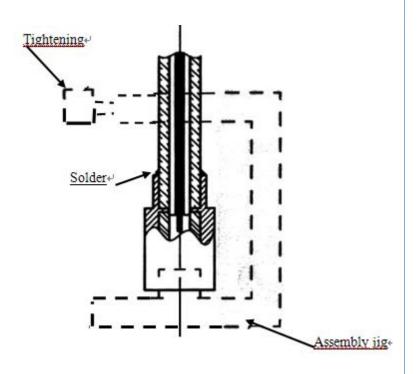
1

- -Strip the cable with the cable stripping tool.
- -Trim the cable inner conductor with the trimmer.
- -Clean the cable



2

- -Introduce the cable into the body until contact with the body shoulder.
- -Place the sub-assembly on assembly jig
- -Solder body on the cable.
- -Let assembly cool down before removing it from the jig.



# **X-ON Electronics**

Largest Supplier of Electrical and Electronic Components

Click to view similar products for RF Connectors / Coaxial Connectors category:

Click to view products by Radiall manufacturer:

Other Similar products are found below:

8915-1511-000 89674-0827 6001-7071-019 6002-7051-003 6002-7551-202 6059674-1 619550-1 630059-000 M39030/3-01N 6500-7071046 6769 CX050L2AQ 7002-1541-010 7002-1542-011 7004-1512-000 7009-1511-004 7010-1511-000 7029-1511-060 7101-1541-010
7101-1571-002 7145-1521-002 7203-1571-003 7209-1511-011 7210-1511-015 7210-1511-019 73137-5015 73216-2241 73404-2300 74051521-005 7405-1521-802 8527 8547 FS11V 877931 8808-1511-001 9049-9513-000 9074-9513-000 9101-9573-002 910A205F 91309573-002 PL11SC-026 PL375-33 PL40-5 PL74C-221 PL75MC-217 PL803-7 1200690078 1-201144-1 R107003010W R110A172100