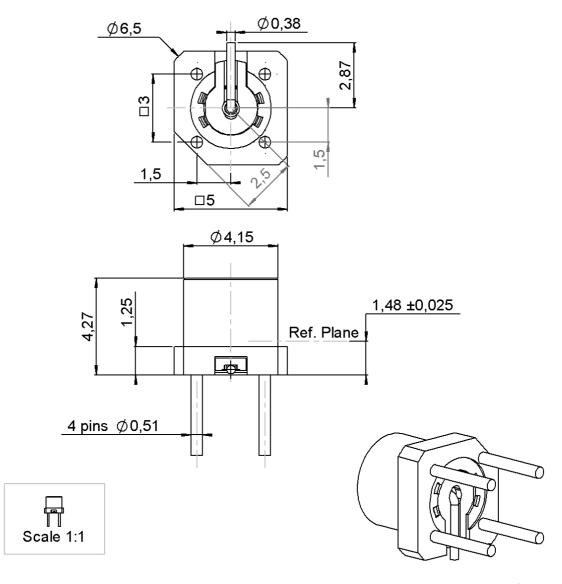
STRAIGHT MALE RECEPTACLE PIN IN PASTE SMOOTH BORE-TAPE AND REEL 500

R222.940.700

Series: SMP-COM



All dimensions are in mm.

COMPONENTS	MATERIALS	PLATING (μm)
BODY CENTER CONTACT OUTER CONTACT INSULATOR GASKET OTHERS PARTS -	BRASS BRASS - PEEK - -	NPGR NPGR - - -

Issue: 1121 C

In the effort to improve our products, we reserve the right to make changes judged to be necessary.



STRAIGHT MALE RECEPTACLE PIN IN PASTE

SMOOTH BORE-TAPE AND REEL 500

R222.940.700

Series: SMP-COM

PACKAGING

Standard Unit Other 500 Contact us

SPECIFICATION

ELECTRICAL CHARACTERISTICS

 $\begin{array}{ccc} \text{Impedance} & & \textbf{50} \;\; \Omega \\ \text{Frequency} & & \textbf{0-12.4*} \;\; \text{GHz} \end{array}$

VSWR 1.1** + 0,0000 x F(GHz) Maxi

Insertion loss

O.12 $\sqrt{F(GHz)}$ dB Maxi

RF leakage

- (NA - F(GHz)) dB Maxi

Voltage rating Voltage rating Dielectric withstanding voltage Insulation resistance S00 Veff mini 5000 M Ω mini

ENVIRONMENTAL

Operating temperature -55/+125 ° C

Hermetic seal NA Atm.cm3/s

Panel leakage NA

OTHER CHARACTERISTICS

Assembly instruction NA

Others:

*ROS 1.35 at 12.4GHz

**ROS at 6GHz

MECHANICAL CHARACTERISTICS

Center contact retention

Axial force – Mating end
Axial force – Opposite end
Torque

6.8 N mini
NA N.cm mini

Recommended torque

Mating NA N.cm Panel nut NA N.cm

Mating life 100 Cycles mini

Weight **0,3570** g

Issue: 1121 C

In the effort to improve our products, we reserve the right to make changes judged to be necessary.

RADIALL®

STRAIGHT MALE RECEPTACLE PIN IN PASTE

R222.940.700

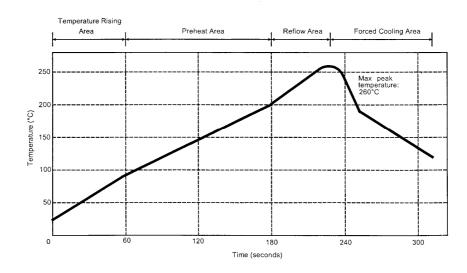
SMOOTH BORE-TAPE AND REEL 500

Series: SMP-COM

SOLDER PROCEDURE

- 1. Deposit solder paste 'SnAg4Cu0.5' on mounting zone by screen printing application. We recommend a low residue flux.
 - We advise a thickness of 150 micromm (5.850 microinch). Verify that the edges of the zone are clean.
- 2. Placement of the receptacle on the mounting zone with an automatic machine of 'pick and place' type. A video camera is recommended for positioning of the component. Adhesive agents must not be used on the receptacle.
- 3. This process of soldering has been tested with convection oven .Below please find ,the typical profile to use.
- 4. The cleaning of printed circuit boards is not obliged .
- 5. Verification of solder joints and position of the component by visual inspection.

TEMPERATURE PROFILE



Parameter	Value	Unit
Temperature rising Area	1 - 4	°C/sec
Max Peak Temperature	260	°C
Max dwell time @260°C	10	sec
Min dwell time @235°C	20	sec
Max dwell time @235°C	60	sec
Temperature drop in cooling Area	-1 to -4	°C/sec
Max dwell time above 100°C	420	sec

Issue: 1121 C In the effort to improve our products, we reserve the right to make changes judged to be necessary.



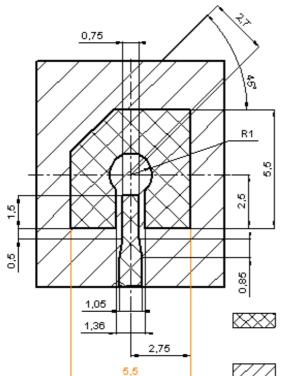
STRAIGHT MALE RECEPTACLE PIN IN PASTE

SMOOTH BORE-TAPE AND REEL 500

R222.940.700

Series: SMP-COM

STANDARD PAD(For ROGERS 4350)



COPLANAR LINE

Pattern and signal are on the same side.

Thickness of PCB: 1.6mm

The material of PCB is the epoxy resin of

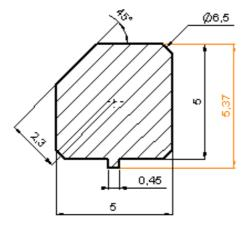
glass fabrics bacs (ER:4.8).

The solder resist should be printed exept for the land pattern on the PCB.

Lands forsolder paste

Ground + Varnish

SHADOW OF RECEPTACLE FOR VIDEO CAMERA



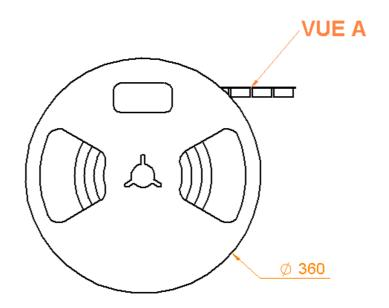
Issue: 1121 C
In the effort to improve our products, we reserve the right to make changes judged to be

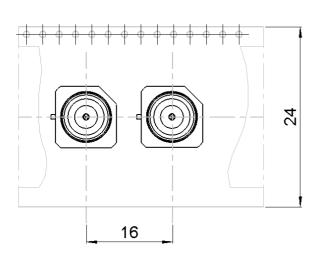


STRAIGHT MALE RECEPTACLE PIN IN PASTE SMOOTH BORE-TAPE AND REEL 500

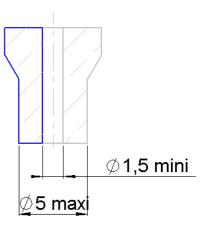
R222.940.700

Series: SMP-COM





AIR SUNCTION



Issue: 1121 C
In the effort to improve our products, we reserve the right to make changes judged to be



X-ON Electronics

Largest Supplier of Electrical and Electronic Components

Click to view similar products for RF Connectors / Coaxial Connectors category:

Click to view products by Radiall manufacturer:

Other Similar products are found below:

8915-1511-000 89674-0827 6001-7071-019 6002-7051-003 6002-7551-202 6059674-1 619550-1 630059-000 M39030/3-01N 6500-7071-046 6769 CX050L2AQ 7002-1541-010 7002-1542-011 7004-1512-000 7009-1511-004 7010-1511-000 7029-1511-060 7101-1541-010 7101-1571-002 7145-1521-002 7203-1571-003 7209-1511-011 7210-1511-015 7210-1511-019 73137-5015 73216-2241 73404-2300 7405-1521-005 7405-1521-802 8527 8547 FS11V 877931 8808-1511-001 9049-9513-000 9074-9513-000 9101-9573-002 910A205F 9130-9573-002 PL11SC-026 PL375-33 PL40-5 PL74C-221 PL75MC-217 PL803-7 980-8666-005 1200690078 1-201144-1 R107003010W