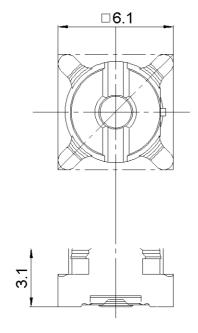
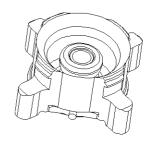
R223.424.000

Series : MMBX







All dimensions are in mm.

_	COMPONENTS	MATERIALS	PLATING (μm)	
	BODY CENTER CONTACT OUTER CONTACT INSULATOR GASKET OTHERS PARTS -	BRASS BRASS - LIQUID CRYSTAL POLYMER	NPGR NPGR -	

**Issue:** 0736 B

In the effort to improve our products, we reserve the right to make changes judged to be



R223.424.000

Series: MMBX

### **PACKAGING**

'W' option

### Unit Other

Contact us

### **ELECTRICAL CHARACTERISTICS**

### **ENVIRONMENTAL**

**SPECIFICATION** 

Impedance **50** Ω Frequency

**0-12.4** GHz

**VSWR**  $1.065 + 0.0000 \times F(GHz) Maxi$ Insertion loss **0.12**  $\sqrt{F(GHz)}$  dB Maxi

RF leakage **100** - F(GHz)) dB Maxi

Voltage rating 330 Veff Maxi Dielectric withstanding voltage 1000 Veff mini

Insulation resistance 1000 M $\Omega$  mini

**-55/+155** ° C Operating temperature Hermetic seal NA Atm.cm3/s

Panel leakage NA

### **OTHER CHARACTERISTICS**

Assembly instruction NA

Others:

to 6 GHz

Interface MMBX only,up to 2.5 GHz

PCB to PCB -45dB up to 2.5 GHz

Mated pair height 6.7mm

### **MECHANICAL CHARACTERISTICS**

Center contact retention

Standard

100

Axial force – Mating end 10 N mini Axial force – Opposite end 10 N mini

Torque

NA N.cm mini

Recommended torque

Mating NA N.cm Panel nut NA N.cm

Mating life **100** Cycles mini

Weight **0,3050** g

**Issue:** 0736 B

In the effort to improve our products, we reserve the right to make changes judged to be



R223.424.000

Series: MMBX

# SOLDER PROCEDURE OF MMBX RECEPTACLE IN INDUSTRIAL ENVIRONMENT

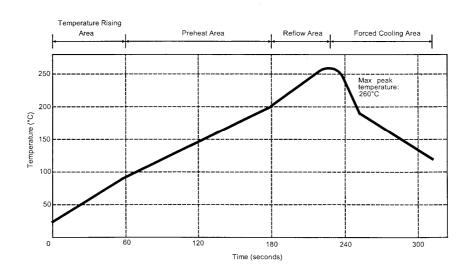
- Deposit solder paste 'SnAg4Cu0.5' on mounting zone by screen printing application. We recommend a low residue
  - We advise a thickness of 150 micromm (5.850 microinch). Verify that the edges of the zone are clean.
- Placement of the receptacle on the mounting zone with an automatic machine of 'pick and place' type.

A video camera is recommended for positioning of the component.

Adhesive agents must not be used on the receptacle.

- This process of soldering has been tested with convection oven. Below please find, the typical profile to use.
- The cleaning of printed circuit boards is not obliged.
- Verification of solder joints and position of the component by visual inspection.

### **TEMPERATURE PROFILE**



Parameter	Value	Unit
Temperature rising Area	1 - 4	°C/sec
Max Peak Temperature	260	°C
Max dwell time @260°C	10	sec
Min dwell time @235°C	20	sec
Max dwell time @235°C	60	sec
Temperature drop in cooling Area	-1 to -4	°C/sec
Max dwell time above 100°C	420	sec

**Issue:** 0736 B

In the effort to improve our products, we reserve the right to make changes judged to be

necessary.

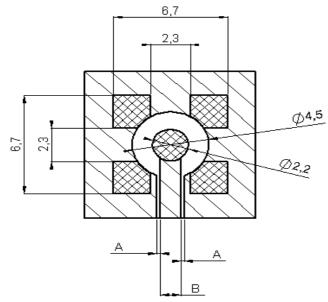


R223.424.000

Series: MMBX

# MMBX SERIES INFORMATIONS

## **PCB**



### **COPLANAR LINE**

Pattern and signal are on the same side The material of PCB is epoxy resin (FR4). (Er = 4.6)

The solder resist should be printed Except for the land pattern on the PCB



Pattern



Land for solder paste

## APPLICATION 75Ω


### WITH B = 0.55mm

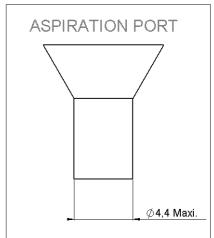
PCB thickness (mm)	Coplanar ligne A (mm)
0,8	0,350
1,0	0,360
1,2	0,365
1,6	0,375

### APPLICATION $50\Omega$

#### WITH B = 1,2mm

,		
PCB thickness (mm)	Coplanar ligne A (mm)	
0,8	0,190	
1,0	0,200	
1,2	0,205	
16	0.210	





**Issue:** 0736 B

In the effort to improve our products, we reserve the right to make changes judged to be

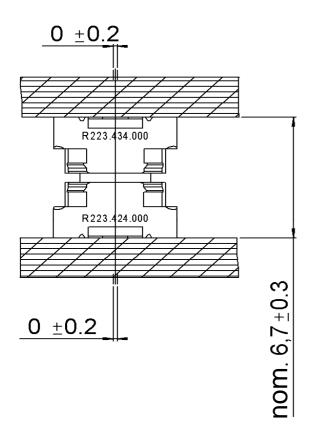
necessary.

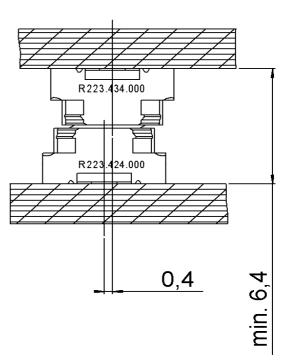


R223.424.000

Series: MMBX

# **MMBX SERIES INFORMATIONS**





**Issue:** 0736 B

In the effort to improve our products, we reserve the right to make changes judged to be



## **X-ON Electronics**

Largest Supplier of Electrical and Electronic Components

Click to view similar products for RF Connectors / Coaxial Connectors category:

Click to view products by Radiall manufacturer:

Other Similar products are found below:

8915-1511-000 89674-0827 6001-7071-019 6002-7051-003 6002-7551-202 6059674-1 619550-1 630059-000 M39030/3-01N 6500-7071-046 6769 CX050L2AQ 7002-1541-010 7002-1542-011 7004-1512-000 7009-1511-004 7010-1511-000 7029-1511-060 7101-1541-010 7101-1571-002 7145-1521-002 7203-1571-003 7209-1511-011 7210-1511-015 7210-1511-019 73137-5015 73216-2241 73404-2300 7405-1521-005 7405-1521-802 8527 8547 FS11V 877931 9049-9513-000 9074-9513-000 9101-9573-002 910A205F 9130-9573-002 PL11SC-026 PL375-33 PL40-5 PL74C-221 PL75MC-217 PL803-7 980-8666-005 1200690078 1-201144-1 R107003010W R110A172100