

Ultra Low Power sub 1GHz Radio Transceiver + Serial Flash Memory

The **RC-CC1310F-XXX** module is based on Texas Instruments CC1310F128 component more a 16M-bit of serial flash memory. This device combines a flexible, very low power RF transceiver with a powerful 48 MHz Cortex M3 microcontroller in a platform supporting multiple physical layers and RF standard.

Compared to the standard module (RC-CC1310-XXX) the "F" version has on board a 16M-bite serial flash memory (GD25Q16CEIG), programmable through SPI interface already cabled inside.



Module Information : RC-CC1310F - XXX Frequency 868=868MHz 915=915MHz

Sub-1Ghz technology is becoming one of the chief driving forces behind the **Internet of Things** (**lot**), in particular this type of module is ideal for this applications basically for the following reasons:

Ultra low power consumption, the consumption of this device is 5.5mA when receiving and 23.5mA when transmitting at +14dBm (13.4mA at +10dBm) in sleep mode the consumption is 0.6μA (microamps).

Long range operations, the sensitivity parameter is -110dBm at data rates of 50 kbps and down to -124dBm when the data rate is 0.625kbps.

Interference from other wireless communications can be overcome with 90dB of blocking. The RF output power levels can reach up to +14dBm.

All this ensure a robust signaling for long range communications.

SimpleLink-Easylink compatibility,ultra-low power platform designed (from TI) to easily implement the long-range connectivity with low power consumption on the Internet of Things projects (IoT).

TI-15.4 Stack, IEEE802.15.4e/g Standard Based Star Networking Software Designed for long range & robust star networks

6LoWPAN compatibility with mesh network stack for Contiki.

Applications:

- Low-Power Wireless Systems
- Smart Grid and Automatic Meter Reading
- Home and Building Automation
- Wireless Sensor Network
- 6LoWPAN systems

Feature:

- IEEE 802.15.4g mode switch support
- Ultra Low consumption technology
- Powerful ARM Cortex M3
- Supported by the open platform Contiki 6LoWPAN.
- Very Small size



Technical Characteristics

Characteristics	MIN	TYP	MAX	UNIT
Supply Voltage	2.7	3	3.8	VDC
Supply Current RX mode		5.5		mA
Supply Current TX mode> +10dBm		13.4		mA
Supply Current TX mode> +14dBm		23.5		mA
Supply Current Standby Mode		0.7		μA
Supply Current Shut Down Mode		185		nA
Operative Frequency		434/868/915		MHz
Frequency error		± 10		ppm
RF Power Output 50ohm (*)	-10		+14	dBm
RF Sensitivity 50kbps		- 110		dBm
RF Sensitivity long range mode 625bps		- 124		
Data Rate (*)	0,01		4	Mbit/s
Operative Temperature	-30		+75	°C
(*) Programmable parameter.		l		l

MICROCONTROLLER:

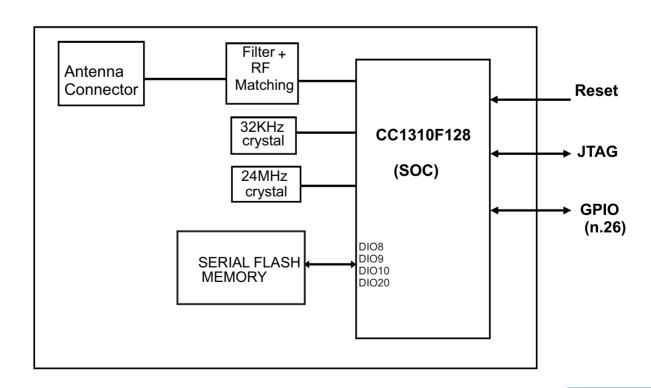
- Power ARM Cortex M3
- Up to 48MHz Clock Speed
- 128KB of On-System Programming Flash
- 8KB of SRAM for Cache General-Purpose RAM
- 20KB of Ultralow Leakege SRAM
- Support Over-the-Air Upgrade (OTA)

For more information and details, please refer to the CC1310 Texas Instruments datasheet.

SERIAL FLASH MEMORY

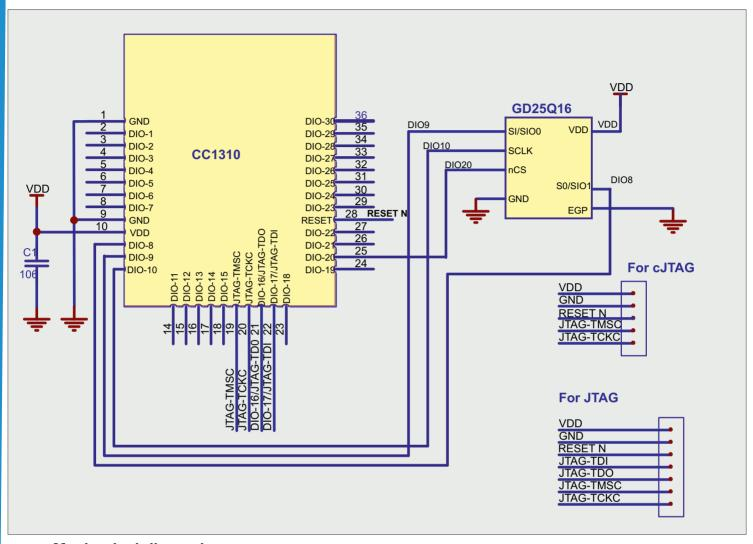
- Dual on Quad seral flash memory GD25Q16
- 16M-bite serial flash
- 2048 k-byte
- 256 bytes per programmable pages

Block Diagram






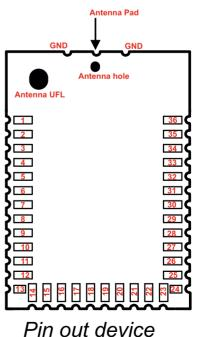
Reference Schematics



Mechanical dimensions



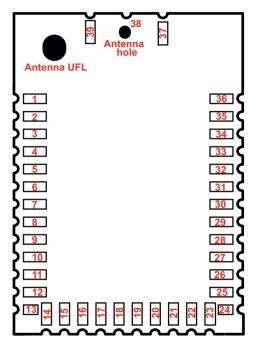
Thickness = 2,5mm





Terminal description RC-CC1310F-XXX


Pads	Name	Description
1	GND	Ground
2	DIO-1	GPIO, Sensor Controller, High drive capability
3	DIO-2	GPIO, Sensor Controller, High drive capability
4	DIO-3	GPIO, Sensor Controller, High drive capability
5	DIO-4	GPIO, Sensor Controller, High drive capability
6	DIO-5	GPIO, Sensor Controller, High drive capability
7	DIO-6	GPIO, Sensor Controller, High drive capability
8	DIO-7	GPIO, Sensor Controller, High drive capability
9	GND	Ground
10	VDD	Power
11	N.U.	Not used
12	N.U.	Not Used
13	N.U.	Not Used
14	DIO-11	GPIO
15	DIO-12	GPIO
16	DIO-13	GPIO
17	DIO-14	GPIO
18	DIO-15	GPIO
19	JTAG-TMSC	JTAG TMSC, High drive capability
20	JTAG-TCKC	JTAG TCKC
21	DIO-16	GPIO,JTAG -TDO, High drive capability
22	DIO-17	GPIO,JTAG-TDI, High drive capability
23	DIO-18	GPIO
24	DIO-19	GPIO
25	N.U.	Not Used
26	DIO-21	GPIO
27	DIO-22	GPIO
28	RESET-N	RESET, (Active low ,No internal pull up)
29	DIO-23	GPIO, Sensor Controller, Analog
30	DIO-24	GPIO, Sensor Controller, Analog
31	DIO-25	GPIO, Sensor Controller, Analog
32	DIO-26	GPIO, Sensor Controller, Analog
33	DIO-27	GPIO, Sensor Controller, Analog
34	DIO-28	GPIO, Sensor Controller, Analog
35	DIO-29	GPIO, Sensor Controller, Analog
36	DIO-30	GPIO, Sensor Controller, Analog
37	GND	Ground
38	Antenna	Antenna PAD
39	GND	Ground



Pin out device




Antenna Connection



Antenna pad connector

Type of Antenna connection



Connection using a SMT connector




(868.35MHz spiral Antenna)

You can use the "Antenna Pad Connector" if you want connect this device to a pcb antenna.



RC-CC1310F-XXX Adapter board

To make immediate usable the RC-CC1310F-XXX module with TI development systems has been realized the following board adapter.



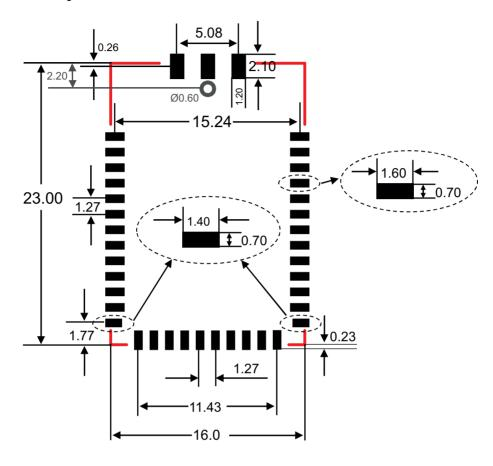
SMART RF06 Evaluation board (TI)



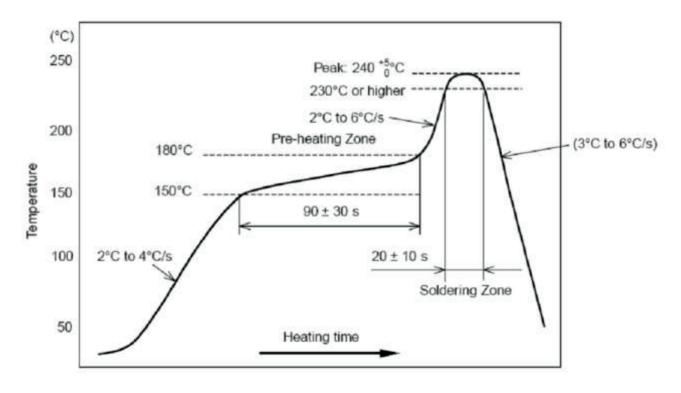
RC-CC1310-DK Evaluation kit



Recommended PCB Layout



Recommended Reflow Profile for Lead Free Solder



X-ON Electronics

Largest Supplier of Electrical and Electronic Components

Click to view similar products for RF Modules category:

Click to view products by Radiocontrolli manufacturer:

Other Similar products are found below:

HMC-C009 HMC-C011 nRF24L01P-MODULE-PCB HMC-C021 HMC-C024 XB9XT-DPRS-721 XBP9B-DMUTB022 nRF24L01P-MODULE-SMA CMD-KEY2-418-CRE XM-C92-2P-UA XB9XT-DPUS-721 V640-A90 HMC-C583 MAAM-008818-TR3000 MTSMC-H5-U SIMSA868-PRO SIMSA915C-PRO SIMSA868C-PRO SIMSA433C-PRO SIMSA915-PRO XBP9B-DMUT-042 HMC-C582 HMC-C022 XBP9B-DPST-041 XBP9B-DMWT-042 SM-MN-00-HF-RC HMC-C031 MT-02 M1002GB 702-W SIMSA868C-N-PRO SIMSA433C-N-PRO SIMSA915C-N-PRO ADP-R202-00B PEPPER WIRELESS C1 USB S2-10732-Z1T61 S2-107XB-Z2356-Z2352 S2-10672-Z1L85 S2-10686-Z1L1D S2-10688-Z1L1T S2-106BA-Z1P20 S2-1060C-Z1F0A S2-106R4-Z1Q6F-Z1Q6Q S2-106R4-Z1Q6J-Z1Q6Q S2-106RB-Z1Q6V-Z1Q6Q S2-107DR-Z1Y5B SU60-2230C-PU RC-TFSK3-868 NANO RFID POE 650201424G