Features

Regulated

Converters

- Compact 10.35 x 7.5mm SMD package
- Low profile (2.5mm)
- 3kVDC/1min isolation
- Low EMI emissions
- Ultra-wide temperature range -40°C to +125°C
- Fully automated, high-reliability design
- Semi-regulated 5V output

Description

The R05CTE05S is a low cost, low profile, 1W SMD isolated DC/DC single output converter with 4.5-5.5V input range and a semi-regulated 5V output. There is no minimum load requirement which is ideal for applications which switch into very light load operation modes. Standard isolation is 3kVDC/1min, and the operating temperature is from -40°C up to +125°C with derating. The fully-automated design which is equipped with short-circuit, over-current, over-temperature protection ensures the highest reliability in applications such communication, current sensing, and COM port isolation.

Selection Guide				
Part Number	Input Voltage Range [VDC]	Output Voltage [VDC]	Output Power [W]	Efficiency typ. ⁽¹⁾ [%]
R05CTE05S	4.5-5.5	5	1	54

Notes:

Note1: nom. V_{IN} = 5VDC, V_{OUT} = 5VDC, full load

DC/DC Conver

RxxCTExxS

1 Watt 16-Pin SOIC Single Output









IEC/EN62368-1 pending

Model Numbering



Notes:

Note2: add suffix "-R" for standard tape and reel packaging

add suffix "-CT" for bag packaging for more details refer to "PACKAGING INFORMATION"

Specifications (measured @ Ta= 25°C, nom. Vin, full load and after warm-up unless otherwise stated)

ABSOLUTE MAXIMUM RATINGS (3)							
Parameter	Condition	Min.	Тур.	Max.			
	+V _{IN} to -V _{IN}	-0.3VDC		6VDC			
Absolute Maximum Voltage	+V _{IN} to -V _{IN} or SGND _{IN}	-0.3VDC		6VDC			
	+Vout to -Vout or SGNDout	-0.3VDC		6VDC			
Operating IC Junction Temperature (T _J)				+150°C			
Lead Temperature				+260°C			
Storage Temperature (T _{STO})		-65°C		+150°C			

Notes:

Note3: Stresses beyond those listed under absolute maximum ratings can cause permanent damage to the device. (Values are at non-operating)

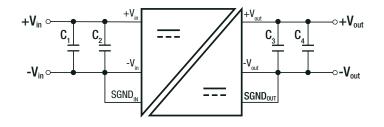


Series

Specifications (measured @ Ta= 25°C, nom. Vin, full load and after warm-up unless otherwise stated)

BASIC CHARACTERISTICS				
Parameter	Condition	Min.	Тур.	Max.
Input Voltage Range		4.5VDC	5VDC	5.5VDC
Under Voltage Lockout (UVLO)	DC-DC ON DC-DC OFF		3.28VDC 2.88VDC	
Under Voltage Lockout Hysteresis			190mV	
Input Current Range			370mA	
Quiescent Current			7mA	
Minimum Load		0%		
Internal Operating Frequency			30MHz	
Output Ripple Voltage	·		50mVp-p	100mVp-p

Typical Application Circuit

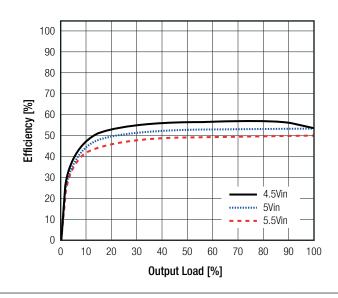


Input and Output Capacitors*

C ₁	C ₂	C ₃	C ₄	
10μF	0.1µF	10μF	0.1µF	

*these capacitors are mandatory for stable operation

Efficiency vs. Load



REGULATION							
Parameter	Condition	Min.	Тур.	Max.			
Output Voltage Accuracy	V_{IN} = 4.5-5.5VDC, load= 0A		±1.5%				
Line Population	V _N = 4.75-5.25VDC, load= 0.2A		±1.5%				
Line Regulation	V_{IN} = 4.5-5.5VDC, load= 0.2A		±5.0%				
Load Regulation	0% - 100% load		1.0%				



Series

Specifications (measured @ Ta= 25°C, nom. Vin, full load and after warm-up unless otherwise stated)

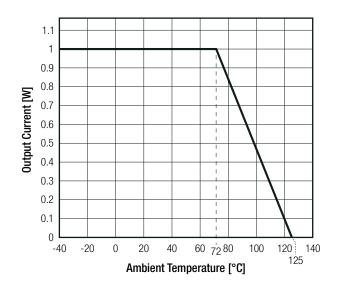
PROTECTIONS		
Parameter	Condition	Values
Short Circuit Protection (SCP)		continuous , hiccup mode
Over Current Protection		250mA, hiccup mode
Over Temperature Protection		automatic restart after cool down
Thermal Shutdown	IC junction temperature hysteresis	+160°C +20°C
Isolation Voltage	tested for 1 second rated for 1 minute	3.6kVDC 3kVDC
Isolation Resistance	V _{ISO} = 500VDC, 25°C	50Ω typ.
Isolation Capacitance		7pF typ.
External Clearance		>8mm
External Creepage		>8mm

ENVIRONMENTAL						
Parameter	Condition		Value			
Operating Temperature Range	@ natural convection 0.1m/s	with derating	-40°C to +125°C			
FOD	human-body model (HBM), ANSI/ESDA/JEDE	human-body model (HBM), ANSI/ESDA/JEDEC JS-001				
ESD	charged-device model (CDM), JEDEC JESD2	±2.0kV				
Moisture Sensitive Level	MSL peak temp. (5)	MSL peak temp. (5)				
	junction to T _{AMB}	63.8K/W				
Thermal Impedance (6)	junction to case (top)	21.4K/W				
Thermal impedance (9)	junction to case (bottom)	37.2K/W				
	38.5K/W					

Notes:

Note5: The Moisture Sensitivity Level rating according to the JEDEC industry standard classifications, and peak solder temperature Note6: Tested with 54.0 x 85.6mm 2 layer PCB with 105µm copper

Thermal Derating (6)





Series

Specifications (measured @ Ta= 25°C, nom. Vin, full load and after warm-up unless otherwise stated)

SAFETY AND CERTIFICATIONS						
Certificate Type (Safety)	Report Number	Standard				
Information Technology Equipment, General Requirements for Safety (CB Scheme)	nonding	IEC62368-1:2018, 3nd Edition				
Information Technology Equipment, General Requirements for Safety	ending	EN62368-1:2020 + A11:2020				
RoHS2		RoHS 2011/65/EU + AM2015/863				

DIMENSION AND PHYSICAL CHARACTERISTICS					
rpe Value					
10.35 x 7.5 x 2.50mm					
0.1g typ.					
_					

Dimension Drawing (mm)



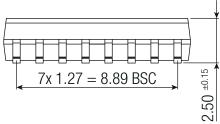


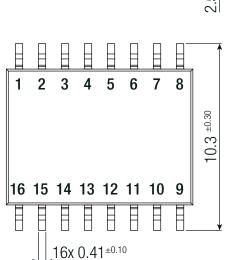


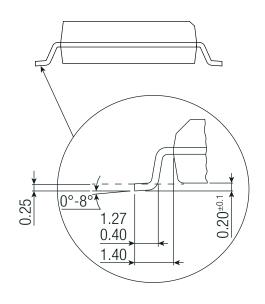
—		10.3	5 ±0	.10	→	ĺ
	ı					7.5 ±0.10
					H	·

Pad #	Function
1,2	-V _{IN}
3,4	$+V_{IN}$
5,6,7,8	SGND _{IN}
9,11,12	SGND _{OUT}
10	TM
13,14	+V _{OUT}
15,16	-V _{out}

 $\begin{array}{ll} \text{Tolerances:} & \text{x.x} = \pm 0.1 \text{mm} \\ & \text{x.xx} = \pm 0.05 \text{mm} \end{array}$



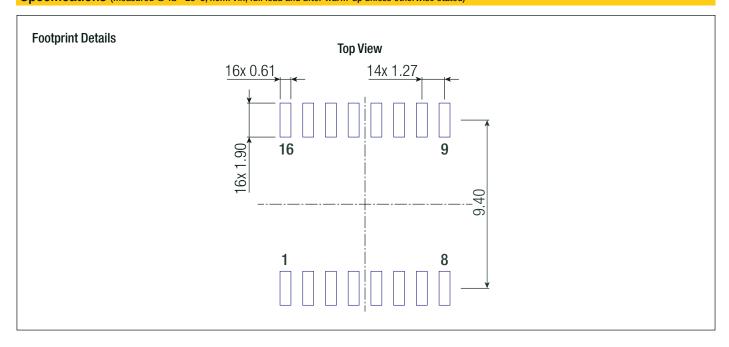






Series

Specifications (measured @ Ta= 25°C, nom. Vin, full load and after warm-up unless otherwise stated)



PACKAGING INFORMATION					
Parameter	Туре	Value			
	reel (diameter + width)	Ø330.0 + 24.8mm height			
Packaging Dimension (LxWxH)	tape and reel (carton)	355.6 x 355.6 x 50.8mm			
	moisture barrier bag ("-CT")	100.0 x 100.0 x 30mm			
Tape Width		24mm			
Deelessing Overstite.	tape and reel	500pcs			
Packaging Quantity	moisture barrier bag ("-CT")	10pcs			
Storage Temperature Range		-65°C to +150°C			

The product information and specifications may be subject to changes even without prior written notice. The product has been designed for various applications; its suitability lies in the responsibility of each customer. The products are not authorized for use in safety-critical applications without RECOM's explicit written consent. A safety-critical application is an application where a failure may reasonably be expected to endanger or cause loss of life, inflict bodily harm or damage property. The applicant shall indemnify and hold harmless RECOM, its affiliated companies and its representatives against any damage claims in connection with the unauthorized use of RECOM products in such safety-critical applications.

www.recom-power.com REV.: 0/2021 EC0-5

X-ON Electronics

Largest Supplier of Electrical and Electronic Components

Click to view similar products for Isolated DC/DC Converters category:

Click to view products by RECOM POWER manufacturer:

Other Similar products are found below:

ESM6D044440C05AAQ FMD15.24G PSL486-7LR Q48T30020-NBB0 JAHW100Y1 SPB05C-12 SQ24S15033-PS0S 18952 19-130041
CE-1003 CE-1004 GQ2541-7R RDS180245 MAU228 J80-0041NL DFC15U48D15 XGS-0512 XGS-1205 XGS-1212 XGS-2412 XGS2415 XKS-1215 06322 NCT1000N040R050B SPB05B-15 SPB05C-15 L-DA20 DCG40-5G QME48T40033-PGB0 XKS-2415 XKS-2412
XKS-1212 XKS-1205 XKS-0515 XKS-0505 XGS-2405 XGS-1215 XGS-0515 PS9Z-6RM4 73-551-5038I AK1601-9RT VI-N61-CM VI-R5022-EXWW PSC128-7iR RPS8-350ATX-XE DAS1004812 VI-LJ11-iz PQA30-D24-S24-DH VI-LN2-EW VI-PJW01-CZY