Features

Unregulated Converters

- 2 Watt power supply in SMD package
- -40°C to +100°C operating temperature
- 3kVDC/1 second or 1kVDC/1 second isolation
- No minimum load required
- IEC/EN/UL62368-1 certified, CB Report



R2SX

2 Watt SMD Single Output











UL62368-1 certified CAN/CSA-C22.2 No. 62368-1-14 certified UL60950-1 certified CAN/CSA-C22.2 No. 60950-1-07 certified IEC/EN62368-1 certified EN55032 compliant EN55024 compliant CB report

Description

The R2SX is a low profile, open-frame 2W SMD isolated DC/DC converter with either 3kVDC/1 second isolation (/H version) or 1kVDC/1 second isolation options. There is no minimum load requirement and the efficiency stays high over a wide 20% to 100% load range. The operating temperature is from -40°C up to +75°C at full load, and up to +100°C with derating. The converters are fully certified to IEC/EN/UL62368-1 and are 10/10 RoHS-conform. A simple low cost LC filter is all that is needed for Class B EMC compliance. The R2SX comes with a 3-year warranty.

Selection Guide					
Part Number	nom. Input Voltage [VDC]	Output Voltage [VDC]	Output Current [mA]	Efficiency typ. ⁽¹⁾ [%]	max. Capacitive Load ⁽²⁾ [μF]
R2SX-053.3	5	3.3	606	79	3300
R2SX-0505	5	5	400	81	3300
R2SX-1205	12	5	400	84	3300
R2SX-2405	24	5	400	85	3300
R2SX-2415	24	15	133	85	680
R2SX-2424	24	24	84	86	220

Notes:

Note1: Efficiency is tested at nominal input and full load at +25°C ambient Note2: Max Cap Load is tested at nominal input and full resistive load

Model Numbering



Notes:

Note3: without suffix, standard isolation voltage (1kVDC/1 second) with suffix "/H", high isolation voltage (3kVDC/1 second)

Note4: with suffix "-R", standard packaging tape and reel with suffix "-Tray" for optional tray packaging

Ordering Examples:

R2SX-0505-R 5Vin 5Vout Single Output 1kVDC/1 second isolation tape and reel packaging R2SX-2424/H-R Single Output 3kVDC/1 second isolation tape and reel packaging 24Vout R2SX-2424/H-Tray 24Vin 24Vout Single Output 3kVDC/1 second isolation tray packaging



Series

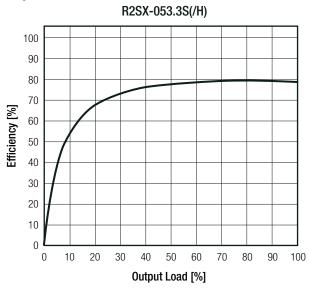
Specifications (measured @ Ta= 25°C, nominal input voltage, full load unless otherwise specified)

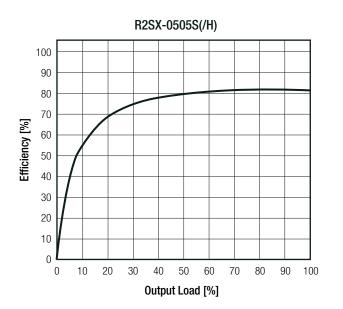
BASIC CHARACTERISTICS				
Parameter	Condition	Min.	Тур.	Max.
Internal Input Filter				capacitor
Input Voltage Range			±10.0%	
	nom. Vin = 5VDC		500mA	
Input Current	nom. Vin= 12VDC		200mA	
	nom. Vin = 24VDC		100mA	
	nom. Vin = 5VDC		40mA	
Quiescent Current	nom Vin= 12VDC		30mA	
	nom. Vin = 24VDC		15mA	
Minimum Load		0%		
Internal Operating Frequency		20kHz		
Output Ripple and Noise (5)	20MHz BW			150mVp-p

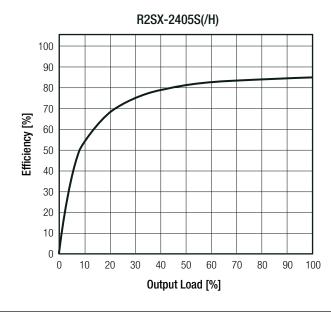
Notes:

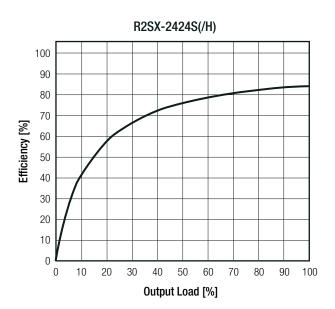
Note5: Measurements are made with a 0.1µF MLCC across output. (low ESR)

Efficiency vs. Load











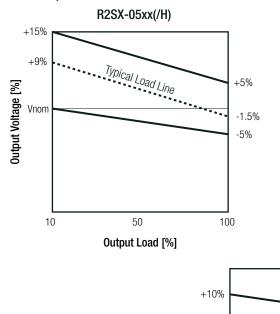
Series

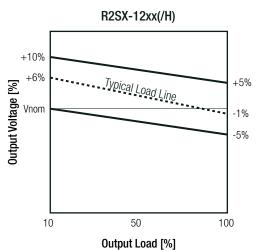
Specifications (measured @ Ta= 25°C, nominal input voltage, full load unless otherwise specified)

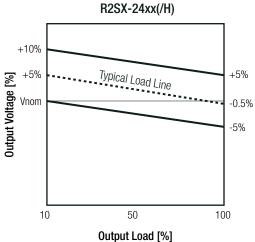
REGULATIONS			
Parameter	Con	dition	Value
Output Accuracy			±5.0% max.
Line Regulation	low line	to high line	$\pm 1.2\%$ typ. at 1.0% of Vin typ.
Load Regulation (6)	10% to 100% load	3.3Vout, 5Vout 12Vout 15Vout, 24Vout	15.0% max. 10.0% max.
Note	es:		

Note6: Operation below 10% load will not harm the converter, but specifications may not be met

Tolerance Envelope







PROTECTIONS				
Parameter		Туре		
	I/P to O/P	standard	tested for 1 second	1kVDC
Isolation Voltage	1/F 10 0/F	1/P to 0/P Standard	rated for 1 minute (7)	500VAC
	I/P to O/P	with suffix "/H"	tested for 1 second	3kVDC
	1/F to 0/F		rated for 1 minute (7)	1.5kVAC
Isolation Resistance				10GΩ min.
Isolation Capacitance				100pF max.
Insulation Grade				functional
Notes				

Notes:

Note7: For repeat Hi-Pot testing, reduce the time and/or the test voltage

Note8: Refer to local safety regulations if input over-current protection is also required. Recommended fuse: slow blow type

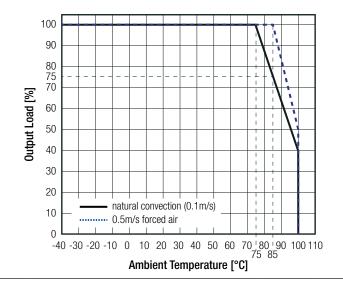


Series

Specifications (measured @ Ta= 25°C, nominal input voltage, full load unless otherwise specified)

ENVIRONMENTAL			
Parameter	Condition	Condition	
Operating Temperature Range	@ natural convection and full load (refer to "Der	@ natural convection and full load (refer to "Derating Graph")	
Operating Altitude			
Operating Humidity	non-condensing	non-condensing	
Pollution Degree			
Vibration			according to MIL-STD-202G
MTBF	according to MIL-HDBK-217F, G.B.	+25°C	12100 x 10 ³ hours
INITIDI	according to MIL-HDBK-217F, G.B.	+75°C	4400 x 10 ³ hours

Derating Graph (@ Chamber)



Certificate Type (Safety)	Report / File Number	Standard
Audio/video, information and communication technology equipment - Safety		UL62368-1, 2nd Edition, 2014
requirements	F224736	CAN/CSA -C22.2 No. 62368-1-14, 2nd Edition
Information Tookhology Equipment, Congral Paguiromenta for Cafaty	E224/30	UL60950-1, 2nd Edition, 2014
Information Technology Equipment, General Requirements for Safety		CAN/CSA-C22.2 No. 60950-1-07, 2nd Edition
Audio/video, information and communication technology equipment - Safety requirements (CB Scheme)	WD ITAV 100010 A0	IEC62368-1:2014, 2nd Edition
Audio/video, information and communication technology equipment - Safety requirements	WD-ITAV-190016-A0 -	EN62368-1:2014 + A11:2017
RoHS2		RoHS 2011/65/EU + AM2015/863

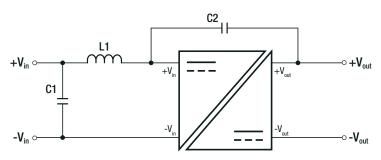


Series

Specifications (measured @ Ta= 25°C, nominal input voltage, full load unless otherwise specified)

EMC Compliance	Condition	Standard / Criterion
Electromagnetic Compatibility of Multimedia Equipment - Emission Requirements	with external filter (see filter suggestion below)	EN55032:2015 + AC:2016, Class B
Information technology equipment - Immunity characteristics - Limits and methods of measurement	WH-CE-E1803002	EN55024:2010 + A1:2015
ESD Electrostatic discharge immunity test	Air: ±2, 4, 6, 8kV Contact: ±2, 4kV	EN61000-4-2:2009, Criteria A
Radiated, radio-frequency, electromagnetic field immunity test	1, 3, 10V/m	EN61000-4-3:2010, Criteria A
Fast Transient and Burst Immunity	DC Power Port: ±0.5, 1, 2kV	EN61000-4-4:2012, Criteria A
Surge Immunity	DC Power Port: ±0.5, 1kV	EN61000-4-5:2017, Criteria B
Immunity to conducted disturbances, induced by radio-frequency fields	10V r.m.s	EN61000-4-6:2014, Criteria A
Power Magnetic Field Immunity	50Hz / 1A/m	EN61000-4-8:2010, Criteria A

EMC Filtering Suggestions for EN55032



Component List Class B

Model	C1	L1	C2
R2SX-05xx	10μF MLCC	10µH SMD Inductor	
R2SX-12xx	4.7µF MLCC	22µH SMD Inductor	470pF/4kVDC
R2SX-24xx	10μF MLCC	47µH SMD Inductor	

DIMENSION and PHYSICAL CHARACTERISTICS				
Parameter	Туре	Value		
Material	base PCB	black plastic, (UL94V-0) FR4, (UL94V-0)		
Package Dimension (LxWxH)		15.24 x 11.1 x 8.0mm		
Package Weight		1.6g typ.		

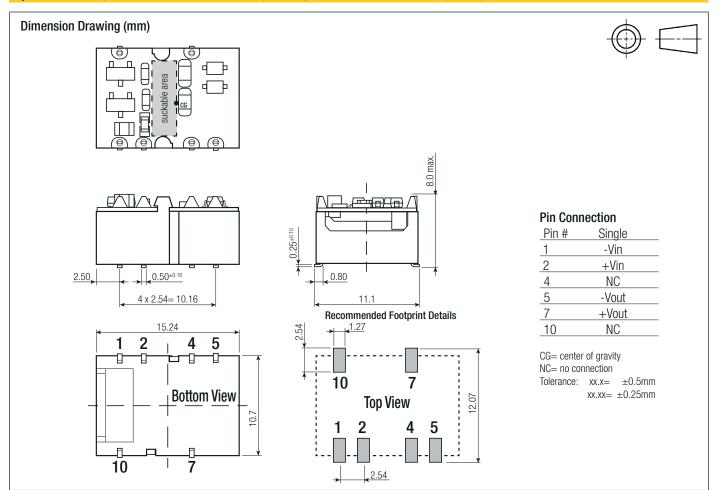
continued on next page

www.recom-power.com REV.: 1/2019 EC0-5



Series

Specifications (measured @ Ta= 25°C, nominal input voltage, full load unless otherwise specified)



PACKAGING INFORMATION				
	tape and reel (carton)	355.0 x 340.0 x 35.0mm		
Packaging Dimension (LxWxH)	reel	330.2 x 330.2 x 30.0mm		
	tray	260.0 x 205.0 x 27.0mm		
Packaging Quantity	tape and reel	250pcs		
	tray	30pcs		
Tape Width		24.0mm		
Storage Temperature Range	non-condensing	-55°C to +125°C		
Storage Humidity		5% - 95% RH max.		

The product information and specifications may be subject to changes even without prior written notice. The product has been designed for various applications; its suitability lies in the responsibility of each customer. The products are not authorized for use in safety-critical applications without RECOM's explicit written consent. A safety-critical application is an application where a failure may reasonably be expected to endanger or cause loss of life, inflict bodily harm or damage property. The applicant shall indemnify and hold harmless RECOM, its affiliated companies and its representatives against any damage claims in connection with the unauthorized use of RECOM products in such safety-critical applications.

X-ON Electronics

Largest Supplier of Electrical and Electronic Components

Click to view similar products for Isolated DC/DC Converters category:

Click to view products by Recom Power manufacturer:

Other Similar products are found below:

ESM6D044440C05AAQ FMD15.24G PSL486-7LR Q48T30020-NBB0 JAHW100Y1 SPB05C-12 SQ24S15033-PS0S 18952 19-130041
CE-1003 CE-1004 GQ2541-7R RDS180245 MAU228 J80-0041NL DFC15U48D15 XGS-0512 XGS-1205 XGS-1212 XGS-2412 XGS2415 XKS-1215 06322 NCT1000N040R050B SPB05B-15 SPB05C-15 L-DA20 DCG40-5G QME48T40033-PGB0 XKS-2415 XKS-2412
XKS-1212 XKS-1205 XKS-0515 XKS-0505 XGS-2405 XGS-1215 XGS-0515 PS9Z-6RM4 73-551-5038I AK1601-9RT VI-N61-CM VIR5022-EXWW PSC128-7iR RPS8-350ATX-XE DAS1004812 PQA30-D24-S24-DH VI-M5F-CQ VI-LN2-EW VI-PJW01-CZY