Features

- 35mW max. no load power consumption
- Efficiency up to 76%

SCP, OVP protection

• Isolated output 3kVAC / 1 min

Regulated Converter

- Wide operating temperature range: -40°C to +85°C
- Universal input 85-305VAC

Description

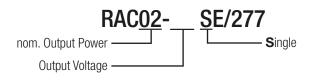
The ultra-compact RAC02-SE/277 modules are available with output voltages of 3.3, 5, 12 and 24V, and the input-to-output isolation is 3kVAC/1min. With a standby consumption of 35mW maximum, the mini power supplies are particularly suitable for energy-saving sleep mode and standby applications. Because of its compact design (height <18mm), it is a versatile solution for home automation and other similar applications. Complete with an integrated input filter, the series has enhanced EMI performance and complies with EN55032, class B. The mini power supplies are also protected against short circuit with fully automatic restart after the error has been solved. The converters are EN/UL60950-1 certified and come complete with a 3 year warranty.

Selection Guide						
Part Number	nom. Input Voltage Range [VAC]	Output Voltage [VDC]	Output Current [mA]	Efficiency typ ⁽¹⁾ [%]	Max. Capacitive Load ⁽²⁾ [µF]	
RAC02-3.3SE/277	100-277	3.3	600	67	12000	
RAC02-05SE/277	100-277	5	400	70	5500	
RAC02-12SE/277	100-277	12	167	73	500	
RAC02-24SE/277	100-277	24	83	76	160	

Notes:

Note1: Efficiency is tested at nominal input and full load at +25°C ambient Note2: Max Cap Load is tested by minimum input and constant resistor load

Model Numbering



Ordering	Examples:	
		0 147 11

RAC02-05SE/2//	2 Watt	5Vout	Ċ
RAC02-12SE/277	2 Watt	12Vout	S

Single Output Single Output



RAC02-SE/277







IEC/EN60950-1 certified CAN/CSA-22.2 No. 60950 certified UL60950-1 certified EN60335-1 certified EN55032 certified EN55024 certified EN55014 certified

RECOM **AC/DC** Converter

RAC02-SE/277

Specifications (measured @ Ta= 25°C, nom. Vin (115/230VAC), full load and after warm-up unless otherwise stated)

BASIC CHARACTERISTICS					
Parameter	Conc	Condition		Тур.	Max.
Input Voltage Range (3,4)	nom. Vin :	nom. Vin = 230VAC		277VAC	305VAC 430VDC
Input Current	-	115VAC 230VAC		47mA 30mA	
Inrush Current	cold start at +25°C	115VAC 230VAC			15A 30A
No load Power Consumption	85-305VA	85-305VAC, 47-63Hz			35mW
Input Frequency Range	AC I	AC Input			440Hz
Minimum Load ⁽⁵⁾				2%	
Hold-up Time	115	115VAC			
Internal Operating Frequency	100% load a	100% load at nominal Vin		55kHz	
Output Ripple and Noise (6)	20MHz BW	20MHz BW 3.3V all others			300mVp-p 250mVp-p

Notes:

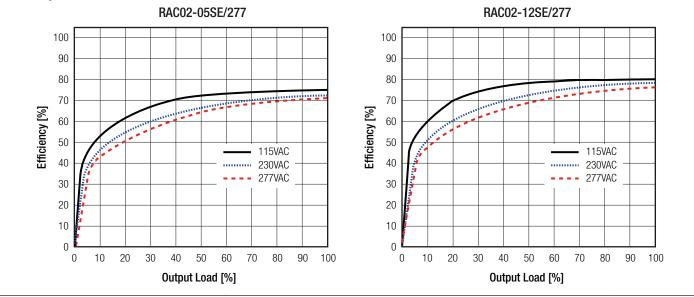
The products were submitted for safety files at AC-Input operation Note3:

Note4: No line derating required

Operation below 2% load will not harm the converter, but specifications may not be met Note5:

Note6: Ripple and Noise is the maximum peak-to-peak voltage value measured at the output with a 20MHz bandwidth, at rated line voltage at full load. And with a 47µF low-ESR electrolytic capacitor in parallel with a 0.1µF ceramic capacitor across output

Efficiency vs. Load



REGULATIONS		
Parameter	Condition	Value
Output Accuracy (7)		±6.0% max.
Line Regulation	low line to high line, full load	±1.5% max.
Load Regulation	2% to 100% load	6.0% typ.
Notes:		
Note7: Includes initial vo	Itage accuracy thermal drift, line regulation and load regulation at rated input y	voltage and load conditions

acy, thermal drift, line regulation and load regulation at rated input voltage and load conditions

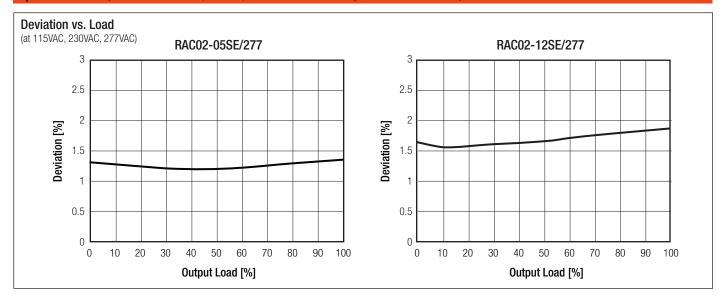
continued on next page

RECO **AC/DC** Converter

RAC02-SE/277

Specifications (measured @ Ta= 25°C, nom. Vin, full load and after warm-up unless otherwise stated)

Series

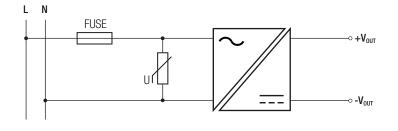


PROTECTIONS Parameter Туре Value Short Circuit Protection (SCP) below $100m\Omega$ continuous, automatic recovery Over Voltage Protection (OVP) 110% - 140% zener diode clamp **Over Voltage Category** OVCII **Over Current Limit** 110% - 190% **Isolation Voltage** 3kVAC tested for 1 minute I/P to O/P Isolation Resistance $1G\Omega$ min. Leakage Current 85-305VAC, 47-63Hz 10µA max.

Notes:

Note8:

Refer to local wiring regulations if input over-current protection is also required. Recommended fuse: T1A slow blow type Note9: An external MOV is recommended. The Varistor should comply with IEC-61051-2. e.g. EPCOS S 14 Series



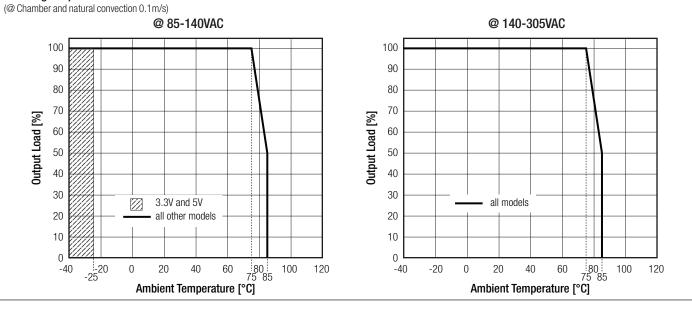
ENVIRONMENTAL				
Parameter	Conditio	on		Value
Operating Temperature Dange	@ patural convection 0.1m/c 140.205		full load	-40°C to +75°C
Operating Temperature Range	@ natural convection 0.1m/s, 140-305	OVAC	refer to derating graph	-40°C to +85°C
Maximum Case Temperature				+105°C
Thermal Impedance				8.5°C/W typ.
Operating Humidity	non-conder	non-condensing		5% - 95% RH max.
Vibration				according to MIL-STD-202G standard
MTBF	according to MIL-HDBK-217F, G.B.	+25°C	115VAC	2238 x 10 ³ hours
		+23 0	230VAC	1670 x 10 ³ hours
	continuo	d on novt	0000	

RAC02-SE/277

Specifications (measured @ Ta= 25°C, nom. Vin, full load and after warm-up unless otherwise stated)

Series

Derating Graph



SAFETY AND CERTIFICATIONS		
Certificate Type (Safety)	Report / File Number	Standard
Information Technology Equipment - General Requirments for Safety (CB Scheme)	L0339L26-CB-1-B4	IEC60950-1:2005, 2nd Edition + A2:2013
	LU339L20-0D-1-D4	EN60950-1:2006 + A2:2013
Information Technology Equipment, General Requirements for Safety	E224736-A24-UL	UL60950-1, 2nd Edition, 2014
		CAN/CSA-C22.2 60950-1, 2nd Edition, 2014
Household and similar electrical appliances - Safety - Part 1: General requirements	L0339L26-B2-L	EN60335-1:2012 + A11:2014
EAC Safety of Low Voltage Equipment	RU-AT.49.09571	TP TC 004/2011
RoHS2+		RoHS-2011/65/EU + AM-2015/863
EMC Compliance (Industrial)	Condition	Standard / Criterion
Electromagnetic compatibility of multimedia equipment – Emission Requirements		EN55032:2015, Class B
Information technology equipment - Immunity characteristics - Limits and methods of measurement		EN55024:2010
ESD Electrostatic discharge immunity test	±8kV air, ±4kV contact	EN61000-4-2:2009, Criteria B
Radiated, radio-frequency, electromagnetic field immunity test	3V/m	EN61000-4-3:2006 + A2:2010, Criteria A
Fast Transient and Burst Immunity	AC Power Port: ±1.0kV	EN61000-4-4:2012, Criteria A
Power Magnetic Field Immunity	50Hz, 1A/m	EN61000-4-8:2010, Criteria A
Voltage Dips and Interruptions	Voltage Dips >95%	EN61000-4-11:2004, Criteria A
	Voltage Dips 30%	EN61000-4-11:2004, Criteria A
	Voltage Interruptions >95%	EN61000-4-11:2004, Criteria B
Limits of Voltage Fluctuations & Flicker		EN61000-3-3:2013
EMC Compliance (Household)	Condition	Standard / Criterion
Electromagnetic compatibility - Requirements for household appliances, electric tools and similar apparatus - Part 1: Emission		EN55014-1:2006+A2:2011
Information technology equipment - Immunity characteristics - Limits and methods of measurement		EN55014-2:2015
ESD Electrostatic discharge immunity test	±8kV air, ±4kV contact	IEC61000-4-2:2008, Criteria A
Radiated, radio-frequency, electromagnetic field immunity test	3V/m	IEC61000-4-3:2006 + A2:2010, Criteria A
Fast Transient and Burst Immunity	AC Power Port: ±1kV DC Output: ±0.5kV	IEC61000-4-4:2012, Criteria A

RECOM AC/DC Converter

RAC02-SE/277

Specifications (measured @ Ta= 25°C, nom. Vin, full load and after warm-up unless otherwise stated)

Series

Opermeations (measured @ ra= 25 c, nom. vin, run load and after warm-up unless otherwise

SAFETY AND CERTIFICATIONS				
EMC Compliance (Household)	Condition	Standard / Criterion		
Surge Immunity	AC Power Port:L to N \pm 2kV DC Output: L to N \pm 1kV	IEC61000-4-5:2014, Criteria B		
Immunity to conducted disturbances, induced by radio-frequency fields	3 Vr.m.s.	IEC61000-4-6:2013, Criteria A		
Voltage Dips and Interruptions	Voltage Dips >95%	IEC61000-4-11:2004, Criteria B		
	Voltage Dips 30%	IEC61000-4-11:2004, Criteria C		
	Voltage Interruptions >95%	IEC61000-4-11:2004, Criteria C		
Limits of Harmonic Current Emissions		EN61000-3-2:2014		
Limits of Voltage Fluctuations & Flicker		EN61000-3-3:2013		

DIMENSION AND PHYSICAL	CHARACTERIS	STICS			
Parameter			Туре		Value
Material			case potting		lastic, (UL94V-0) icone, (UL94V-0)
Dimension (LxWxH)				33.70 x 22	2.20 x 17.75mm
Weight					24.5g typ
Dimension Drawing (mm)	RECOM	embossed logo			
	33.7		22.2 22.2 22.2 22.2 22.2 24 25 25 25 25 25 25 25 25 25 25	1 VAC 2 VAC 3 -V	ngle in (N) in (L) /out /out
	28.0 2 Bottom 1 18.0 1		Recommended Footprint De	XX.XX= Pin width:	±0.5mm ±0.35mm ±0.05mm

PACKAGING INFORMATION				
Parameter	Туре	Value		
Packaging Dimension (LxWxH)	tube	520.0 x 37.0 x 28.0mm		
Packaging Quantity		22pcs		
Storage Temperature Range		-40°C to +85°C		

The product information and specifications may be subject to changes even without prior written notice. The product has been designed for various applications; its suitability lies in the responsibility of each customer. The products are not authorized for use in safety-critical applications without RECOM's explicit written consent. A safety-critical application is an application where a failure may reasonably be expected to endanger or cause loss of life, inflict bodily harm or damage property. The applicant shall indemnify and hold harmless RECOM, its affiliated companies and its representatives against any damage claims in connection with the unauthorized use of RECOM products in such safety-critical applications.

X-ON Electronics

Largest Supplier of Electrical and Electronic Components

Click to view similar products for Switching Power Supplies category:

Click to view products by RECOM POWER manufacturer:

Other Similar products are found below :

 70841011
 73-551-0005
 AAD600S-4-OP
 R22095
 HWS50A-5/RA
 KD0204
 9021
 S-15F-12
 LDIN100150
 LPM000-BBAR-01
 LPX17S-C

 EVS57-10R6/R
 FDC40-24S12
 FRV7000G
 22929
 CQM1IA121
 40370121900
 VI-PU22-EXX
 40370121910
 LDIN5075
 432703037161

 WRB01X-U
 LPX140-C
 08-30466-1040G
 09-160CFG
 70841004
 70841025
 VPX3000-CBL-DC
 LPM000-BBAR-05
 LPM000-BBAR-08

 LPM124-OUTA1-48
 LPM000-BBAR-07
 LPM109-OUTA1-10
 LPM616-CHAS
 08-30466-1055G
 08-30466-2175G
 DMB-EWG
 TVQF

 1219-185
 6504-226-2101
 CQM1IPS01
 XPFM201A+
 MAP80-4000G
 LFP300F-24-TY
 SMP21-L20-DC24V-5A
 VI-MUL-ES
 08-30466

 0065G
 CME240P-24
 VI-RU031-EWWX
 08-30466-0028G
 S82Y-TS01
 S82Y-TS01