# **Features**

## LED Driver

- Low profile case (13mm height max.)
- 350mA to 700mA constant current outputs
- Terminal block input/output with cable clamps
- Fully protected (OLP, SCP, OCP, OTP)
- Suitable for Class I and Class II luminaires
- Low cost

#### **Description**

These low profile constant current LED drivers have been designed for cost-sensitive applications. The SELV outputs are suitable for both independently supplied or built-in power-supply LED luminaires. Their low profile design allows them to be invisibly built into furniture, discreetly mounted under shelves or integrated in space-restricted applications such as coving lighting, strip lighting or troffer lighting systems. The power supplies are short circuit and overload protected and come with a full 3-year warranty.

#### **Selection Guide** Part Input Input Output Output Efficiency Output Voltage Range Current Power max. Number Voltage Range Current typ. [VAC] [mA] [VDC] [mA] [%] [W] RACD20-350-LP 198-264 210 2-59 350 86 21W RACD20-500-LP 210 2-40 85 20W 198-264 500 RACD20-700-LP 198-264 210 2-31 700 85 22W

All LED Drivers may not be used without a load. They must be switched on the primary side only.

Noncompliance may damage the LED or reduce its lifetime.

#### Specifications (measured @ Ta= 25°C, 240VAC and rated load)

Note1:

BASIC CHARACTERISTICS				
Parameter	Condition	Min.	Тур.	Max.
Input Voltage Range		198VAC	230VAC	264VAC
Inrush Current				8.0A
Start-up Time				500ms
Input Frequency Range		47Hz		63Hz
No Load Power Consumption				0.5W
Power Factor	full load, 230VAC			0.55
Internal Operating Frequency	full load	45kHz		140kHz
Output Ripple Current (1)				50mAp-p
Notes:		,		

Measured at 20MHz Bandwidth using 0.1µF & 47µF parallel capacitor

REGULATIONS		
Parameter	Condition	Value
Output Accuracy		±5% max.
Line Regulation		5% max.
Load Regulation		5% max.



## RACD20-LP

# 20 Watt Constant Current Single Output

















IEC/EN61347-1 certified IEC/EN61347-2-13 certified ENEC certified CB report EN55015 compliant



# RACD20-LP

# **Series**

#### **Specifications** (measured @ Ta= 25°C, 240VAC and rated load)

PROTECTION			
Parameter	Condition	Value	
Input Fuse	external fuse is recommended	T1A	
Open Circuit Protection (OCP)		auto recovery after fault condition is removed	
Over Load Protection (OLP)		auto recovery after fault condition is removed	
Over Voltage Protection (OVP)		auto recovery after fault condition is removed	
Over Temperature Protection (OTP)	110°C Tcase	auto recovery after fault condition is removed	
Isolation Voltage	I/P to O/P	3.75kVAC / 1 minute	

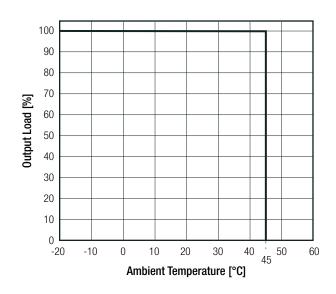
#### Maximum loading of automatic circuit breakers

#### \* @ 230VAC, 10hm, 90° phase angle and max. load

Circuit Breaker	Circuit Breaker Current			
Тур	10A	16A	20A	25A
В	11	18	23	29
С	24	39	49	61

ENVIRONMENTAL			
Parameter	Condition	Value	
Operating Temperature Range		-20°C to +45°C	
Maximum Case Temperature		+85°C	
Operating Altitude		2000m	
Operating Humidity	non-condensing	5% to 85% RH	
IP Rating		IP20	
Pollution Degree		PD2	
Design Lifetime		30 x 10 <sup>3</sup> hours	

#### **Derating Graph**





# RACD20-LP

**Series** 

#### Specifications (measured @ Ta= 25°C, 240VAC and rated load)

SAFETY AND CERTIFICATIONS			
Certificate Type (Safety)	Report Number	Standard	
Lamp controlgear Part 1: General and safety requirements (CB Scheme)		IEC61347-1:2015+A1:2017, 3rd Edition	
Lamp controlgear Part 2-13: Particular requirements for d.c. or a.c. supplied electronic controlgear for LED modules (CB Scheme)	374931	IEC61347-2-13:2014+A1:2016, 2nd Edition	
Lamp controlgear Part 1: General and safety requirements (LVD)		EN61347-1:2015	
Lamp controlgear Part 2-13: Particular requirements for d.c. or a.c. supplied electronic controlgear for LED modules (LVD)		EN61347-2-13:2014 + A1:2017	
Lamp controlgear Part 1: General and safety requirements		EN61347-1:2015	
Lamp controlgear Part 2-13: Particular requirements for d.c. or a.c. supplied electronic controlgear for LED modules	374931	EN61347-2-13:2014+A1:2017	
DC or AC supplied electronic control gear for LED modules Performance requirements	374931	IEC62384:2006 1st Edition + A1:2009	
DC or AC supplied electronic control gear for LED modules Performance requirements	374931	EN62384:2006 + A1:2009	
EAC	RU-AT.49.09571	TP TC 004/2011	
RoHS 2		RoHS 2011/65/EU + AM2015/863	
EMC Compliance	Condition	Standard / Criterion	
Limits and methods of measurement of radio disturbance characteristics of electrical lighting and similar equipment		EN55015:2013 + A1:2015	
Equipment for general lighting purposes – EMC immunity requirements	374931	EN61547:2009	
Assessment of lighting equipment related to human exposure to electromagnetic fields		EN62493:2015	
ESD Electrostatic discharge immunity test	±8kV Air Discharge, ±4kV Contact Discharge	EN61000-4-2:2009, Criteria A	
Radiated, radio-frequency, electromagnetic field immunity test	3V/m	EN61000-4-3:2006 + A2:2010, Criteria A	
Fast Transient and Burst Immunity	±0.5kV (DC Output) ±1kV (AC Input)	EN61000-4-4:2012, Criteria A	
Surge Immunity	±0.5kV (AC Input)	EN61000-4-5:2014 + A1:2017, Criteria A	
Immunity to conducted disturbances, induced by radio-frequency fields	AC Power Port 3V	EN61000-4-6:2014, Criteria A	
Voltage Dips and Interruptions	Voltage Dips >95%	EN61000-4-11:2004 + A1:2017, Criteria B	
Voltage Dips and Interruptions	Voltage Dips 30%	EN61000-4-11:2004 + A1:2017, Criteria B	
Limits of Harmonic Current Emissions		EN61000-3-2:2014, Class C	
Limits of Voltage Fluctuations & Flicker		EN61000-3-3:2013, Clause 5	

DIMENSION and PHYSICAL CHARACTERISTICS			
Parameter	Туре	Value	
Material	case	plastic (UL94V-2)	
Dimension (LxWxH)		128.0 x 50.0 x 13.0mm	
Weight		75g	

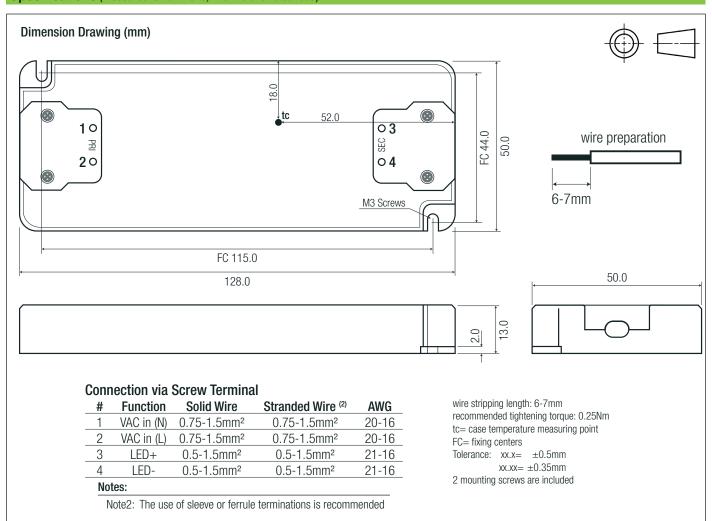
continued on next page

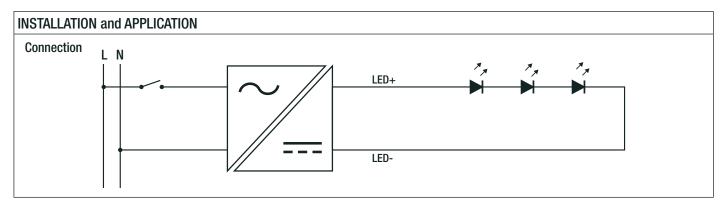


# RACD20-LP

**Series** 

#### Specifications (measured @ Ta= 25°C, 240VAC and rated load)





PACKAGING INFORMATION			
Parameter	Туре	Value	
Packaging Dimension (LxWxH)	gordboord boy	265.0 x 139.0 x 62.0mm	
Packaging Quantity	cardboard box	10pcs	
Storage Temperature Range		-20°C to +70°C	
Storage Humidity	non-condensing	5% - 85% RH	

The product information and specifications may be subject to changes even without prior written notice. The product has been designed for various applications; its suitability lies in the responsibility of each customer. The products are not authorized for use in safety-critical applications without RECOM's explicit written consent. A safety-critical application is an application where a failure may reasonably be expected to endanger or cause loss of life, inflict bodily harm or damage property. The applicant shall indemnify and hold harmless RECOM, its affiliated companies and its representatives against any damage claims in connection with the unauthorized use of RECOM products in such safety-critical applications.

## **X-ON Electronics**

Largest Supplier of Electrical and Electronic Components

Click to view similar products for LED Power Supplies category:

Click to view products by RECOM POWER manufacturer:

Other Similar products are found below:

ESS015W-1000-12 PDA-WIFI PIFC-K250F PITB-K222A ALD-514012PJ134 LB240S24KH LMH020-SPLC-0000-0000001 LMD600-0100-C1A7-7030000 79534 79535 EUG-200S210DT ESS030W-1050-21 ESS030W-0900-32 BPOXL 4-12-035 ESS010W-0350-24 ESS010W-0200-42 ESM060W-1400-42 PDA080B-1A0G PDA150B-S1A5G SLM140W-1.05-130-ZA ESS015W-0700-18 EUD-150S350DVA LWA320-C420-ARK-B HVG-240-48AB HVG-320-36AB HVG-320-54AB ELG-240-C1400AB EUK-150S105DV BXCS-12Z-N2P-B1-A BXPR-WN-01-A LN1224CV BXCS-12D-N2P-01-A BXCS-12W-N2P-01-A HBG-160-24AB 980100001200394 980060001200376 LC 14W 250-350MA FLEXC R ADV2 LC 24W 500-600MA FLEXC R ADV2 LC 36W 850-900MA FLEXC R ADV2 LC 50W 200-350ML 170V FLEXC LP SNC4 LC 25W 200-350ML 70V FLEXC LP SNC4 LC 35W 200-350ML 121V FLEXC LP SNC4 LCBI 10W 350MA PHASE-CUT/1-10V LP LC 13W 300MA FIXC SC ADV2 LC 44W 1050MA FIXC SC ADV2 LC 38W 900MA 42V FIXC SRL ADV2