Features

Regulated Converters

- 7.5W DIP24 Package
- 1KVDC, 2KVDC and 3kVDC Isolation Options
- Approved for Medical Applications (/H)
- UL and EN Safety Approvals
- Continuous Short Circuit Protection (power limiting)
- 5 Side Shielded Metal Case
- Full SMD design
- 2 Case Style Options
- Remote Pin Option
- Efficiency to 86%

Description

The REC7.5-xxxxSRW/DRW-series offer single and dual regulated outputs in a DIP24 package with 1kV, 2kV or 3kV options and are suitable for higher power industrial or medical applications. Remote on/off control is possible with the **/CTRL** option and SMD pinning is offered with the **/SMD** option. The converters can deliver 140% rated power for short periods of time to cope with applications with large capacitive loads or high start up currents.

Selection Guide

Part Number	Input Voltage (VDC)	Output Voltage (VDC)	Output Current (mA)	Efficiency (%)	Max Capacitive Load (1)
REC7.5-xx3.3SRW/H*/A/M	9-18, 18-36, 36-72	3.3	1800	78	6800µF
REC7.5-xx05SRW/H*/A/M	9-18, 18-36, 36-72	5	1500	79-82	6800µF
REC7.5-xx09SRW/H*/A/M	9-18, 18-36, 36-72	9	833	81-84	6800µF
REC7.5-xx12SRW/H*/A/M	9-18, 18-36, 36-72	12	625	82-85	6800µF
REC7.5-xx15SRW/H*/A/M	9-18, 18-36, 36-72	15	500	83-86	6800µF
REC7.5-xx05DRW/H*/A/M	9-18, 18-36, 36-72	±5	±750	79-82	±2200µF
REC7.5-xx09DRW/H*/A/M	9-18, 18-36, 36-72	±9	±417	81-84	±2200µF
REC7.5-xx12DRW/H*/A/M	9-18, 18-36, 36-72	±12	±312	82-85	±2200µF
REC7.5-xx15DRW/H*/A/M	9-18, 18-36, 36-72	±15	±250	83-86	±2200µF

* add suffix /H1 for 1kVDC Isolation, /H2 for 2kVDC isolation or /H3 for 3kVDC Isolation (not available in **H3/A/M/SMD** combination)

* add suffix "/SMD" for SMD package, e.g. REC7.5-2405DRW/H1/A/M/SMD

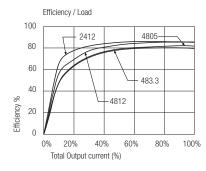
* add suffix "/CTRL" for Remote Pin option

no plastic case is available for REC7.5

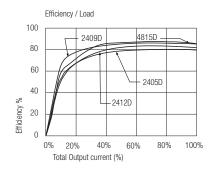
2:1 xx = 9-18Vin = 12, xx = 18-36Vin = 24, xx = 36-72Vin = 48

Specifications (measured at $T_{\Delta} = 25^{\circ}$ C, nominal input voltage, full load and after warm-up)

Single



Dual



ECONOLINE

DC/DC-Converter with 3 year Warranty



7.5 Watt DIP24 & SMD Single & Dual Output





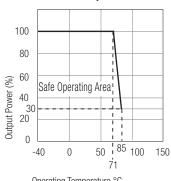


EN-60950-1 Certified EN-60601-1 Certified UL-60950-1 Certified

REC 7.5

Derating-Graph

(Ambient Temperature)



Operating Temperature °C

**Any data referred to in this datasheet are of indicative nature and based on our practical experience only. For further details, please refer to our Application Notes.

Refer to Application Notes

^{*} add suffix "-R" for Tape and Reel Packaging (only for SMD type available) e.g. REC7.5-2405DRW/H1/A/M/SMD/CTRL-R

ECONOLINE

DC/DC-Converter

REC7.5-S_DRW/H*/A/M Series

Specifications (measured at $T_A = 25^{\circ}$	C, nominal input v	roltage, full load and after warm-up)	
Input Voltage Range			2:1
Output Voltage Accuracy			±2% max.
Line Voltage Regulation			0.4% max.
Load Voltage Regulation (25% to 100% f	ull load)		0.8% max.
Minimum Load	,		10% (2)
Output Ripple and Noise (at 20MHz BW)		3.3V output type 5, 9, 12 and 15V output types	100mVp-р max. 50mVp-р max.
Operating Frequency (Full Load)			150kHz min. / 240kHz max.
Input Filter			PI Network
Efficiency at Full Load			see Selection Guide
No Load Power Consumption			300mW max.
Isolation Voltage	H1-Suffix H2-Suffix H3-Suffix	(tested for 1 second) (rated for 1 minute**) (tested for 1 second) (rated for 1 minute**) (tested for 1 second) (rated for 1 minute**)	1000VDC 500VAC / 60Hz 2000VDC 1000VAC / 60Hz 3000VDC 1500VAC / 60Hz
Isolation Capacitance		· · · · · · · · · · · · · · · · · · ·	50pFtyp.
Isolation Resistance			1 GΩ min.
Short Circuit Protection (Max temp. = 50°C	C during short circ	cuit conditions)	Continuous, Auto Restart
Operating Temperature Range (free air con			-40°C to +71°C (see Graph)
Storage Temperature Range	,		-55°C to +125°C
Relative Humidity			95% RH
Case Material			Nickel Plated Metal with Non-Conductive Base
Thermal Impedance		Natural convection	12°C/W
Package Weight			16g
Packing Quantity			15 pcs per Tube
MTBF (+25°C) Detailed Information see (+71°C) Application Notes chapter	- "MTBF"	using MIL-HDBK 217F using MIL-HDBK 217F	800 x 10 ³ hours >200 x 10 ³ hours
Certifications UL General Safety	Report: E35	8085	UL 60950-1 1st Ed. C22.2 No. 60950-1-03
EN General Safety EN Medical Safety	Report: SPCLVD1212007 Report: MDD1205098-3 + RM1205098-3 JEC/FN 60601-1 3rd Edition: Medical Report + JS014971 Ris		EN60950-1:2006 +A12:2011

IEC/EN 60601-1 3rd Edition; Medical Report + ISO14971 Risk Assessment

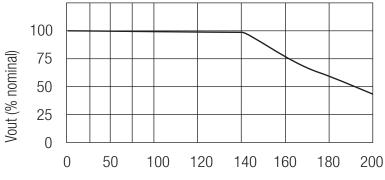
Notes

Note 1: Maximum capacitive load is defined as the capacitive load that will allow start up in under 1 second without damage to the converter.

Note 2: The REC 7.5 series requires a minimum of 10% load on the output to maintain specified regulation. Operating under no-load conditions will not damage these devices; however, they may not meet all listed specifications.

Typical Characteristics

Overload Response



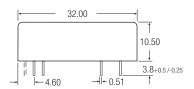
ECONOLINE

DC/DC-Converter

REC7.5-S_DRW/H*/A/M Series

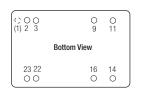
Package Style and Pinning (mm)

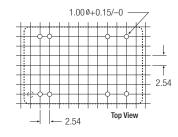
24 PIN DIP Package





Recommended Footprint Details





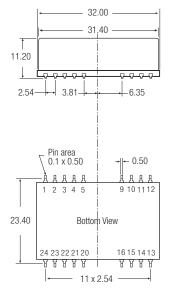
Pin Connections DIP24

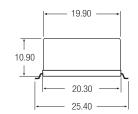
Pin #	Single	Dual
1	CTRL/No Pin	CTRL/No Pin
2	–Vin	–Vin
3	–Vin	–Vin
9	NC	Com
11	NC	-Vout
14	+Vout	+Vout
16	– Vout	Com
22	+Vin	+Vin
23	+Vin	+Vin

XX.X ± 0.5 mm XX.XX \pm 0.25 mm

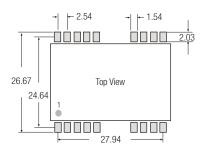
24 PIN SMD Package

/H3/A/M/SMD combination is not allowed





Recommended Footprint Details



Pin Connections DIP24 SMD

Pin#	Single	Dual
1	CTRL/NC	CTRL/NC
2	–Vin	–Vin
3	–Vin	–Vin
9	NC	Com
11	NC	-Vout
14	+Vout	+Vout
16	– Vout	Com
22	+Vin	+Vin
23	+Vin	+Vin
1,4,5,10,12		NC
13,15,2	0,21,24	NC

NC = No Connection

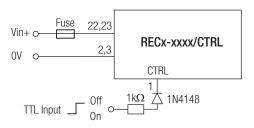
XX.X ± 0.5 mm

XX.XX \pm 0.25 mm

CTRL Option

$$ON = Open or OV < V_{Ctrl} < 1.2V$$

 $OFF = 2.2V < V_{Ctrl} < 12V$



The product information and specifications are subject to change without prior notice. RECOM products are not authorized for use in safety-critical applications (such as life support) without RECOM's explicit written consent. A safety-critical application is defined as an application where a failure of a EECOM product may reasonably be expected to endanger or cause loss of life, inflict bodily harm or damage property. The buyer shall indemnify and hold harmless RECOM, its affiliated companies and its representatives against any damage claims in connection with the unauthorized use of RECOM products in such safety-critical applications.

X-ON Electronics

Largest Supplier of Electrical and Electronic Components

Click to view similar products for Isolated DC/DC Converters category:

Click to view products by Recom Power manufacturer:

Other Similar products are found below:

ESM6D044440C05AAQ FMD15.24G PSL486-7LR PSR152.5-7IR Q48T30020-NBB0 AVO240-48S12B-6L AVO250-48S28B-6L NAN0505 HW-L16D JAHW100Y1 217-1617-001 22827 SPB05C-12 SQ24S15033-PS0S 18952 19-130041 CE-1003 CE-1004 GQ2541-7R
PSE1000DCDC-12V RDS180245 MAU228 419-2065-201 449-2075-101 J80-0041NL V300C24C150BG 419-2062-200 419-2063-401
419-2067-101 419-2067-501 419-2068-001 DCG40-5G DFC15U48D15 449-2067-000 XGS-0512 XGS-1205 XGS-1212 XGS-2412 XGS2415 XKS-1215 033456 NCT1000N040R050B SPB05B-15 SPB05C-15 SSQE48T25025-NAA0G L-DA20 HP3040-9RG HP1001-9RTG
NVD0.4YJJ-M6G XKS-2415