### **Features**

**Unregulated** 

**Converters** 

- Industry standard pinout
- 1kVDC/1s or 2kVDC/1s isolation
- UL94 V-0 package material
- Fully encapsulated
- Efficiency up to 85%

# C/DC Converter

### RO

## 1 Watt SIP4 **Single Output**





### **Description**

The RO DC/DC converters are typically used in general purpose power isolation and voltage matching applications, and feature a full industrial operating temperature range of -40°C to +85°C without derating.

Selection Guide					
Part Number	nom. Input Voltage [VDC]	Output Voltage [VDC]	Output Current [mA]	Efficiency typ. <sup>(1)</sup> [%]	max. Capacitive Load <sup>(2)</sup> [μF]
R0-xx3.3S (3,4)	3.3, 5,12, 15, 24	3.3	303	75	2200
R0-xx05S (3,4)	3.3, 5,12, 15, 24	5	200	78-80	1000
R0-xx09S (3,4)	3.3, 5,12, 15, 24	9	111	78-80	1000
R0-xx12S (3,4)	3.3, 5,12, 15, 24	12	83	80-84	470
R0-xx15S (3,4)	3.3, 5,12, 15, 24	15	66	80-84	470
R0-xx24S (3,4)	3.3, 5,12, 15, 24	24	42	78-85	220

#### Notes:

Note1: Efficiency is tested at nominal input and full load at +25°C ambient

Note2: Max Cap Load is tested at nominal input and full resistive load and is defined as the capacitive load that will allow start up in under 1s without damage to the converter









UL60950-1 certified CAN/CSA-C22.2 No 60950-1 certified EN60950-1 certified IEC60950-1 certified EN55032 compliant **CB** report

### **Model Numbering**



### Notes:

Note3: standard part is without continuous short circuit protection

add suffix "/P" for continuous short circuit protection

Note4: add suffix "/H" for 2kVDC/1s isolation

or add suffix "/HP" for continuous short circuit protection and 2kVDC/1s isolation

### **Ordering Examples:**

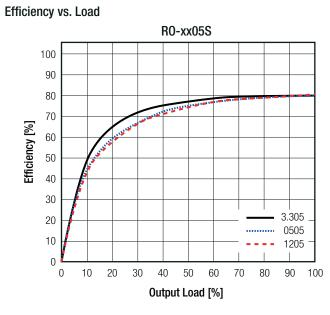
RO-123.3S/P: 12VDC Input Voltage, 3.3VDC Output Voltage, Single Output with continuous short circuit protection RO-0509S/HP: 5VDC Input Voltage, 9VDC Output Voltage, Single Output with 2kVDC/1s Isolation and continuous short circuit protection

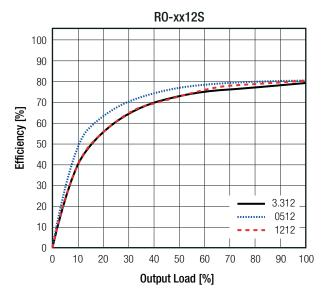


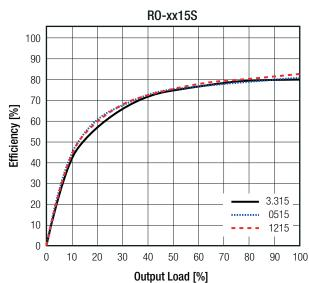
## **Series**

### Specifications (measured @ Ta= 25°C, nom. Vin, full load unless otherwise stated)

BASIC CHARACTERISTICS				
Parameter	Condition	Min.	Тур.	Max.
Internal Input Filter				capacitor
Input Voltage Range			±10%	
Minimum Load		0%		
Internal Operating Frequency		50kHz	100kHz	105kHz
Output Ripple and Noise	20MHz BW			100mVp-p







REGULATIONS			
Parameter	Condition	Value	
Output Accuracy		-2.0% typ. / ±5.0% max.	
Line Regulation	low line to high line	±1.2% of 1.0% Vin typ.	
	continued on next page		



### **Series**

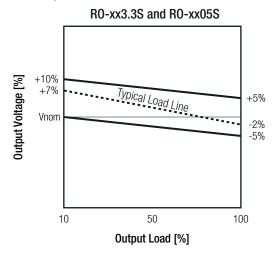
### Specifications (measured @ Ta= 25°C, nom. Vin, full load unless otherwise stated)

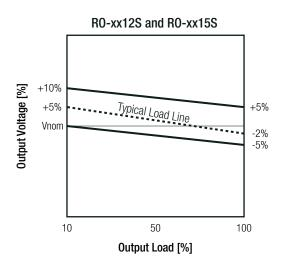
Parameter	Condition		Value
		3.3Vout	20.0% max.
Load Regulation (5)	10% to 100% load	5Vout	15.0% max.
		12, 15, 24Vout	10.0% max.

### Notes:

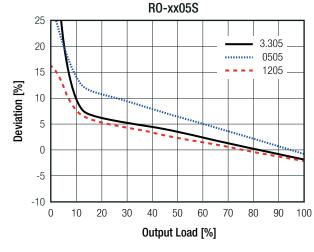
Note5: Operation below 10% load will not harm the converter, but specifications may not be met

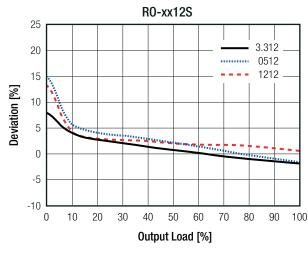
### **Tolerance Envelope**

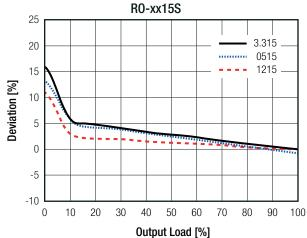




### Deviation vs. Load









## Series

### Specifications (measured @ Ta= 25°C, nom. Vin, full load unless otherwise stated)

PROTECTIONS				
Parameter		Туре	)	Value
Short Circuit Protection (SCP)		without suffix with suffix "/P"		1 second continuous
	1/D to 0/D	without suffix	tested for 1 second rated for 1 minute	1kVDC 500VAC/60Hz
Isolation Voltage <sup>(6)</sup>	I/P to O/P	with suffix "/H"	tested for 1 second rated for 1 minute	2kVDC 1kVAC/60Hz
Isolation Resistance				10GΩ min.
Isolation Capacitance				20pF min. / 75pF max.
Insulation Grade				basic (IEC/EN60950-1) functional (IEC/EN60601-1)

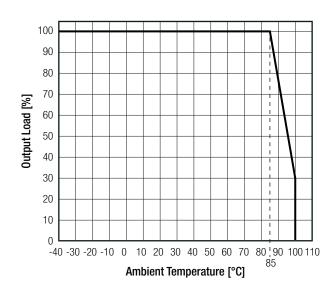
### Notes:

Note6: For repeat Hi-Pot testing, reduce the time and/or the test voltage

Note7: Refer to local safety regulations if input over-current protection is also required. Recommended fuse: slow blow type

ENVIRONMENTAL				
Parameter	Condition		Value	
Operating Temperature Range	full load (see graph	)	-40°C to +85°C	
Maximum Case Temperature			+110°C	
Temperature Coefficient			±0.03%/K typ.	
Thermal Impedance			67K/W	
Operating Altitude			2000m (IEC/EN60950-1) 3000m (IEC/EN60601-1)	
Operating Humidity	non-condensing		95% RH max.	
Pollution Degree			PD2	
MTBF	according to MIL-HDBK-217F, G.B.	+25°C +85°C	11800 x 10 <sup>3</sup> hours 4800 x 10 <sup>3</sup> hours	

### **Derating Graph**



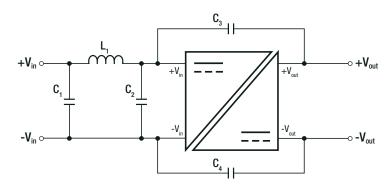


### Series

### Specifications (measured @ Ta= 25°C, nom. Vin, full load unless otherwise stated)

SAFETY AND CERTIFICATIONS				
Certificate Type (Safety)	Report / File Number	Standard		
Information Technology Equipment, General Requirements for Safety	LVD1602031	IEC60950-1:2005, 2nd Edition + A2:2013 EN60950-1:2006 + A2:2013		
Information Technology Equipment, General Requirements for Safety	E358085-A4-UL	UL60950-1, 2nd Edition:2007 CAN/CSA C22.2 No. 60950-1-03, 2nd Edition:2007		
Information Technology Equipment, General Requirements for Safety (CB)	E322406-A4-CB-1	IEC60950-1:2005, 2nd Edition		
Medical electrical equipment Part 1: General requirements for basic safety and essential performance	WD-SE-R-180677-A0	EN60601-1:2006 + A12:2014 IEC60601-1:2005 + A1:2012, 3rd Edition		
EAC	RU-AT.49.09571	TP TC 004/2011		
RoHS 2		RoHS-2011/65/EU + AM-2015/863		
EMC Compliance	Condition	Standard / Criterion		
Electromagnetic compatibility of multimedia equipment - Emission requirements	with external filter (see filter suggestion below)	EN55032, Class A and B		

### **EMC Filter Suggestion according to EN55032**



### **Component List Class A**

MODEL	C1	L1	C2	C4 (safety)
RO-0505S	40 5		4 -	N/A
R0-1205S	10µF 100V MLCC	N/A	1nF 50V MLCC	2.2nF
R0-2405S	TOOV WILCO			N/A

### Component List Class B

MODEL	C1	L1	C3 (safety)	C4 (safety)
R0-0505S	40.5	00 11 1 1		
R0-1205S	10µF 100V MLCC	22µH choke RLS-226	1nF	2.2nF
R0-2405S	100V WILCO	<u>NLO-220</u>		

### Notes:

Note8: Filter suggestions are valid for indicated part numbers only. For other part numbers, please contact RECOM tech support for advice

DIMENSION AND PHYSICAL CHARACTERISTICS				
Parameter	Туре	Value		
	case	non-conductive black plastic, (UL94V-0)		
Material	potting	epoxy, (UL94V-0)		
	PCB	FR4, (UL94V-0)		
Dimension (LxWxH)		11.5 x 6.0 x 10.0mm		
Weight		1.4g typ.		

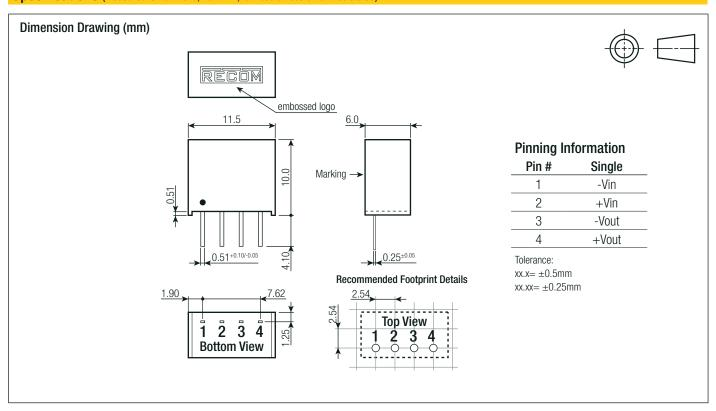
continued on next page

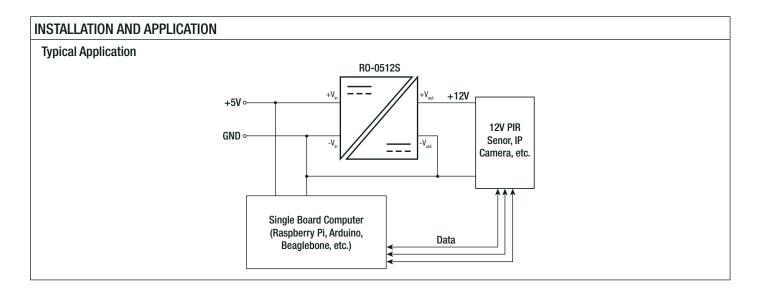
www.recom-power.com REV.: 4/2020 EC0-5



### **Series**

### Specifications (measured @ Ta= 25°C, nom. Vin, full load unless otherwise stated)





PACKAGING INFORMATION				
Parameter	Туре	Value		
Packaging Dimension (LxWxH)	tube	520.0 x 16.0 x 9.0mm		
Packaging Quantity	tube	42pcs		
Storage Temperature Range		-55°C to +125°C		
Storage Humidity	non-condensing	95% RH max.		

The product information and specifications may be subject to changes even without prior written notice. The product has been designed for various applications; its suitability lies in the responsibility of each customer. The products are not authorized for use in safety-critical applications without RECOM's explicit written consent. A safety-critical application is an application where a failure may reasonably be expected to endanger or cause loss of life, inflict bodily harm or damage property. The applicant shall indemnify and hold harmless RECOM, its affiliated companies and its representatives against any damage claims in connection with the unauthorized use of RECOM products in such safety-critical applications.

### **X-ON Electronics**

Largest Supplier of Electrical and Electronic Components

Click to view similar products for Isolated DC/DC Converters category:

Click to view products by Recom Power manufacturer:

Other Similar products are found below:

ESM6D044440C05AAQ FMD15.24G PSL486-7LR Q48T30020-NBB0 JAHW100Y1 SPB05C-12 SQ24S15033-PS0S 18952 19-130041
CE-1003 CE-1004 GQ2541-7R RDS180245 MAU228 J80-0041NL DFC15U48D15 XGS-0512 XGS-1205 XGS-1212 XGS-2412 XGS2415 XKS-1215 06322 NCT1000N040R050B SPB05B-15 SPB05C-15 L-DA20 DCG40-5G QME48T40033-PGB0 XKS-2415 XKS-2412
XKS-1212 XKS-1205 XKS-0515 XKS-0505 XGS-2405 XGS-1215 XGS-0515 PS9Z-6RM4 73-551-5038I AK1601-9RT VI-N61-CM VIR5022-EXWW PSC128-7iR RPS8-350ATX-XE DAS1004812 PQA30-D24-S24-DH VI-M5F-CQ VI-LN2-EW VI-PJW01-CZY