


# Low ohmic thick film chip resistors

MCR series - low ohmic -

Datasheet

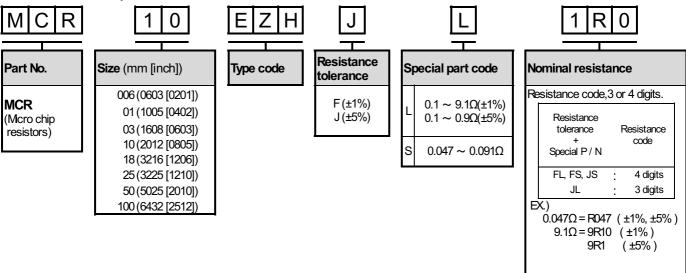
### Features

- 1) Very-low ohmic resistance from  $47m\Omega$  is in linear by thick-film resistive element.
- 2) ROHM resistors have obtained ISO9001 / ISO / TS16949 certification.



	Si	ze		Packaging		Automotive
Part No.	(mm)	(inch)	Type code	specifications	Quantity / Reel	grade available
MCR006	0603	0201	YLP	Paper tape(2mmpitch)	15,000	Yes
MCR01	1005	0402	MZP	Paper tape(2mmpitch)	10,000	Yes
MCR03	1608	0603	EZP	Paper tape(4mmpitch)	5,000	Yes
MCR10	2012	0805	EZH	Paper tape(4mmpitch)	5,000	Yes
MCR18	3216	1206	EZH	Paper tape(4mmpitch)	5,000	Yes
MCR25	3225	1210	JZH	Embossed tape(4mm pitch)	4,000	Yes
MCR50	5025	2010	JZH	Embossed tape(4mm pitch)	4,000	Yes
MCR100	6432	2512	JZH	Embossed tape(4mm pitch)	4,000	Yes

# ● Part number description

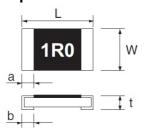


## Products list

Part No.	Type code	Rated power (70°C) (W)	Limiting element voltage (V)	Temperature coefficient (ppm / °C)	Resistance tolerance (%)	Resistand	· ·	Operating temperature range (°C)
MCR006	YLP	0.05	0.67	+600/-200	F(±1%)	1.0≦R≦9.1	(E24 series)	-55 ~ +125
MCR01	MZP	0.063	0.76	±400	F(±1%)	1.0≦R≦9.1	(E24 series)	-55 ~ +155
MCR03	EZP	0.1	0.95	±400	F(±1%)	1.0≦R≦9.1	(E24 series)	-55 ~ +155
MCR10	EZH	0.25	1.51	500±300 400±200 ±250 500±300 400±200 ±250	J(±5%) J(±5%) J(±5%) F(±1%) F(±1%) F(±1%)	0.047≦R≦0.091 0.1≦R≦0.13 0.15≦R≦0.91 0.047≦R≦0.091 0.1≦R≦0.13 0.15≦R≦9.1	(E24 series) (E24 series) (E24 series) (E24 series) (E24 series) (E24 series)	-55 ~ +155
MCR18	EZH	0.25	1.51	500±300 400±200 ±250 500±300 400±200 ±250	J(±5%) J(±5%) J(±5%) F(±1%) F(±1%) F(±1%)	0.047≦R≤0.091 0.1≦R≤0.13 0.15≦R≤0.91 0.047≦R≤0.091 0.1≦R≤0.13 0.15≦R≤9.1	(E24 series) (E24 series) (E24 series) (E24 series) (E24 series) (E24 series)	55 ~ +155
MCR25	JZH	0.5	2.13	300±300 ±200 300±300 ±200	J(±5%) J(±5%) F(±1%) F(±1%)	0.047≦R≦0.091 0.1≦R≦0.91 0.047≦R≦0.091 0.1≦R≦9.1	(E24 series) (E24 series) (E24 series) (E24 series)	-55 ~ +155
MCR50	JZH	0.5	2.13	500±300 400±200 ±250 500±300 400±200 ±250	J(±5%) J(±5%) J(±5%) F(±1%) F(±1%) F(±1%)	0.047≦R≦0.091 0.1≦R≦0.13 0.15≦R≦0.91 0.047≦R≦0.091 0.1≦R≦0.13 0.15≦R≦9.1	(E24 series) (E24 series) (E24 series) (E24 series) (E24 series) (E24 series)	-55 ~ +155
MCR100	JZH	1	3.01	500±300 400±200 ±250 500±300 400±200 ±250	J(±5%) J(±5%) J(±5%) F(±1%) F(±1%) F(±1%)	0.047≦R≤0.091 0.1≤R≤0.13 0.15≦R≤0.91 0.047≦R≤0.091 0.1≤R≤0.13 0.15≤R≤9.1	(E24 series) (E24 series) (E24 series) (E24 series) (E24 series) (E24 series)	-55 ~ +125

<sup>\*</sup> Design and specifications are subject to change without notice. Carefully check the specification sheet supplied with the product before using or ordering it.

# ● Chip resistor dimensions and markings



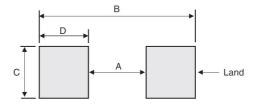
<Marking method>

There are three or four digits used for the calculation number according to IEC code and "R"is used for the decimal point.

(Unit:mm)

								(Oriicititi)	
Part No.	Type code	(mm)	(inch)	L	W	t	а	b	Marking existence
MCR006	YLP	0603	0201	0.6±0.03	0.3±0.03	0.23±0.03	0.1±0.05	0.15±0.05	No
MCR01	MZP	1005	0402	1.00 ±0.05	0.50 ±0.05	0.35±0.05	0.20±0.10	0.25 <sup>+0.05</sup> <sub>-0.10</sub>	No
MCR03	EZP	1608	0603	1.60 ±0.10	0.80 ±0.10	0.45±0.10	0.30±0.20	0.30±0.20	3digits
MCR10	EZH	2012	0805	2.0±0.10	1.25±0.10	0.55±0.10	0.4±0.20	0.4±0.20	Yes
MCR18	EZH	3216	1206	3.20±0.15	1.60 ±0.15	0.55±0.10	0.50±0.25	0.50±0.25	Yes
MCR25	JZH	3225	1210	3.20±0.15	2.50 ±0.15	0.55±0.10	0.50±0.25	0.50±0.25	Yes
MCR50	JZH	5025	2010	5.00±0.15	2.50 ±0.15	0.55±0.15	0.60±0.25	0.60±0.25	Yes
MCR100	JZH	6432	2512	6.30±0.15	3.20±0.15	0.55±0.15	0.60±0.25	0.60±0.25	Yes

## ●Land pattern example



(Unit:mm)

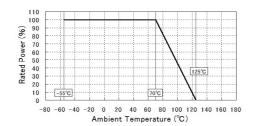
					(Grittini)
Dimensions Part No.	Type code	Α	В	С	D
MCR006	YLP	0.3	0.84	0.3	0.27
MCR01	MZP	0.5	1.3	0.5	0.4
MCR03	EZP	1.0	2.0	0.8	0.5
MCR10	EZH	1.2	2.6	1.15	0.7
MCR18	EZH	2.2	4.0	1.5	0.9
MCR25	JZH	2.2	4.0	2.3	0.9
MCR50	JZH	3.8	6.0	2.3	1.1
MCR100	JZH	5.1	8.1	3.0	1.5

MCR series - low ohmic - Datasheet

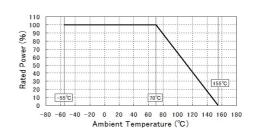
## Derating curve

When the ambient temperature exceeds 70°C, power dissipation must be adjusted according to the derating curves below.

### ■MCR 006 / 100



### ■MCR 01 / 03 / 10 / 18 / 25 / 50



### Characteristics

Test items	Guaranteed value	Test conditions	
Resistance	See "Products list"	20°C	
Variation of resistance with temperature	See "Products list"	Measurement: +25/-55, +25/+125°C	
Overload	±(2.0%+0.005Ω)	Rated voltage(current)×2.5, 2s Maximum overload voltage	
Anew uniform coating of minimum of 95% of the surface being immersed and no soldering damage.		Rosin-ethanol solution25% (Wweight) Soldering condition: 245±5°C Duration of immersion: 2.0±0.5s	
Resistance to $\pm (1.0\% + 0.005\Omega)$ Soldering heat No remarkable abnormality on the appearance.		Soldering condition: 260±5°C Duration of immersion: 10±1s	
Rapid change of temperature	±(1.0%+0.005Ω)	Test temp: -55°c ~+125°c 100cycle(MCR006) -55°c ~+125°c 5cycle(MCR01/03/10/18/25/50/100)	
Damp heat, steady state	±(3.0%+0.005Ω)	40 °C, 93%(Relative humidity) Test time: 1,000h~1,048h	
Endurance at 70°C	±(3.0%+0.005Ω)	Rated voltage(current),70°C±3°C 1.5h:ON-0.5h:OFF Test time: 1,000h~1,048h	
Endurance	±(3.0%+0.005Ω)	125°C(MCR006/100) 155°C(MCR01/03/10/18/25/50) Test time: 1,000h~1,048h	
Resistance to solvent	$\pm$ (1.0% + 0.005Ω)% MCR006only $\pm$ (0.5% + 0.005Ω)	23±5°C, Immersion cleaning, 5±0.5min, Solvent: 2-propanol	
Bend strength of the end face plating	Without mechanical damage such as breaks.	-	

Compliance Standard(s): IEC60115-8

JISC 5201-8

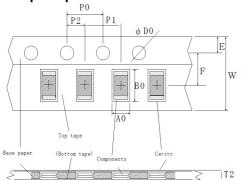
MCR006	MCR01	MCR03	MCR10	MCR18	MCR25	MCR50	MCR100
1.34V	1.52V	1.90V	3.02V	3.02V	4.26kV	4.26kV	6.02V

(Unit:mm)

3.5<sup>+0.15</sup><sub>-0.05</sub>

# ●Tape dimensions

# ■Paper tape



Part No.	Type code	W	F	Е	A0	В0
MCR006	YLP	8.0±0.2	3.5±0.05	1.75±0.1	0.38±0.03	0.68±0.03
MCR01	MZP	8.0±0.3	3.5±0.05	1.75±0.1	0.7±0.1	1.2±0.1
MCR03	EZP	8.0±0.3	3.5±0.05	1.75±0.1	1.1±0.1	1.9±0.1
MCR10	EΖΗ	8.0±0.3	3.5±0.05	1.75±0.1	1.65 <sup>+0.2</sup> -0.1	2.4 <sup>+0.2</sup> -0.1

1.75±0.1

1.95<sup>+0.1</sup><sub>-0.05</sub>

 $3.5 \pm 0.05$ 

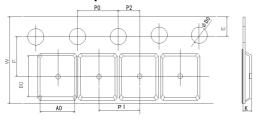
 $8.0 \pm 0.3$ 

MCR18

EZH

Part No.	Type code	DO	P0	P1	P2	T2
MCR006	YLP	Ф1.5 <sup>+0.1</sup>	4.0±0.1	2.0±0.05	2.0±0.05	MAX 0.50
MCR01	MZP	Ф1.5 <sup>+0.1</sup>	4.0±0.1	2.0±0.05	2.0±0.05	MAX1.1
MCR03	EZP	Ф1.5 <sup>+0.1</sup>	4.0±0.1	4.0±0.1	2.0±0.05	MAX1.1
MCR10	EΖH	Ф1.5 <sup>+0.1</sup>	4.0±0.1	4.0±0.1	2.0±0.05	MAX1.1
MCR18	EZH	Ф1.5 <sup>+0.1</sup>	4.0±0.1	4.0±0.1	2.0±0.05	MAX1.1

## **■** Embossed tape

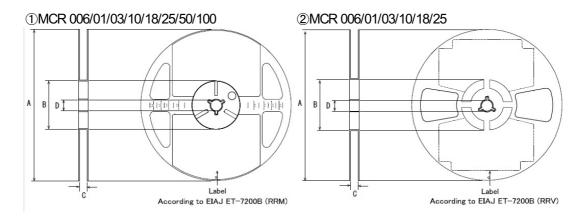


### (Unit:mm)

Part No.	Type code	W	F	Е	A0	ВО
MCR25	JZH	8.0±0.3	3.5±0.05	1.75±0.1	3.0±0.1	3.5±0.1
MCR50	JZH	12.0±0.3	5.5±0.05	1.75±0.1	3.4±0.2	5.6±0.2
MCR100	JZH	12.0±0.3	5.5±0.05	1.75±0.1	3.5±0.2	6.7±0.2

Part No.	Type code	D0	P0	PI	P2	T2
MCR25	JZH	Ф1.5 <sup>+0.1</sup>	4.0±0.1	4.0±0.1	2.0±0.05	MAX1.1
MCR50	JZH	Ф1.5 <sup>+0.1</sup>	4.0±0.1	4.0±0.1	2.0±0.05	MAX1.1
MCR100	JZH	Ф1.5 <sup>+0.1</sup>	4.0±0.1	4.0±0.1	2.0±0.05	MAX1.1

# Reel dimensions



-		=			(Unit:mm)
Part No.	Type code	Α	В	С	D
MCR006	YLP				
MCR01	MZP				
MCR03	EZP			9 <sup>+1.0</sup>	
MCR10	EZH	Ф180 0	Ф60 <sup>+1.0</sup>	90	Ф13±0.2
MCR18	EZH	<sup>Ψ100</sup> -1.5	0		Ψ13±0.2
MCR25	JZH				
MCR50	JZH			13,+1.0	
MCR100	JZH			130	

# **Notice**

### **Precaution on using ROHM Products**

1. If you intend to use our Products in devices requiring extremely high reliability (such as medical equipment (Note 1), aircraft/spacecraft, nuclear power controllers, etc.) and whose malfunction or failure may cause loss of human life, bodily injury or serious damage to property ("Specific Applications"), please consult with the ROHM sales representative in advance. Unless otherwise agreed in writing by ROHM in advance, ROHM shall not be in any way responsible or liable for any damages, expenses or losses incurred by you or third parties arising from the use of any ROHM's Products for Specific Applications.

(Note1) Medical Equipment Classification of the Specific Applications

Ť	JÁPAN	USA	EU	CHINA
	CLASSⅢ	CLASSIII	CLASS II b	СГУССШ
	CLASSIV	CLASSIII	CLASSIII	CLASSII

- 2. ROHM designs and manufactures its Products subject to strict quality control system. However, semiconductor products can fail or malfunction at a certain rate. Please be sure to implement, at your own responsibilities, adequate safety measures including but not limited to fail-safe design against the physical injury, damage to any property, which a failure or malfunction of our Products may cause. The following are examples of safety measures:
  - [a] Installation of protection circuits or other protective devices to improve system safety
  - [b] Installation of redundant circuits to reduce the impact of single or multiple circuit failure
- 3. Our Products are not designed under any special or extraordinary environments or conditions, as exemplified below. Accordingly, ROHM shall not be in any way responsible or liable for any damages, expenses or losses arising from the use of any ROHM's Products under any special or extraordinary environments or conditions. If you intend to use our Products under any special or extraordinary environments or conditions (as exemplified below), your independent verification and confirmation of product performance, reliability, etc, prior to use, must be necessary:
  - [a] Use of our Products in any types of liquid, including water, oils, chemicals, and organic solvents
  - [b] Use of our Products outdoors or in places where the Products are exposed to direct sunlight or dust
  - [c] Use of our Products in places where the Products are exposed to sea wind or corrosive gases, including Cl<sub>2</sub>, H<sub>2</sub>S, NH<sub>3</sub>, SO<sub>2</sub>, and NO<sub>2</sub>
  - [d] Use of our Products in places where the Products are exposed to static electricity or electromagnetic waves
  - [e] Use of our Products in proximity to heat-producing components, plastic cords, or other flammable items
  - [f] Sealing or coating our Products with resin or other coating materials
  - [g] Use of our Products without cleaning residue of flux (even if you use no-clean type fluxes, cleaning residue of flux is recommended); or Washing our Products by using water or water-soluble cleaning agents for cleaning residue after soldering
  - [h] Use of the Products in places subject to dew condensation
- 4. The Products are not subject to radiation-proof design.
- 5. Please verify and confirm characteristics of the final or mounted products in using the Products.
- 6. In particular, if a transient load (a large amount of load applied in a short period of time, such as pulse. is applied, confirmation of performance characteristics after on-board mounting is strongly recommended. Avoid applying power exceeding normal rated power; exceeding the power rating under steady-state loading condition may negatively affect product performance and reliability.
- 7. De-rate Power Dissipation depending on ambient temperature. When used in sealed area, confirm that it is the use in the range that does not exceed the maximum junction temperature.
- 8. Confirm that operation temperature is within the specified range described in the product specification.
- ROHM shall not be in any way responsible or liable for failure induced under deviant condition from what is defined in this document.

### Precaution for Mounting / Circuit board design

- 1. When a highly active halogenous (chlorine, bromine, etc.) flux is used, the residue of flux may negatively affect product performance and reliability.
- 2. In principle, the reflow soldering method must be used on a surface-mount products, the flow soldering method must be used on a through hole mount products. If the flow soldering method is preferred on a surface-mount products, please consult with the ROHM representative in advance.

For details, please refer to ROHM Mounting specification

### **Precautions Regarding Application Examples and External Circuits**

- 1. If change is made to the constant of an external circuit, please allow a sufficient margin considering variations of the characteristics of the Products and external components, including transient characteristics, as well as static characteristics.
- 2. You agree that application notes, reference designs, and associated data and information contained in this document are presented only as guidance for Products use. Therefore, in case you use such information, you are solely responsible for it and you must exercise your own independent verification and judgment in the use of such information contained in this document. ROHM shall not be in any way responsible or liable for any damages, expenses or losses incurred by you or third parties arising from the use of such information.

#### **Precaution for Electrostatic**

This Product is electrostatic sensitive product, which may be damaged due to electrostatic discharge. Please take proper caution in your manufacturing process and storage so that voltage exceeding the Products maximum rating will not be applied to Products. Please take special care under dry condition (e.g. Grounding of human body / equipment / solder iron, isolation from charged objects, setting of lonizer, friction prevention and temperature / humidity control).

### **Precaution for Storage / Transportation**

- 1. Product performance and soldered connections may deteriorate if the Products are stored in the places where:
  - [a] the Products are exposed to sea winds or corrosive gases, including Cl2, H2S, NH3, SO2, and NO2
  - [b] the temperature or humidity exceeds those recommended by ROHM
  - [c] the Products are exposed to direct sunshine or condensation
  - [d] the Products are exposed to high Electrostatic
- Even under ROHM recommended storage condition, solderability of products out of recommended storage time period
  may be degraded. It is strongly recommended to confirm solderability before using Products of which storage time is
  exceeding the recommended storage time period.
- 3. Store / transport cartons in the correct direction, which is indicated on a carton with a symbol. Otherwise bent leads may occur due to excessive stress applied when dropping of a carton.
- 4. Use Products within the specified time after opening a humidity barrier bag. Baking is required before using Products of which storage time is exceeding the recommended storage time period.

### **Precaution for Product Label**

A two-dimensional barcode printed on ROHM Products label is for ROHM's internal use only.

### **Precaution for Disposition**

When disposing Products please dispose them properly using an authorized industry waste company.

### **Precaution for Foreign Exchange and Foreign Trade act**

Since concerned goods might be fallen under listed items of export control prescribed by Foreign exchange and Foreign trade act, please consult with ROHM in case of export.

### **Precaution Regarding Intellectual Property Rights**

- 1. All information and data including but not limited to application example contained in this document is for reference only. ROHM does not warrant that foregoing information or data will not infringe any intellectual property rights or any other rights of any third party regarding such information or data.
- 2. ROHM shall not have any obligations where the claims, actions or demands arising from the combination of the Products with other articles such as components, circuits, systems or external equipment (including software).
- 3. No license, expressly or implied, is granted hereby under any intellectual property rights or other rights of ROHM or any third parties with respect to the Products or the information contained in this document. Provided, however, that ROHM will not assert its intellectual property rights or other rights against you or your customers to the extent necessary to manufacture or sell products containing the Products, subject to the terms and conditions herein.

#### **Other Precaution**

- 1. This document may not be reprinted or reproduced, in whole or in part, without prior written consent of ROHM.
- 2. The Products may not be disassembled, converted, modified, reproduced or otherwise changed without prior written consent of ROHM.
- In no event shall you use in any way whatsoever the Products and the related technical information contained in the Products or this document for any military purposes, including but not limited to, the development of mass-destruction weapons.
- 4. The proper names of companies or products described in this document are trademarks or registered trademarks of ROHM, its affiliated companies or third parties.

Notice-PAA-E Rev.003

### **General Precaution**

- 1. Before you use our Products, you are requested to care fully read this document and fully understand its contents. ROHM shall not be in any way responsible or liable for failure, malfunction or accident arising from the use of a ny ROHM's Products against warning, caution or note contained in this document.
- 2. All information contained in this docume nt is current as of the issuing date and subj ect to change without any prior notice. Before purchasing or using ROHM's Products, please confirm the latest information with a ROHM sale s representative.
- 3. The information contained in this doc ument is provided on an "as is" basis and ROHM does not warrant that all information contained in this document is accurate an d/or error-free. ROHM shall not be in an y way responsible or liable for any damages, expenses or losses incurred by you or third parties resulting from inaccuracy or errors of or concerning such information.

Rev.001



# MCR50JZHFL - Web Page

**Distribution Inventory** 

Part Number	MCR50JZHFL
Package	
Unit Quantity	4000
Minimum Package Quantity	4000
Packing Type	Taping
Constitution Materials List	inquiry
RoHS	Yes

# **X-ON Electronics**

Largest Supplier of Electrical and Electronic Components

Click to view similar products for Current Sense Resistors - SMD category:

Click to view products by ROHM manufacturer:

Other Similar products are found below:

5112 65709-330JE PF2512FKF7W0R007L PR2512FKF7W0R003L PR2512FKF7W0R005L RCWL0603R500JNEA ERJ-3BQF1R1V ERJ-L14UJ42MU 2-2176088-5 PF2512FKF7W0R006L PF2512FKF7W0R033L 2-2176089-4 CD2015FC-0.10-1% PR2512FKF7W0R004L CGSSL1R01J CGSSL1R047J RC1005F124CS RCWE2512R110FKEA RCWL0805R330JNEA RL73H3AR47FTE RL73K3AR56JTDF RL7520WT-R001-F RL7520WT-R009-G RL7520WT-R020-F RLP73N1ER43JTD TL3AR01FTDG TLR3A20DR0005FTDG LRC-LR2512LF-01-R820J ERJ-3BQF4R3V ERJ-L14UF68MU TLR3A20DR001FTDG TLR3A30ER0005FTDG WR06X104JGLJ RLP73K1ER82JTD TL2BR01F TLR3A20DR01FTDG WSR3R0600FEA32 ERJ-14BQF1R6U ERJ-14BQJR30U SP1220RJT SP1R12J ERJ-14BQF6R2U RL7520WT-R039-G PF1206FRF7W0R02L RL7520WT-R002-F RL7520WT-R047-F RLP73N2BR068FTDF RL7520WT-R005-F RCWE2512R220FKEA RCWE120625L0FMEA