Photointerrupter, Small type

RPI-221 Datasheet

Applications

- Optical control equipment
- HV

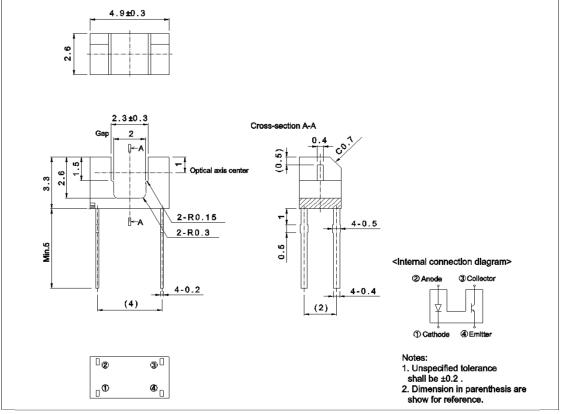
Cameras

Features

- 1) Ultra-small.
- 2) Minimal influence from stray light.
- 3) Low collector-emitter saturation voltage.







● Absolute maximum ratings (T_a = 25°C)

	Parameter	Symbol	Value	Unit
Input (LED)	Forward current	I _F	50	mA
	Reverse voltage	V _R	5	V
	Power dissipation	P _D	80	mW
Output (photo- transistor)	Collector-emitter voltage	V _{CEO}	30	V
	Emitter-collector voltage	V _{ECO}	4.5	V
	Collector current	I _C	30	mA
	Collector power dissipation	P _C	80	mW
Operating temperature		T _{opr}	-25 to +85	°C
Storage temperature		T _{stg}	-30 to +85	°C

●Electrical and optical characteristics (T_a = 25°C)

Parameter		Cymphal	Conditions	Values			l lmit
Para	ameter	Symbol	Conditions	Min.	Тур.	Max.	Unit
Input characteristics	Forward voltage	V _F	I _F =50mA	-	1.3	1.6	V
	Reverse current	I _R	V _R =5V	-	-	10	μА
Output characteristics	Dark current	I _{CEO}	V _{CE} =10V	-	-	0.5	μА
	Peak sensitivity wavelength	λ_{p}	-	-	800	-	nm
Transfer characteristics	Collector current	I _C	$V_{CE} = 5V$, $I_F = 20mA$	0.2	1	ı	mA
	Collector-emitter saturation voltage	V _{CE(sat)}	I _F =20mA, I _C =0.1mA	-	-	0.4	V
	Response time	tr∙tf	V_{CC} =5V, I _F =20mA, R _L =100 Ω	1	10	-	μS
Infrared light emitter diode	Cut-off frequency	f _C	I _F =50mA * Non-coherent Infrared light emitting diode used.	-	1	-	MHz
	Peak light emitting wavelength	λ_{p}		-	950	-	nm
Photo transistor	Response time	tr∙tf	V _{CC} =5V, I _C =1mA, R _L =100Ω *This product is not designed to be protected against electromagnetic wave.	-	10	-	μS
	Maximum sensitivity wavelength	λ_{p}	-	-	800	-	nm

Classified table of rank

Item	Collector current : Ic I	Collector current : lc II	Unit	
А	0.8 to 4.0	0.20 to 1.0	mA	
В	0.2 to	-	mA	

 \odot Condition Ic I: Vce=5V, I_F=20mA / Ic II: Vce=5V, I_F=5mA

•Electrical and optical characteristics curves

Fig.1 Relative Output Current vs.Distance (I)

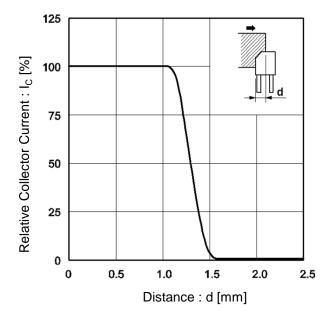


Fig.2 Relative Output Current vs.Distance (II)

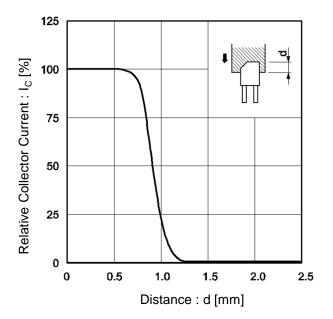


Fig.3 Forward Current Falloff

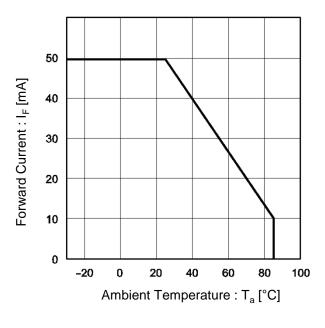
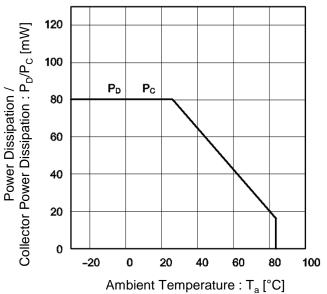


Fig.4 Power Dissipation / Collector Power Dissipation vs. Ambient Temperature



•Electrical and optical characteristics curves

Fig.5 Forward Current vs. Forward Voltage

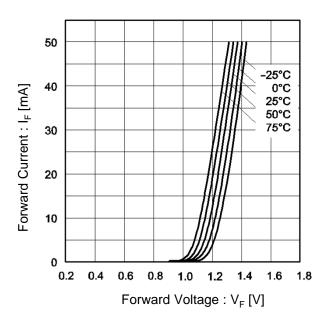


Fig.6 Collector Current vs. Forward Current

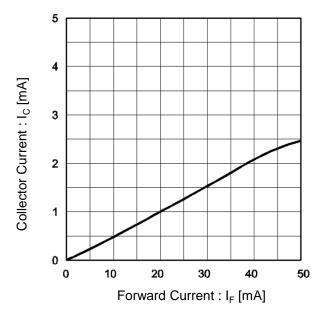


Fig.7 Relative Output vs. Ambient Temperature

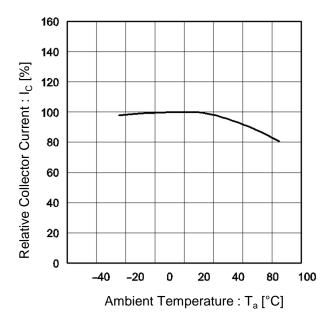
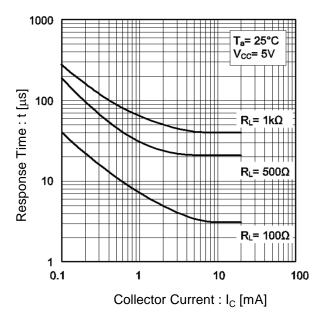


Fig.8 Response Time vs. Collector Current



•Electrical and optical characteristics curves

Fig.9 Dark Current vs. Ambient Temperature

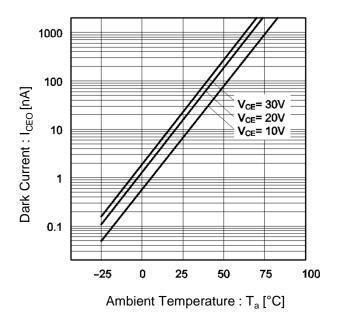


Fig.10 Output Characteristics

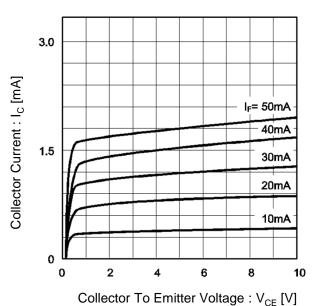
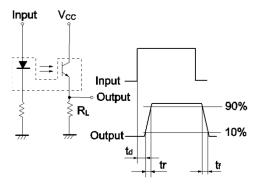


Fig.11 Response Time Measurement Circuit



t_d: Delay time

 t_r : Rise time (time for output current to rise from 10% to 90% of peak current) t_f : Fall time (time for output current to fall from 90% to 10% of peak current)

Notes

- 1) The information contained herein is subject to change without notice.
- Before you use our Products, please contact our sales representative and verify the latest specifications.
- 3) Although ROHM is continuously working to improve product reliability and quality, semiconductors can break down and malfunction due to various factors. Therefore, in order to prevent personal injury or fire arising from failure, please take safety measures such as complying with the derating characteristics, implementing redundant and fire prevention designs, and utilizing backups and fail-safe procedures. ROHM shall have no responsibility for any damages arising out of the use of our Poducts beyond the rating specified by ROHM.
- 4) Examples of application circuits, circuit constants and any other information contained herein are provided only to illustrate the standard usage and operations of the Products. The peripheral conditions must be taken into account when designing circuits for mass production.
- 5) The technical information specified herein is intended only to show the typical functions of and examples of application circuits for the Products. ROHM does not grant you, explicitly or implicitly, any license to use or exercise intellectual property or other rights held by ROHM or any other parties. ROHM shall have no responsibility whatsoever for any dispute arising out of the use of such technical information.
- 6) The Products are intended for use in general electronic equipment (i.e. AV/OA devices, communication, consumer systems, gaming/entertainment sets) as well as the applications indicated in this document.
- 7) The Products specified in this document are not designed to be radiation tolerant.
- 8) For use of our Products in applications requiring a high degree of reliability (as exemplified below), please contact and consult with a ROHM representative : transportation equipment (i.e. cars, ships, trains), primary communication equipment, traffic lights, fire/crime prevention, safety equipment, medical systems, servers, solar cells, and power transmission systems.
- Do not use our Products in applications requiring extremely high reliability, such as aerospace equipment, nuclear power control systems, and submarine repeaters.
- 10) ROHM shall have no responsibility for any damages or injury arising from non-compliance with the recommended usage conditions and specifications contained herein.
- 11) ROHM has used reasonable care to ensure the accuracy of the information contained in this document. However, ROHM does not warrants that such information is error-free, and ROHM shall have no responsibility for any damages arising from any inaccuracy or misprint of such information.
- 12) Please use the Products in accordance with any applicable environmental laws and regulations, such as the RoHS Directive. For more details, including RoHS compatibility, please contact a ROHM sales office. ROHM shall have no responsibility for any damages or losses resulting non-compliance with any applicable laws or regulations.
- 13) When providing our Products and technologies contained in this document to other countries, you must abide by the procedures and provisions stipulated in all applicable export laws and regulations, including without limitation the US Export Administration Regulations and the Foreign Exchange and Foreign Trade Act.
- 14) This document, in part or in whole, may not be reprinted or reproduced without prior consent of ROHM.



Thank you for your accessing to ROHM product informations. More detail product informations and catalogs are available, please contact us.

ROHM Customer Support System

http://www.rohm.com/contact/

X-ON Electronics

Largest Supplier of Electrical and Electronic Components

Click to view similar products for Optical Switches, Transmissive, Phototransistor Output category:

Click to view products by ROHM manufacturer:

Other Similar products are found below:

LTH-301-07 LTH-301-23 E3C-X2C E3S-LS20B4S1 E3SX2CE4 RPI-0125B RPI-2501 RPI-576A KRA021 LTH-306-04M LTH-309-08 HOA0865-100 HOA1961-055 E3F-3C4 LTH-306-01 EESX677C1JR01M SIT506F-A HOA1883-501 PT928-6B-F RPI-243 EE-SX675P-WR 1M OPB806 EE-SX1128 OPB857Z EE-SV3-B EE-SJ3-D RPI-0226 EE-SX672R EE-SX670P-WR 1M LTH-301-32 EESX674PWR1M EE-SX952-W 1M RPI-0352E RPI-352C40N DY-ITR002 DY-ITR1100 DY-ITR9909-W2 HOA0825-001 HOA0825-003 HOA0860-N51 HOA0861-N55 HOA0861-P55 HOA0861-T55 HOA0866-P55 HOA0866-T55 HOA0867-P55 HOA0867-T55 HOA0870-T51 HOA0871-L55 HOA0872-N55